Lean Managed Industrial Switches





Features

- Managed switch features with simple setup
- MAC Security Encryption available
- Network Topology Dashboard
- VLAN and Rapid Spanning Tree Protocol
- QoS (port prioritization)
- Modbus monitoring for control system
- Port mirroring for advanced system troubleshooting
- IGMP for Ethernet/IP network optimization.
- 10/100/1000 Mbps auto-detect speeds
- Redundant DC power inputs
- 9VDC to 60VDC input power available
- SFP combo GbE models
- Power over Ethernet model
- IP30 metal cases
- 35mm DIN rail mounting
- 2-year warranty









	WAGO Industrial Lean Managed Switches																						
Part Number	Price										M	odel F	eature	es									
		RJ45 Gigabit Ports	PoE+ RJ45 Gigabit Ports	SFP Combo Gigabit Ports	MAC Security	Network Topology Dashboard	Alarm Contact	Ethernet Ring Protection Switching	Energy Efficient Ethernet	Command Line Interface (CLI)	IGMP (configurable via CLI only)	QoS	Modbus TCP and SNMP	VLAN Tree Protocol	Rapid Spanning Tree Protocol	Link Layer Discovery Protocol	Port Authentication	Port mirroring	Metal Housing	Operating Temperature Range	IP30 Rating	35mm DIN Rail Mount	2 Year Warranty
<u>852-1322</u>	\$837.00	8			y								,	,	,	,	√	,	,	+70°C	,	,	√
<u>852-1328</u>	\$861.00	6		2*	•								>	√	√	√	•	>	√	-20 to	√	✓	
<u>852-1812</u>	\$713.00	8																					
<u>852-1813</u>	\$799.00	8		2*		√		√	\	,	√	√	√	\		√	\	,	V	2°09+	√	√	
<u>852-1813/000-001</u>	\$1,189.00		8	2*		V	V	V	V	V	•	V	V	V	√	•	•	√	•	-40 to	•	•	
<u>852-1816</u>	\$1,075.00	16																					

^{*} Optional SFP modules sold separately.

Lean Managed Industrial Switches with MAC Security Encryption





852-1328

852-1322









RoHS Compliant

WAGO Industrial Lean Managed Ethernet Switches								
Part Number	Price	RJ45 Gigabit Ethernet Ports	SFP Combo Gigabit Ports	MAC Security Encryption				
<u>852-1322</u>	\$837.00	8	_	2 ports (RJ45)				
852-1328	\$861.00	6	2*	2 ports (SFP)				

Optional SFP modules sold separately.

Communications Specifications					
Operating Mode	Store and forward, non-blocking				
MAC Addresses	16000 addresses				
Jumbo Frame Size	10kB				
Communications Standards	IEEE 802.3, 802.3u, 802.3ab, 802.3z, 802.3x 802.1p, 802.1x, 802.1Q, 802.1AE				

General S	pecifications
Operating Temperature Range	-20 to +70°C [-4 to 158°F]
Storage Temperature Range	-40 to +80°C [-40 to +176°F]
Humidity (Non-Condensing)	5 to 95% RH
Environmental Air	No corrosive gases permitted. For use in Pollution Degree 2 environment
Vibration and Shock	IEC60068-2-6 and -2-27
EMC Emission of Interference	FCC Part 15, Subpart B, Class A, Class B EN 55032 Class A and Class B EN 61000-6-4, EN 61000-6-3, EN 55011
EMC Immunity to Interference	EN 55024, EN 61000-6-2, EN 61000-6-1
RoHS	RoHS (Pb-free) compliant
Packaging	Metal case
Protection	IP30
Agency Approvals	CE, cULus

Features

- Supports MAC Security Encryption on 2 ports
- Secure configuration and diagnostics via HTTPS or SNMPv3
- 9-48 VDC redundant DC power supply
- Wide operating temperature range

MAC Security Encryption

MAC Security Encryption uses GCM-AES to implement point-topoint security for Ethernet links between switches. It can secure a network from a host of security threats, including intrusion, man-in-the-middle, masquerading, passive wiretapping, and playback attacks. And because MAC Security Encryption is hardware-based, there is no noticeable added latency.

Power Details					
Power Input	Redundant inputs, removable terminal block				
Input Voltage	9–48 VDC (Class 2 Power Supply)				
Maximum Current	640 mA				
System Power Consumption	5.8 W				
Power Supply Wiring	12AWG max				

RJ45 Ports				
Auto-Crossover	Yes, allows straight-through or crossover cables			
Auto-Sensing Operation	Yes, full and half duplex			
Auto-Negotiating Speed	Yes			
Cable Requirements	10BaseT: 2-pair UTP/STP Cat. 3, 4, 5 cable 100BaseTX: 2-pair UTP/STP Cat. 5 cable 1000BaseTX: UTP/STP Cat.5e/6a cable			
Max. Cable Distance 100m [328ft]				

852-1328 SFP Ports

SFP (pluggable) ports accept 1000Mbps or 100Mbps Mini-GBIC (SFP) transceivers. See our selection of SFP modules for fiber and Gigabit copper options.

Front Panel LEDs						
LED	Color	Description				
PWR	Green	Primary power supply status				
RPS	Green	Redundant power supply status				
ALM	Red	No power at primary or secondary power supply				
LINK/ACT	CT Green Port link established, data traffic activity					
100M/1G	Amber	Port operating speed				

Dimensions								
Part Number	Weight	Width	Depth	Height	Drowing			
rait Nullibei	kg [lb]		Drawing					
<u>852-1322</u>	0.628 [1.38]	AE [4 70]	00 [2 60]	110 [4 22]	PDF			
<u>852-1328</u>	0.639 [1.41]	45 [1.78]	92 [3.62]	110 [4.33]	PDF			

Lean Managed Industrial Switches











RoHS Compliant

WAGO Industrial Lean Managed Ethernet Switches								
Part Number	Price	RJ45 Gigabit Ethernet Ports	SFP Combo Gigabit Ports					
<u>852-1812</u>	\$713.00	0	-					
<u>852-1813</u>	\$799.00	8	2*					
852-1816	\$1 075 00	16	_					

^{*} Optional SFP modules sold separately.

Communications Specifications					
Operating Mode	Store and forward, non-blocking				
MAC Addresses	8000 addresses				
Jumbo Frame Size	10kB				
Communications Standards	IEEE 802.3, 802.3u, 802.3ab, 802.3z, 802.3x, 803.2az, 802.1d, 802.1w, 802.1p, 802.1x, 802.1Q, 802.1ab, ITU-T G8032v1/v2				

General Specifications					
Operating Temperature Range	-40 to +60°C [-40 to 140°F]				
Storage Temperature Range	-40 to +85°C [-40 to +185°F]				
Humidity (Non-Condensing)	5 to 95% RH				
Environmental Air	No corrosive gases permitted. For use in Pollution Degree 2 environment				
Vibration and Shock	IEC60068-2-6 and -2-27				
EMC Emission of Interference	FCC Part 15, Subpart B Class A, EN 55011 Class A, EN 55032 Class A, EN 61000-6-4				
EMC Immunity to Interference	EN 55024, IEC 61000-4-2, IEC 61000-4-3, IEC 61000-4-4, IEC 61000-4-5, IEC 61000-4-6, IEC 61000-4-8, EN 61000-6-2				
RoHS	RoHS (Pb-free) compliant				
Packaging	Metal case				
Protection	IP30				
Agency Approvals	CE, cULus				

Features

- Link Layer Discovery Protocol
- Port Authentication
- Ethernet Ring Protection Switching
- Energy Efficient Ethernet
- Command Line Interface
- Secure configuration and diagnostics via HTTPS or SNMPv3
- Alarm signal contact
- 24-48 VDC and 12-60 VDC models

Power Details						
Part Number	<u>852-1812</u>	<u>852-1813</u>	<u>852-1816</u>			
Power Input	Redundant inputs, removable terminal block					
Input Voltage	24–48 VDC 12–60 VDC					
Maximum Current	350 mA	400 mA	1500 mA			
System Power Consumption	10W	11W	12W			
Power Supply Wiring	12 AWG max					
Relay Contact	24VDC,	24VDC, 1A resistive, open on fault				

RJ45 Ports			
Auto-Crossover	Yes, allows straight-through or crossover cables		
Auto-Sensing Operation	Yes, full and half duplex		
Auto-Negotiating Speed Yes			
Cable Requirements	10BaseT: 2-pair UTP/STP Cat. 3, 4, 5 cable 100BaseTX: 2-pair UTP/STP Cat. 5 cable 1000BaseTX: UTP/STP Cat.5e/6a cable		
Max. Cable Distance	100m [328ft]		

852-1813 SFP Ports

SFP (pluggable) ports accept 1000Mbps or 100Mbps Mini-GBIC (SFP) transceivers. See our selection of SFP modules for fiber and Gigabit copper options.

Front Panel LEDs				
LED	Color	Description		
PWR	Green	Primary power supply status		
RPS	Green	Redundant power supply status		
ALM	Red	Failure of a port connection, miscellaneous alarm		
SFP	Green	SFP link established, data traffic activity (852-1813 only)		
LINK/ACT	Green	Port link established, data traffic activity		
1000	Amber	Port operating speed		

Dimensions						
Part Number	Weight	Width	Depth	Height	Drawing	
rai i Nullibei	kg [lb]	mm [inches]				
<u>852-1812</u>	0.550 [1.21]		400 [2 04]	116 [4 57]	<u>PDF</u>	
<u>852-1813</u>	0.570 [1.26]	50 [1.97]	100 [3.94]	116 [4.57]	PDF	
<u>852-1816</u>	0.840 [1.85]		120 [4.72]	160 [6.30]	<u>PDF</u>	

Lean Managed Industrial Switches with PoE+ Power over Ethernet



852-1813/000-001









RoHS Compliant

WAGO Industrial Lean Managed Ethernet Switches					
Part Number Price PoE + RJ45 Gigabit SFP Combo Ethernet Ports Gigabit Ports					
852-1813/000-001	\$1,189.00	8	2*		

Optional SFP modules sold separately.

Power over Ethernet				
Power per Port 30W				
Max PoE Power Budget	≥24 to <48 VDC: 120W ≥48 to 57 VDC: 240W			

Communications Specifications				
Operating Mode	Store and forward, non-blocking			
MAC Addresses	8000 addresses			
Jumbo Frame Size	10kB			
Communications Standards	IEEE 802.3, 802.3u, 802.3ab, 802.3x, 803.2az, 802.3af, 802.3at, 802.1d, 802.1w, 802.1p, 802.1x, 802.1Q, 802.1ab, ITU-T G8032v1/v2			

General Specifications				
Operating Temperature Range	-40 to +60°C [-40 to 140°F]			
Storage Temperature Range	-40 to +85°C [-40 to +185°F]			
Humidity (Non-Condensing)	5 to 95% RH			
Environmental Air	No corrosive gases permitted. For use in Pollution Degree 2 environment			
Vibration and Shock	IEC60068-2-6 and -2-27			
EMC Emission of Interference	FCC Part 15, Subpart B Class A, EN 55011 Class A, EN 55032 Class A, EN 61000-6-4			
EMC Immunity to Interference	EN 55024, IEC 61000-4-2, IEC 61000-4-3, IEC 61000-4-4, IEC 61000-4-5, IEC 61000-4-6, IEC 61000-4-8, EN 61000-6-2			
RoHS	RoHS (Pb-free) compliant			
Packaging	Metal case			
Protection	IP30			
Agency Approvals CE, cULus				

Features

- 30W Power over Ethernet on all RJ45 ports
- Link Layer Discovery Protocol
- Port Authentication
- Ethernet Ring Protection Switching
- Energy Efficient Ethernet
- Command Line Interface
- Secure configuration and diagnostics via HTTPS or SNMPv3
- Configurable alarm signal contact
- 24–57 VDC redundant DC power supply

Power Details				
Power Input	Redundant inputs, removable terminal block			
Input Voltage	24–57 VDC			
Maximum Current	6000 mA			
System Power Consumption	13W excluding PoE power			
Power Supply Wiring	12 AWG max			
Relay Contact	24VDC, 1A resistive, open on fault			

RJ45 Ports			
Auto-Crossover	Yes, allows straight-through or crossover cables		
Auto-Sensing Operation	Yes, full and half duplex		
Auto-Negotiating Speed Yes			
Cable Requirements	10BaseT: 2-pair UTP/STP Cat. 3, 4, 5 cable 100BaseTX: 2-pair UTP/STP Cat. 5 cable 1000BaseTX: UTP/STP Cat.5e/6a cable		
Max. Cable Distance	100m [328ft]		

SFP Ports

SFP (pluggable) ports accept 1000Mbps or 100Mbps Mini-GBIC (SFP) transceivers. See our selection of <u>SFP modules</u> for fiber and Gigabit copper options.

Front Panel LEDs				
LED	Color Description			
PWR	Green	Primary power supply status		
RPS	Green	Redundant power supply status		
ALM	Red	Failure of a port connection, miscellaneous alarm		
SFP	Green	SFP link established, data traffic activity		
PoE	Green	PoE port power status		
LINK/ACT	Green	Port link established, data traffic activity		
1000	Amber	Port operating speed		

Dimensions						
Part Number	Weight	Width	Depth	Height	Drowing	
Part Number	kg [lb]	mm [inches]			Drawing	
852-1813/000-001	0.560 [1.23]	50 [1.97]	120 [4.72]	160 [6.30]	PDF	

Stride Industrial Ethernet Fiber Transceivers Fast Ethernet

Description:

STRIDÉ 100Mb Small Form Factor Pluggable (SFP) transceiver modules (Transmit/Receive). Hot Swappable. 1310nm wavelength. Data transmission up to 4km multimode fiber (SFP-4K-FMF) or 30km singlemode fiber (SFP-30K-FSF). LC duplex receptacle, SFP Multi-Source Agreement compliant.



NOTE: Port speed settings for the Stride switch must be manually set to 100 Mbps.

Part Number	Mode	Light Source	Max Trans. Distance	Price
SFP-4K-FMF	Multi-mode		4km	\$54.00
SFP-30K-FSF	Single- mode	1310 nm, FP	30 km	\$48.50

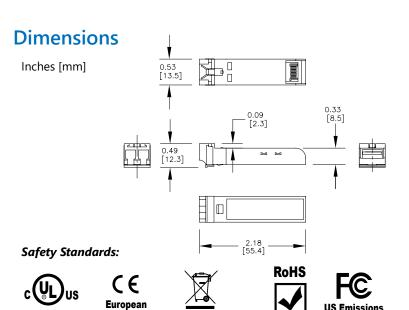
Note: Use only Gigabit speed SFPs with SE2-SW10UG-2P-T

Transmitter Optical characteristics				
Parameter (unit)		Minimum	Typical	Maximum
Output optical	SFP-4K-FMF	-9		0
power (dBM)	SFP-30K-FSF	-15		-8
Extinction	SFP-4K-FMF	8.2		
Ratio (dB)	SFP-30K-FSF			
Center	SFP-4K-FMF	1261	1310	1360
Wavelength (nm)	SFP-30K-FSF			
Spectral width -	SFP-4K-FMF			7
RMS (nm)	SFP-30K-FSF			4
Rise / Fall Time -	SFP-4K-FMF			2
10% - 90% (ns)	SFP-30K-FSF			2

Stride)

General Specifications			
Connector Type		Type LC connector with bail latch	
Operating Tem range	perature	-40 to +85 °C [-40 to +185 °F]	
Storage tempe	rature range	-40 to +85 °C [-40 to +185 °F]	
Humidity (non-	-condensing)	5 to 95% RH	
Link Speed		Gigabit Ethernet	
Laser Type		FP laser diode (Class 1 laser safety standard IEC 60825 compliant)	
Media	SFP-4K-FMF	Multi-mode Fiber	
SFP-30K-FSF		Single-mode Fiber	
Fiber SFP-4K-FMF SFP-30K-FSF		62.5 / 125 μm	
		9 / 125 μm	
Code SFP-4K-FMF SFP-30K-FSF		FX5	
		100LX	
Distance	SFP-4K-FMF	4km	
Distance	SFP-30K-FSF	30 km	
	SFP-4K-FMF	125Mbps IEEE802.3u 100BASE-FX compliant 125Mbps FDDI ISO/IEC 9314-1 compliant	
Compliances SFP-30K-FSF		125Mbps IEEE802.3ah 100BASE-LX10 compliant 155Mbps ITU-T G957 STM S-1.1/L-1.1 compliant 155Mbps SONET OC-3 IR-1/LR-1 compliant	
Inputs / Output	ts	AC-coupled differential inputs and outputs	

Receiver Optical characteristics				
Parameter (unit)		Minimum	Maximum	
Consisting (dBm)	SFP-4K-FMF		-30	
Sensitivity (dBm)	SFP-30K-FSF		-34	
Operating	SFP-4K-FMF	1260	1620	
Wavelength (nm)	SFP-30K-FSF	1200	1020	
Loss of Signal -	SFP-4K-FMF		-30	
Deasserted (dBm)	SFP-30K-FSF		-35	
Loss of Signal -	SFP-4K-FMF	45		
Asserted (dBm)	SFP-30K-FSF			
Loss of Signal -	SFP-4K-FMF	٥٠		
Hysteresis (dB)	SFP-30K-FSF	0.5		



RoHS Compliant

WEEE Compliant

Electrical Safety

Directives

Stride Industrial Ethernet Fiber Transceivers
Gigabit Ethernet

Description:

STRIDE Gigabit (1.25GB) Small Form Factor Pluggable (SFP) transceiver module (Transmit/Receive). Hot Swappable. Short or long wavelength of 850nm or 1310nm, dependant on model. Supports data transmission up to 550 meters, 2km, 10 km, or 30 km on a single-mode or multi-mode fiber, dependant on model. LC duplex receptacle, SFP Multi-Source Agreement compliant.

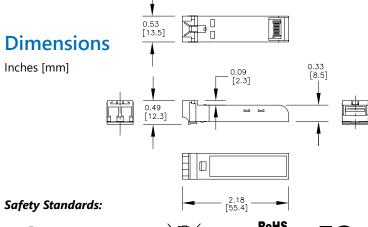
Part Number	Mode	Light Source	Max Trans. Distance	Price
SFP-500-GMF	Multi-mode	850 nm, VCSEL	550m	\$43.00
SFP-2K-GMF	Multi-mode	1310 nm, FP	2km	\$72.00
SFP-10K-GSF	Single-	131011111, FP	10 km	\$43.00
SFP-30K-GSF	mode	1310 nm, DFB	30 km	\$99.00

Note: Use only Gigabit speed SFPs with SE2-SW10UG-2P-T

Transmitter Optical characteristics					
Parameter (unit)		Minimum	Typical	Maximum	
	SFP-500-GMF	-9.5		-4	
Output optical	SFP-2K-GMF	-9		-1	
power (dBM)	SFP-10K-GSF	-9.5		-3	
. ,	SFP-30K-GSF	-2	1	3	
	SFP-500-GMF				
Extinction Ratio	SFP-2K-GMF	9			
(dB)	SFP-10K-GSF	9			
(- /	SFP-30K-GSF]			
	SFP-500-GMF	830	850	860	
Center Wavelength	SFP-2K-GMF	1270		1355	
(nm)	SFP-10K-GSF	1285	1310	1343	
	SFP-30K-GSF	1270		1355	
	SFP-500-GMF			0.85	
Spectral width -	SFP-2K-GMF			4	
RMS (nm)	SFP-10K-GSF			2.8	
	SFP-30K-GSF			1	
	SFP-500-GMF				
Rise / Fall Time -	SFP-2K-GMF			260	
20% - 80% (ps)	SFP-10K-GSF			200	
, , , , , , , , , , , , , , , , , , ,	SFP-30K-GSF				

Receiver Optical characteristics				
Parameter (unit)		Minimum	Maximum	
	SFP-500-GMF		-17	
Concitivity (dPm)	SFP-2K-GMF		-19	
Sensitivity (dBm)	SFP-10K-GSF		-20	
	SFP-30K-GSF		-23	
	SFP-500-GMF	770	860	
Operating	SFP-2K-GMF	1260	1610	
Wavelength (nm)	SFP-10K-GSF	1270	1355	
• , ,	SFP-30K-GSF	1270	1580	
	SFP-500-GMF			
Return Loss (dB)	SFP-2K-GMF	12		
Keluiii Loss (ub)	SFP-10K-GSF	12		
	SFP-30K-GSF			
	SFP-500-GMF		-17.5	
Loss of Signal -	SFP-2K-GMF		-19	
Deasserted (dBm)	SFP-10K-GSF		-20	
. ,	SFP-30K-GSF		-23	
	SFP-500-GMF			
Loss of Signal -	SFP-2K-GMF	-35		
Asserted (dBm)	sserted (dBm) SFP-10K-GSF -55	-33		
. ,	SFP-30K-GSF			
	SFP-500-GMF			
Loss of Signal -	SFP-2K-GMF	0.5		
Hysteresis (dB)	SFP-10K-GSF	0.5		
. , ,	SFP-30K-GSF			

General Specifications			
Connector Typ	е	Type LC connector with bail latch	
Operating Temperature range		-40 to +85 °C [-40 to +185 °F]	
Storage temperature range		-40 to +85 °C [-40 to +185 °F]	
Humidity (non-	-condensing)	5 to 95% RH	
Link Speed		Gigabit Ethernet	
	SFP-500-GMF	VCSEL laser diode (Class 1 laser safety standard IEC 60825 compliant)	
, .	SFP-2K-GMF	FP laser diode	
Laser Type	SFP-10K-GSF	(Class 1 laser safety standard IEC 60825 compliant)	
	SFP-30K-GSF	DFB laser diode (Class 1 laser safety standard IEC 60825 compliant)	
	SFP-500-GMF	<u> </u>	
	SFP-2K-GMF	Multi-mode Fiber	
Media	SFP-10K-GSF	Cinale made Fiber	
	SFP-30K-GSF	Single-mode Fiber	
	SFP-500-GMF	50 / 125 μm and 62.5 / 125 μm	
Fiber	SFP-2K-GMF	30 / 123 μπ απα σ2.3 / 123 μπ	
ribei	SFP-10K-GSF	9 / 125 µm	
	SFP-30K-GSF	·	
	SFP-500-GMF	SX	
Code	SFP-2K-GMF	SX2	
Code	SFP-10K-GSF	LX	
	SFP-30K-GSF	lhx	
	SFP-500-GMF	550m	
Distance	SFP-2K-GMF	2km	
Distance	SFP-10K-GSF	10 km	
	SFP-30K-GSF	40 km	
	SFP-500-GMF	1.0625Gbps Fiber Channel FC-PI 100-M5-SN-I compliant 1.0625Gbps Fiber Channel FC-PI 100-M6-SN-I compliant 1.25Gbps IEEE 802.3z 1000BASE-SX compliant 1.25Gbps IEEE 802.3ah 1000BASE-SX compliant	
Compliances	SFP-2K-GMF	IEEE 802.3 1000BASE-SX+ compliant	
	SFP-10K-GSF	1.0625Gbps Fiber Channel FC-PI 100-SM-LC-L compliant 1.25Gbps IEEE 802.3 1000BASE-LX compliant	
	SFP-30K-GSF	1.25Gbps Gigabit Ethernet compliant	
Inputs / Outpu	ts	AC-coupled differential inputs and outputs	



CUL US Electrical Safety **C E European Directives**

WEEE Compliant

RoHS

FC US Emissions

Stride Industrial Ethernet Copper Transceivers Gigabit Ethernet

Description:

The STRIDE <u>SFP-1GC-T</u> is a hot-pluggable Small Form Factor Pluggable (SFP) transceiver. It has an RJ-45 connector, and can send and receive data at 1.25 Gbps up to 100m distance over 4-pair Cat5e/6a cable. The module is compliant with the SFP Multi-Source Agreement (MSA) and IEEE802.3:2002.



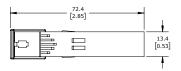
Part Number	Connector Type	Link Speed	Price
SFP-1GC-T	RJ-45	Gigabit Ethernet	\$76.00

RJ45 Ports			
Ethernet Compliance	IEEE 802.3ab (1000Base-T) Gigabit Ethernet		
Auto-Crossover	Yes, allows use of straight-through or crossover cables		
Auto-Sensing Operation	Yes, full and half duplex		
Port Speed	1000Base-T only		
Cable Requirements	4-pair UTP/STP Cat.5e/6a cable EIA/TIA-568 100-ohm		
Max. Cable Distance	100m [328ft]		

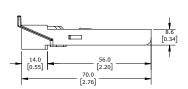
General Specifications		
Operating Temperature Range	-40 to +85 °C [-40 to +185 °F]	
Storage Temperature Range	-40 to +85 °C [-40 to +185 °F]	
Humidity (non-condensing)	5 to 95% RH	
Link Speed	Gigabit Ethernet	
Compliances	SFP Multi-Source Agreement (MSA)	

Dimensions

Inches [mm]







Safety Standards:







