# S SCHMERSAL 30mm IP65 Emergency Stop Pushbuttons





EDRR40.VHRT

EDRZ40.VHRT

30mm IP65 Emergency Stop Pushbuttons*				
Part Number	EDRR40.VHRT	EDRZ40.VHRT		
Price	\$42.00 \$45.00			
Front ring color	Gold Gold			
Drawing Link	PDF	<u>PDF</u>		
Description	Schmersal emergency stop pushbutton, IP65, 30mm, twist-to-release, operator only, plastic base, metal bezel, Operator: red, mushroom, 40mm, round, metal. Requires contact blocks and EFR spring element.	Schmersal emergency stop pushbutton, IP65, 30mm, push-lock pull-reset, operator only, plastic base, metal bezel, Operator: red, mushroom, 40mm, round, metal. Requires contact blocks.		
Mounting diameter	30.5 mm [1.20 in]			
Actuating stroke	4 to 5 mm			
Dome material	Anodized aluminum			
Front ring material	Anodized aluminum			
Front panel thickness	1 to 6 mm			
Weight	91g [3.20 oz]			
Mounting screws tightening torque	0.6 N·m [0.44 lb·ft]			
Ambient temperature	-25 to +75°C [-13 to +167°F]			
Shock resistance	> 20g / 10 to 200Hz			
Ingress protection rating	IP65			
Mechanical life	100,000 operations			
Standards **	IEC 60947-5-1; IEC 60947-1; UL File E57648			

<sup>\*</sup>Operator only. Purchase contact blocks separately.

<sup>\*\*</sup> To obtain the most current agency approval information, see the Agency Approval Checklist section on the specific part number's web page.

Spring Element			
Part Number	Price	Description	
<u>EFR</u>	\$24.00	Schmersal spring element, for use with Schmersal EDRR40 series emergency stop pushbuttons.	



**EFR** 





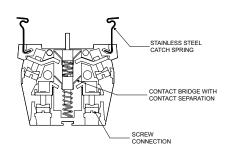
www.automationdirect.com

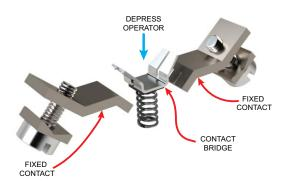


### **SCHMERSAL** Contact Blocks and Light **Terminal Blocks Overview**

#### **Features**

- A self-cleaning contact bridge system, known as Elan four-way system, which is particularly suitable for low voltage applications and has a lower switching capacity of 5VDC/3.2 mA (max. 400VAC/8A). It is designed in the form of a bent twin contact bridge, with parallel and also diagonal operation.
- Block mounting via snap-on stainless steel springs.
- Complete terminal designations visible at a glance in compliance with IEC 60 947-1 (VDE 0660, Part 100) with a complete function and sequence number (refer also to product ranges). The function number identifies the N.C. and N.O. contact. The sequence number specifies the number and the order of the contacts on the complete switching device.
- N.C. contacts with positive opening in compliance with IEC 60 947-5-1 (VDE 0660
- Galvanically isolated contact circuits in 2-pole blocks.
- High resistance to shock and vibrations.





Technical Specifications				
	Contact Blocks	Light Blocks (ELE)	Light Blocks (ELDE)	
General description	Contact element	Light terminal block w/Ba9S base	Light terminal block w/LED	
Enclosure material	Plastic, glass fiber reinforced	Plastic, glass fiber reinforced	Plastic, glass fiber reinforced	
Contact material	Fine-silver, phosphor bronze or brass carrier	-	1	
Utilization category	AC-15: 250 V / 8 A DC-13: 24 V / 5 A	-	-	
Suitability for low voltages	≥ 5VDC / 3.2 mA	_	-	
Rated insulation voltage Ui	400V	440V	440V	
Rated impulse withstand voltage U <sub>imp</sub>	4kV	-	-	
Thermal test current Ithe	10A	-	-	
Max. fuse rating	10A gG D-fuse slow blow	10A gG T-slow blow	10A gG T-slow blow	
Wire size	0.5 mm <sup>2</sup> to 2.5 mm <sup>2</sup> (20 - 14 AWG)			
Tightening torque wire connection	Maximum 1 N·m (0.74 lb·ft)			
NEMA contact rating	A300 / P300 –		-	
Switching frequency	1200 s/h	-	-	
Switching capacity	5VDC / 3.2 mA (max 400VAC / 8A) –		_	
Mechanical life	10,000,000 operation	-	-	
Resistance to shock	110 g/4ms to 30 g/18ms no bouncing	-	-	
Resistance to vibration	> 20 g/10ms to 200Hz	-	<u> </u>	
Ambient temperature	-25 to +80°C [-13 to +176°F]			
Ingress protection rating	IP20 terminals / IP40 switching compartment	IP20 terminals	IP20 terminals	
Standards	IEC 60947-5-1; IEC 60947-1; UL File E57648			

NEMA Contact Rating Designation					
	Thermal Current Voltage Volt amp		Volt amperes		
A300	10	300 AC	N/A		
P300	5	300 DC	138		

www.automationdirect.com **Pilot Devices** tPIL-95

## S SCHMERSAL Contact Blocks



EF03.2



EF10.1



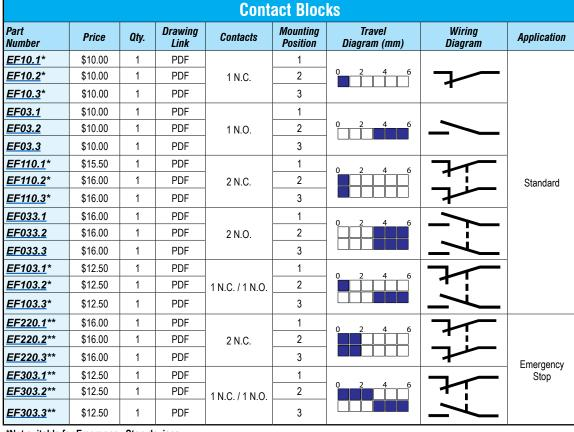
EF103.2



EF220.2



EF303.2



<sup>\*</sup>Not suitable for Emergency Stop devices

#### Travel Diagram Legend

= contact closed

= contact open

Numbers indicate distance in mm

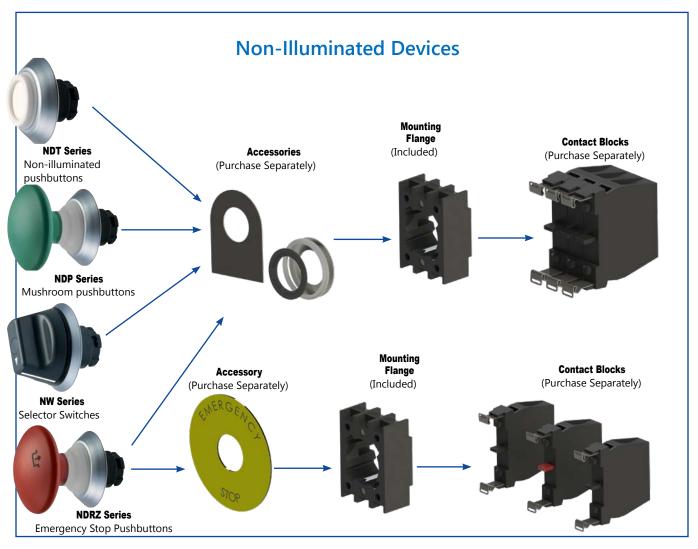
Mounting Flange			
Part Number	Price	Description	Drawing Link
<u>EFM</u>	\$5.50	Schmersal mounting flange, replacement. For use with E and N series pushbuttons.	PDF

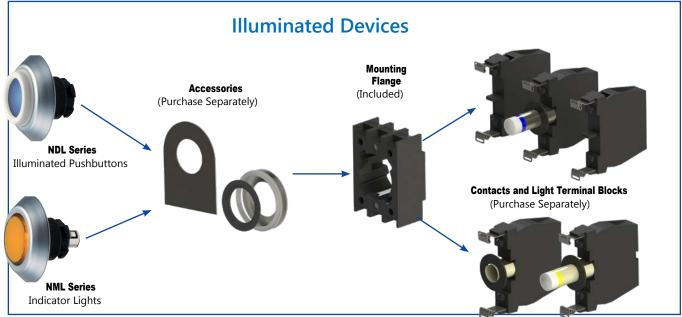


www.automationdirect.com

<sup>\*\*</sup>Not suitable for maintained selector switches NWS/NWT

## S SCHMERSAL Modular Design Flexibility





www.automationdirect.com Pilot Devices tPIL-73