perator Consolets





Applications

Designed to house a variety of electronic control or instrumentation devices. Consolets provide protection from dirt, dust, oil and water. Flexible design allows for mounting on either of two sides, creating control surfaces of 30° or 60°. Consolets can be mounted on desktops, pedestals, or other flat surfaces.

Construction

- Bodies and doors fabricated from 14-gauge steel
- · Seams are Continuously-welded and ground smooth, less knockouts or holes
- Captivated cover screws threaded into sealed wells
- Control panel is continuously hinged along bottom edge
- Closed-cell neoprene gasket
- · Grounding provisions provided

Shipping Schedule								
Same day	1 - 5 days	1 - 7 days	1-10 days	1 - 15 days	1 - 20 days			
Color indicates shipping lead time in business days.								

Operator Consolets							
Painted Steel	Price	Stainless Steel	Price	Enclosure SizeHxWxD			
WC08C08	_	WC08C08SS	_	8.31 x 8.31 x 7.10 [211 x 211 x 180]			
WC08C12		WC08C12SS		8.31 x 12.31 x 7.10 [211 x 315 x 180]			
WC08C16	_	WC08C16SS		8.31 x 16.31 x 7.10 [211 x 414 x 180]			
WC08C20	Retired	WC08C20SS		8.31 x 20.31 x 7.10 [211 x 516 x 180]			
WC12C12	_	WC12C12SS	Γ - Τ	12.31 x 12.31 x 9.10 [313 x 313 x 231]			
WC12C16		WC12C16SS		12.31 x 16.31 x 9.10 [313 x 414 x 231]			
WC12C20		WC12C20SS		12.31 x 20.31 x 9.10 [313 x 516 x 231]			
WC12C24		WC12C24SS		12.31 x 24.31 x 9.10 [513 x 617 x 231]			
WC16C16		WC16C16SS		16.31 x 16.31 x 11.10 [414 x 414 x 282]			
WC16C20		WC16C20SS		16.31 x 20.31 x 11.10 [414 x 516 x 282]			
WC16C24		WC16C24SS		16.31 x 24.31 x 11.10 [414 x 617 x 282]			
WC16C30		WC16C30SS	Retired	16.31 x 30.31 x 11.10 [414 x 770 x 282]			
WC16C36		WC16C36SS	_	16.31 x 36.31 x 11.10 [414 x 922 x 282]			
WC20C20		WC20C20SS		20.31 x 20.31 x 13.10 [516 x 516 x 333]			
WC20C24		WC20C24SS		20.31 x 24.31 x 13.10 [516 x 617 x 333]			
WC20C30		WC20C30SS		20.31 x 30.31 x 13.10 [516 x 770 x 333]			
Notes: Dimensions in inches [millimeters].							

Letters in table correspond to letters on dimensional drawings. Letters in table correspond to letters on dimensional drawings.

Finish

- Painted Steel: ANSI 61 gray polyester powder inside and out over phosphatized surfaces
- Stainless Steel: #3 intermediate polished finish

Listings

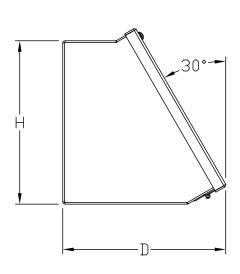
• UL 508 12 and 13 (stainless steel also 4 and 4X) [UL File E64791]

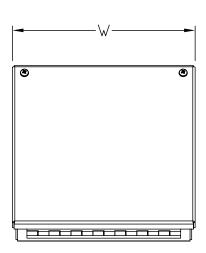


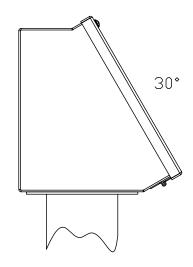
Operator Consolets

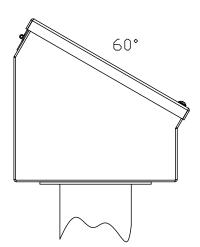


Dimensions









CONSOLET CAN BE POSITIONED AT 30° OR 60° ANGLE