I/O Selection

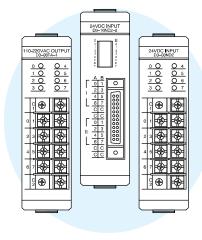
Factors affecting field termination

Sinking and sourcing for DC field devices: If you are using a DC type of field device, then you should consider whether the device is a sinking or sourcing configuration. This may affect your module selection since it determines the manner in which the device must be wired to the module. (Both sinking and sourcing modules are available.) Refer to the sinking/sourcing section of the Appendix for a complete explanation of how this could affect your system.

Physical wire terminations: In general, DL305 modules use five types of field terminations. They include: removable terminal blocks (included on most 8 and 16-point modules), fixed terminal blocks; specialty D-sub connectors (used on a few 16-point modules), standard D-sub connectors (used on most specialty intelligent modules), and phone jack style (used on the D3-340 CPU, some specialty modules and the universal cable kit). The module descriptions indicate connector type that is on the module. The following illustrations shows these types of connectors. You can also use our DIN rail-mounted terminal blocks. DINnectors. or **ZIP**Link cables as a field termination interface to the PLC and I/O modules.

Choose your modules

Now that you understand the factors that affect your choice of an I/O module, it's time to choose ones that best suit your needs. When you have selected the modules, proceed to the next section to choose an I/O configuration scheme that best suits your application.



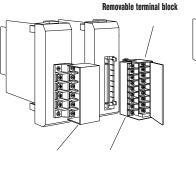
ZIPLink Connection System

The logo to the left is placed next to the I/O modules that are supported by the **ZIP**Link cable systems. (The modules are listed at the end of this section.) See the Connection Systems section in this catalog for complete information on **ZIP**Link connection systems.

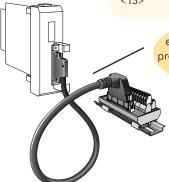
Extra connectors or spare fuses

There are several types of spare parts that may be useful. A filler module provides a quick and easy way to cover empty slots. Or, it is sometimes helpful to have extra I/O module connectors or spare fuses. Also, keep in mind the DINnector family which provides DIN rail-mounted terminal blocks for simplifying and organizing your wiring needs.

- F3-FILL-CB Filler module for empty slots
- D3-16IOCON 16pt. I/O terminal blocks
- D3-8IOCVR 8pt. I/O terminal plastic covers
- D3-16IOCVR 16pt. I/O terminal plastic covers . <--->
- and D3-10B
- D3-FUSE-3 Fuses for D3-05BDC
- D3-FUSE-4 Fuses for D3-08TAS and F3-16TA - 1
- D3-FUSE-5 Fuses for D3-08TR
- D3-ACC-1 Base power terminal strip screws
- for 8pt. I/O modules
- D3-ACC-3 Spare terminal screws for 16pt. I/O modules



Fixed terminal block Squeeze tabs



ZIPLinks eliminate the tedious process of wiring PLC I/O terminal blocks.



- D3-IODSHEL 24-pin D-shell connectors
- D3-FUSE-1- Fuses for D3-05B, D3-08B,
- D3-FUSE-2 Fuses for D3-04TAS

- D3-FUSE-6 Fuses for F3-08TRS-2
- D3-ACC-2 Spare terminal screws
- <13>

PLC Overview

DL05/06 PLC

DL105 PLC

DL205

DL305 PLC

DL405

Field I/O

Software

C-more

Other HMI

AC Drives

Motors

Steppers/ Servos

Motor Controls

Proximity

Photo Sensors

Limit Switches

Encoders Current

Pushbuttons/

Lights

Relays/ Timers

Comm

TB's & Wiring

Power

Circuit

Enclosures

Appendix

Part Index