

H-Series 12mm Pneumatic Cylinders

12mm Bore, Double Acting with Magnet



Part No. H12M005MD-M

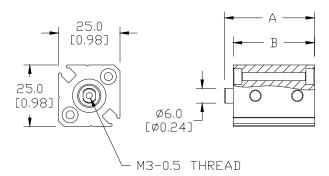
| 12mm B o | ore H-Seri | es Cylinde | rs - Doubl | e Acting | j w/ Ma | gnet |
|--------------------|-----------------------|------------------|------------------|-----------|-----------------|---------|
| Part Number | Stroke Length (mm) | "A" (mm [in]) | "B" (mm [in]) | Port Size | Weight (Ibs) | Price |
| <u>H12M005MD-M</u> | 5 | 36.5 [1.44] | 33.0 [1.30] | | 0.1 | \$36.50 |
| <u>H12M010MD-M</u> | 10 | 41.5 [1.63] | 38.0 [1.50] | | 0.2 | \$38.50 |
| <u>H12M015MD-M</u> | 15 | 46.5 [1.83] | 43.0 [1.69] | ME 0.0 | 0.2 | \$39.50 |
| <u>H12M020MD-M</u> | 20 | 51.5 [2.03] | 48.0 [1.89] | | 0.2 | \$41.00 |
| <u>H12M025MD-M</u> | 25 | 56.5 [2.22] | 53.0 [2.09] | M5x0.8 | 0.2 | \$42.00 |
| <u>H12M030MD-M</u> | 30 | 61.5 [2.42] | 58.0 [2.28] | | 0.2 | \$43.50 |
| <u>H12M040MD-M</u> | 40 | 71.5 [2.81] | 68.0 [2.68] | | 0.3 | \$50.00 |
| <u>H12M050MD-M</u> | 50 | 81.5 [3.21] | 78.0 [3.07] | | 0.7 | \$56.00 |

| Mounting Accessories | | | | |
|----------------------|----------------|--|--|--|
| Rod Clevis | <u>HRC-12M</u> | | | |
| Rod Male Adapter | <u>HMA-12M</u> | | | |
| Female Rear Clevis | <u>HFC-12M</u> | | | |
| | | | | |

Note: For full details see Accessories at the end of the section.


Dimensions

mm [inches]



H-Series Pneumatic Cylinders

NITRA Pneumatic Compact Extruded Body Air Cylinders



Magnetic switches can be mounted in the top grooves of the cylinder



Click on the thumbnail or go to <u>https://www.automationdirect.com/VID-PN-0052</u> for a short video on pneumatic cylinder selection and purchasing.

The NITRA Pneumatics H-Series compact extruded body cylinders includes bore sizes from 12mm to 100mm and stroke lengths from 5mm to 100mm to meet a broad range of limited space applications. These high quality cylinders are constructed with hard anodized extruded aluminum bodies and end caps. Cylinder switch

Features

- Ten bore sizes
- Eight stroke lengths
- Interchangeable with other popular brands
- Work with 4mm square T-slot cylinder switches
- Nitrile / Buna-N O-rings



mounting slots are built in to the bodies. All sizes include a magnet in the piston and a chrome plated steel piston rod. Interchangeable with other common brands, these cylinders are factory

lubricated for optimum performance and long, reliable life.



Click the icon or scan the QR code to be taken to <u>https://www.automationdirect.com/pneumatics/cylinders/cylinder sizing</u> for additional information regarding cylincer sizing & force.

| | H-Series Cylinder Specifications | | | | | | | | | |
|------------------------------|----------------------------------|--|------|----|-----------------|-------|-----|---------|-----|------|
| Bore Size (mm) | 12 | 16 | 20 | 25 | 32 | 40 | 50 | 63 | 80 | 100 |
| Action | | Double acting | | | | | | | | |
| Fluid | | Air (clean/dry) | | | | | | | | |
| Temperature Range | | -4 to 176°F (-20 to 80°C) | | | | | | | | |
| Pressure Range | | 14 to 145 psi (0.96 to 9.9 bar) | | | | | | | | |
| Proof Pressure | | 215psi (14.8 bar) | | | | | | | | |
| Lubrication | | Not required | | | | | | | | |
| Cushion Type | | Bumper - Polyurethane (ø12 - ø25); Buna-N (ø32 - ø100) | | | | | | | | |
| Speed Range | | 30 to 500 mm/s | | | | | | | | |
| Stroke Tolerance | | | | | +1.0 / | -0 mm | | | | |
| Port Size | | M5 | x0.8 | | 1/8-NPT 1/4-NPT | | NPT | 3/8-NPT | | |
| Extend Force @ 87psi (lbs.) | 15 | 27 | 42 | 66 | 108 | 169 | 264 | 420 | 678 | 1059 |
| Retract Force @ 87psi (lbs.) | 11 | 20 | 32 | 51 | 81 | 142 | 222 | 378 | 611 | 950 |
| Sensor Switch Compatibility | | CPS9H Series Switches | | | | | | | | |



H-Series Pneumatic Cylinder Accessories

| | H-Series Pneumatic Cylinder Accessories | | | |
|-----------------|---|---------|---------|---------|
| Part Number | Description | Pcs/Pkg | Wt (lb) | Price |
| <u>HRC-12M</u> | NITRAcylinder rod clevis, plated steel, M5x0.8 thread. For use with 12 mm H-series cylinders. Male adapter and hex nut included. | 1 | 0.1 | \$14.00 |
| <u>HRC-16M</u> | NITRAcylinder rod clevis, plated steel, M6x1.0 thread. For use with 16 mm H-series cylinders. Male adapter and hex nut included. | 1 | 0.1 | \$15.00 |
| <u>HRC-20M</u> | NITRAcylinderrodclevis, plated steel, M8x1.25thread. Foruse with 20mmH-series cylinders. Male adapter and hex nut included. | 1 | 0.1 | \$15.50 |
| <u>HRC-25M</u> | NITRAcylinderrodclevis,platedsteel,M10X1.25thread.Forusewith25mmH-seriescylinders. Male adapter and hex nut included. | 1 | 0.2 | \$16.00 |
| <u>HRC-32M</u> | NITRA cylinder rod clevis, cast iron, M14 x 1.5 thread. For use with 32 mm H-series cylinders. Male adapter and hex nut included. | 1 | 0.3 | \$19.50 |
| <u>HRC-40M</u> | NITRA cylinder rod clevis, cast iron, M14 x 1.5 thread. For use with 40 mm H-series cylinders. Male adapter and hex nut included. | 1 | 0.3 | \$19.50 |
| <u>HRC-50M</u> | NITRA cylinder rod clevis, cast iron, M18 x 1.5 thread. For use with 50 mm H-series cylinders. Male adapter and hex nut included. | 1 | 0.6 | \$25.00 |
| <u>HRC-63M</u> | NITRA cylinder rod clevis, cast iron, M18 x 1.5 thread. For use with 63 mm H-series cylinders. Male adapter and hex nut included. | 1 | 0.6 | \$25.50 |
| <u>HRC-80M</u> | NITRA cylinder rod clevis, cast iron, M22 X 1.5 thread. For use with 80 mm H-series cylinders. Male adapter and hex nut included. | 1 | 1.5 | \$32.50 |
| <u>HRC-100M</u> | NITRAcylinder rod clevis, cast iron, M26x1.5 thread. For use with 100 mm H-series cylinders. Male adapter and hex nut included. | 1 | 2.0 | \$38.00 |
| <u>HMA-12M</u> | NITRA cylinder male adapter, stainless steel, M5 x 0.8 thread. For use with 12 mm H-series cylinders. Hex nut included. | 1 | 0.1 | \$8.75 |
| <u>HMA-16M</u> | NITRA cylinder male adapter, stainless steel, M6 x 1.0 thread. For use with 16 mm H-series cylinders. Hex nut included. | 1 | 0.1 | \$8.75 |
| <u>HMA-20M</u> | NITRA cylinder male adapter, stainless steel, M8 x 1.25 thread. For use with 20 mm H-series cylinders. Hex nut included. | 1 | 0.1 | \$9.25 |
| <u>HMA-25M</u> | NITRA cylinder male adapter, stainless steel, M10 X 1.25 thread. For use with 25 mm H-series cylinders. Hex nut included. | | 0.1 | \$9.50 |
| <u>HMA-32M</u> | NITRA cylinder male adapter, stainless steel, M14 x 1.5 thread. For use with 32 mm H-series cylinders. Hex nut included. | | 0.1 | \$10.50 |
| <u>HMA-40M</u> | NITRA cylinder male adapter, stainless steel, M14 x 1.5 thread. For use with 40 mm H-series cylinders. Hex nut included. | | 0.1 | \$10.50 |
| <u>HMA-50M</u> | NITRA cylinder male adapter, stainless steel, M18 x 1.5 thread. For use with 50 mm H-series cylinders. Hex nut included. | | 0.2 | \$12.00 |
| <u>HMA-63M</u> | NITRA cylinder male adapter, stainless steel, M18 x 1.5 thread. For use with 63 mm H-series cylinders. Hex nut included. | | 0.2 | \$12.00 |
| <u>HMA-80M</u> | NITRA cylinder male adapter, stainless steel, M22 x 1.5 thread. For use with 80 mm H-series cylinders. Hex nut included. | 1 | 0.4 | \$14.50 |
| <u>HMA-100M</u> | NITRA cylinder male adapter, stainless steel, M26 x 1.5 thread. For use with 100 mm H-series cylinders. Hex nut included. | 1 | 0.5 | \$17.00 |
| <u>HFC-12M</u> | NITRA cylinder rear clevis bracket, aluminum. For use with 12 mm H-series cylinders. Mounting hardware and pivot pin included. | 1 | 0.1 | \$14.00 |
| <u>HFC-16M</u> | NITRA cylinder rear clevis bracket, aluminum. For use with 16 mm H-series cylinders. Mounting hardware and pivot pin included. | 1 | 0.1 | \$14.50 |
| HFC-20M | NITRA cylinder rear clevis bracket, aluminum. For use with 20 mm H-series cylinders. Mounting hardware and pivot pin included. | 1 | 0.2 | \$16.00 |
| <u>HFC-25M</u> | NITRA cylinder rear clevis bracket, aluminum. For use with 25 mm H-series cylinders. Mounting hardware and pivot pin included. | | 0.2 | \$19.00 |
| <u>HFC-32M</u> | NITRA cylinder rear clevis bracket, cast iron. For use with 32 mm H-series cylinders. Mounting hardware and pivot pin included. | | 0.4 | \$22.50 |
| <u>HFC-40M</u> | NITRA cylinder rear clevis bracket, cast iron. For use with 40 mm H-series cylinders. Mounting hardware and pivot pin included. | 1 | 0.4 | \$22.50 |
| <u>HFC-50M</u> | NITRA cylinder rear clevis bracket, cast iron. For use with 50 mm H-series cylinders. Mounting hardware and pivot pin included. | | 0.8 | \$31.00 |
| <u>HFC-63M</u> | NITRA cylinder rear clevis bracket, cast iron. For use with 63 mm H-series cylinders. Mounting hardware and pivot pin included. | 1 | 1.3 | \$31.00 |
| <u>HFC-80M</u> | NITRA cylinder rear clevis bracket, cast iron. For use with 80 mm H-series cylinders. Mounting hardware and pivot pin included. | 1 | 2.3 | \$41.50 |
| <u>HFC-100M</u> | NITRA cylinder rear clevis bracket, cast iron. For use with 100 mm H-series cylinders. Mounting hardware and pivot pin included. | 1 | 3.8 | \$46.50 |



H-Series Pneumatic Cylinder Accessories

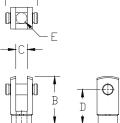
Rod Clevis





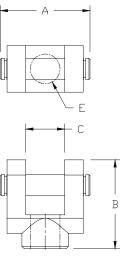
Dimensions

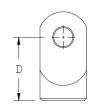
mm [inches]











HRC-32M - HRC-100M

Part no. <u>HRC-20M</u>

Part no. <u>HRC-32M</u>



Note: Comes with Pivot Pin installed. Includes Rod Male Adapter (see below)

| R | od Clev | is Dim | ension | Table | |
|-----------------|-------------|-------------|-------------|-------------|---------|
| Part # | A | В | С | D | Ε |
| <u>HRC-12M</u> | 14.6 [0.57] | 22.0 [0.87] | 5.3 [0.21] | 16.0 [0.63] | M5x0.8 |
| <u>HRC-16M</u> | 16.8 [0.66] | 28.0 [1.10] | 6.6 [0.26] | 21.0 [0.83] | M6x1.0 |
| <u>HRC-20M</u> | 21.0 [0.83] | 34.0 [1.34] | 8.3 [0.33] | 25.0 [0.98] | M8x1.25 |
| <u>HRC-25M</u> | 26.4 [1.04] | 41.0 [1.61] | 10.3 [0.41] | 30.0 [1.18] | M10x1.5 |
| <u>HRC-32M</u> | 42.4 [1.67] | 42.0 [1.65] | 18.4 [0.72] | 30.0 [1.18] | M14x1.5 |
| <u>HRC-40M</u> | 42.4 [1.67] | 42.0 [1.65] | 18.4 [0.72] | 30.0 [1.18] | M14x1.5 |
| <u>HRC-50M</u> | 50.4 [1.98] | 56.0 [2.20] | 22.4 [0.88] | 40.0 [1.57] | M18x1.5 |
| <u>HRC-63M</u> | 50.4 [1.98] | 56.0 [2.20] | 22.4 [0.88] | 40.0 [1.57] | M18x1.5 |
| <u>HRC-80M</u> | 63.6 [2.50] | 71.0 [2.80] | 28.4 [1.12] | 50.0 [1.97] | M22x1.5 |
| <u>HRC-100M</u> | 72.6 [2.86] | 79.0 [3.11] | 32.4 [1.28] | 55.0 [2.17] | M26x1.5 |

Rod Male Adapter

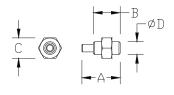


Part no. <u>HMA-32M</u>

| Rod Ma | le Adap | ter Dime | nsion Ta | able |
|-----------------|-------------|-------------|-------------|----------|
| Part # | A | В | C | D |
| <u>HMA-12M</u> | 15.0 [0.59] | 10.5 [0.41] | 8.0 [0.31] | M5x0.8 |
| <u>HMA-16M</u> | 18.0 [0.71] | 12.0 [0.47] | 10.0 [0.39] | M6x1.0 |
| <u>HMA-20M</u> | 19.5 [0.77] | 14.0 [0.55] | 12.0 [0.47] | M8x1.25 |
| <u>HMA-25M</u> | 26.5 [1.04] | 17.5 [0.69] | 17.0 [0.67] | M10x1.25 |
| <u>HMA-32M</u> | 31.5 [1.24] | 21.5 [0.85] | 19.0 [0.75] | M14x1.5 |
| <u>HMA-40M</u> | 31.5 [1.24] | 21.5 [0.85] | 19.0 [0.75] | M14x1.5 |
| <u>HMA-50M</u> | 36.5 [1.44] | 25.5 [1.00] | 27.0 [1.06] | M18x1.5 |
| <u>HMA-63M</u> | 36.5 [1.44] | 25.5 [1.00] | 27.0 [1.06] | M18x1.5 |
| <u>HMA-80M</u> | 49.5 [1.95] | 33.5 [1.32] | 32.0 [1.26] | M22x1.5 |
| <u>HMA-100M</u> | 51.5 [2.03] | 31.5 [1.24] | 36.0 [1.42] | M26x1.5 |



mm [inches]



HMA-12M - HMA-100M

See our website www.AutomationDirect.com for complete Engineering drawings.



H-Series Pneumatic Cylinder Accessories

Female Rear Clevis





Dimensions

mm [inches]

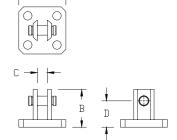
Part no. HFC-20M

Part no. <u>HFC-32M</u>

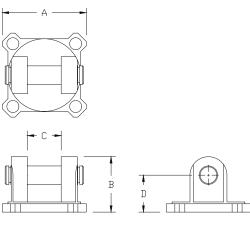


omes with Pivot Pin installed. Mountlware Included.

| Female F | Rear Cle | vis Dime | ension Ta | able |
|-----------------|--------------|-------------|-------------|-------------|
| Part # | A | В | C | D |
| <u>HFC-12M</u> | 25.0 [0.98] | 20.0 [0.79] | 5.3 [0.21] | 14.0 [0.55] |
| <u>HFC-16M</u> | 29.0 [1.14] | 21.0 [0.83] | 6.8 [0.27] | 15.0 [0.59] |
| <u>HFC-20M</u> | 36.0 [1.42] | 27.0 [1.06] | 8.3 [0.33] | 18.0 [0.71] |
| <u>HFC-25M</u> | 40.0 [1.57] | 30.0 [1.18] | 10.3 [0.41] | 20.0 [0.79] |
| <u>HFC-32M</u> | 45.5 [1.79] | 30.0 [1.18] | 18.3 [0.72] | 20.0 [0.79] |
| <u>HFC-40M</u> | 53.5 [2.11] | 32.0 [1.26] | 18.3 [0.72] | 22.0 [0.87] |
| <u>HFC-50M</u> | 64.5 [2.54] | 42.0 [1.65] | 22.3 [0.88] | 28.0 [1.10] |
| <u>HFC-63M</u> | 77.5 [3.05] | 44.0 [1.73] | 22.3 [0.88] | 30.0 [1.18] |
| <u>HFC-80M</u> | 98.5 [3.88] | 56.0 [2.20] | 28.3 [1.11] | 38.0 [1.50] |
| <u>HFC-100M</u> | 117.5 [4.63] | 67.0 [2.64] | 32.3 [1.27] | 45.0 [1.77] |



HFC-12M - HFC-25M



HFC-32M - HFC-100M

See our website www.AutomationDirect.com for complete Engineering drawings.

1-800-633-0405



CPS Series Cylinder Position Switches

| Position Switch Cross Reference Chart | | | | | |
|---------------------------------------|--|---------------|--|--|--|
| NITRA Switch Type | Cylinder Brand (may fit some of these cylinders) | Photo Example | Groove Illustration | | |
| CPS CPSF | NITRA A-Series NITRA D-Series NITRA F-Series | | Round Cylinder Adapter & Band (CPSD or CPSS Series) | | |
| CPS9C | DE-STA-CO Robohand SMC Compact Air Bimba Fabco | | 2.53 Min. +/- 0.1 + R.2.13 +/- 0.05 | | |
| CPS9D | NITRA L-Series Fabco Numatics Rotomation | | | | |
| CPS9E | NITRA L-Series Fabco Numatics Rotomation | | | | |
| CPS9F | NITRA G-Series Fabco Festo Numatics Rotomation | | | | |
| СРЅ9Н | NITRA E-Series NITRA H-Series | | | | |
| СРЅ9М | Norgren | | 5.1 +/-0.1 5.1 +/-0.1 R 3.25 | | |
| CPS9Q | NITRA L-Series NITRA G-Series Parker Fabco Festo Numatics Rotomation | | | | |