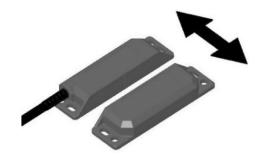
1-800-633-0405 IDEM LMF Series

Non-Contact RFID Coded Safety Switches



Actuator Operating Direction



Description

IDEM's LMF Series of noncantact RFID Coded Safety Switches has been designed to provide interlock protection on hinged, sliding or removable quard doors.

These switches are particularly advantageous when poor guard alignment exists, when high-level anti-tamper is required, where high-hygiene requirements exist (e.g. in food industry hosedown applications) or where long mechanical life is required.

When used in combination with a dual channel safety relay or control device, Non-Contact Safety Switches can be used to provide protection up to Category 4 and PLe to ISO13849-1.

Features

- Designed to provide a safety interlock on hinged, sliding or removable guard doors
- Suitable for use in extreme temperature or moisture environments
- Wide (>10mm) sensing distance
- High tolerance for misalignment after sensing
- Supplied factory coded either uniquely (U types) or by a master code (M types)
- Provide a high level of anti-tamper protection
- Suitable for use in high-hygiene requirement areas (e.g. food industry hosedown)
- No moving or touching parts for long mechanical life
- Designed to conform to EN60947-5-3
- For use as directed by ISO14119 and EN ISO12100

LMF Series Non-Contact RFID Coded Safety Switches Selection Guide						
Part Number	Price	Body Material	Coding	Connection	Cable Length (Dimension A)	Outputs
LMF-U-406002	\$262.00	316 stainless steel	Uniquely coded RFID	Pigtail	5m [16.4 ft]	2 NC safety outputs 1 NO monitoring output
LMF-U-406003	\$279.00	316 stainless steel	Uniquely coded RFID	Pigtail	10m [32.8 ft]	2 NC safety outputs 1 NO monitoring output
LMF-U-406004	\$286.00	316 stainless steel	Uniquely coded RFID	8-pin M12 quick- disconnect	250mm [9.8 in]	2 NC safety outputs 1 NO monitoring output
LMF-M-406102	\$262.00	316 stainless steel	Master coded RFID	Pigtail	5m [16.4 ft]	2 NC safety outputs 1 NO monitoring output
LMF-M-406103	\$279.00	316 stainless steel	Master coded RFID	Pigtail	10m [32.8 ft]	2 NC safety outputs 1 NO monitoring output
LMF-M-406104	\$286.00	316 stainless steel	Master coded RFID	8-pin M12 quick- disconnect	250mm [9.8 in]	2 NC safety outputs 1 NO monitoring output

LMF Series Non-Contact Master Coded RFID Safety Switch Actuator Replacement				
Part Number	r Price Body Material		Coding	
LMF-406201	\$64.00	316 stainless steel	Master	

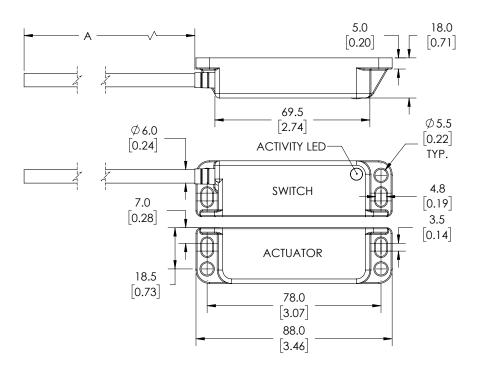
Female Quick Disconnect Lead					
Part Number Price Description Exit Type/Cable Length					
<u>140101</u>	\$60.00	Female QD Lead	M12 Female 5m [16.4 ft], 8-pin		
<u>140101</u> <u>140102</u>	\$91.00	Female QD Lead	M12 Female 10m [32.8 ft], 8-pin		



IDEM LMF Series Non-Contact RFID Coded Safety Switches

Dimensions

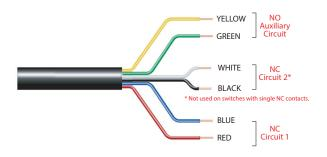
mm [in]



IDEM Non-Contact Safety Switches Electrical Connections and Dimensions

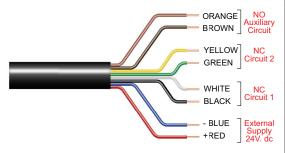
Electrical Connections

Magnetic Switches



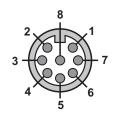
Magnetic Switches - Electrical Connections				
Quick Disconnect Connector Pin Out	Lead Color	Type of Circuit (Actuator Present)		
4	Yellow	Auxiliary (NO)		
6	Green	Auxiliary (NO)		
7	Black	NC2		
1	White	NC2		
2	Red	NC1		
3	Blue	NC1		

Coded Magnetic and RFID Switches



Coded Magnetic Switches - Electrical Connections				
Quick Disconnect Connector Pin Out	Lead Color	Type of Circuit (Actuator Present)	Output Types (Solid State)	
8	Orange	Auxiliary (NO)	200 mA max. 24 VDC	
5	Brown	Auxiliary (NO)		
4	Yellow	NC2 +	200 mA max. 24 VDC	
6	Green	NC2 -	(Optocoupler)	
7	Black	NC1+	200 mA max. 24 VDC (Optocoupler)	
1	White	NC1 -		
2	Red	Supply +24 VDC	Supply 24 VDC +10% / -15%	
3	Blue	Supply 0VDC		

Connection Colors

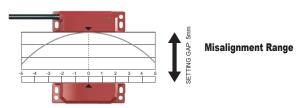


Pin View from Switch M12 Male

IDEM Non-Contact Safety Switches Specifications

	Non-contact Safety Swi	tches Specifications		
	Non-Contact Magnetic Switches	Non-Contact Coded Magnetic Switches	Non-Contact RFID Coded Switches	
Safety Classification and Reliability Data		non comuci coucu magnetto omtence	Non Contact III 12 Couca Curtonic	
Switching Reliability (B10d)	3.3 x 10 ⁶ operations at 100mA load	No mechanical parts implemented	No mechanical parts implemented	
ISO 13849-1	0.0 x 10 operations at 100m/tioda	Up to Category 4	140 modiamodi parto importorito	
ISO 13849-1		Up to PLe depending upon system architecture		
EN 62061				
Safety Data - Annual Usage	Up to SIL3 depending upon system architecture			
PFHd	8 cycles per hour / 24 hours per day / 365 days 2.8 x 10 ⁻¹⁰ 2.6 x 10 ⁻¹⁰		4.77 x 10 ⁻¹⁰	
			4.77 x 10 ···	
Proof Test Interval (Life) MTTFd	470 veers	20 years	1100 years	
	470 years	866 years CE, cULus	1100 years	
Agency Approvals Electrical and General Specifications		CE, COLUS		
Electrical and General Specifications	MDD: Voltage free: 250VAC 0.5 A may			
	MPR: Voltage free: 250VAC, 0.5 A max. LPR, LMR, SPR, SMR, SMR-F: Voltage free: 250VAC, 1.0 A max.		24VDC, 0.2 A max (optocoupler)	
Contact Ratings: Safety Contact NC	CPR, CMR, CMR-F, WPR: Voltage free: 250VAC, 2.0 A max.	24VDC, 0.2 A max (optocoupler)		
Contact Ratings: Monitoring (Auxilary)	BPR, BMR: 240VAC, 24VAC/DC, 1.0 A max.			
Contact NO	Voltage free: 24VDC, 0.2 A max.	24VDC, 0.2A max.	24VDC, 0.2A max.	
	MPR: Fuse externally 0.4 A (F)		NA	
	LPR, LMR, SPR, SMR, SMR-F, CMR, CMR-F: Fuse externally 0.8 A (F)	NA		
Recommended Fuses (NC Circuits)	CPR, WPR: Fuse externally 1.6 A (F)			
	BPR, BMR: Fuse externally 0.5 A (F)			
Contact Release Time	<2ms	NA	NA	
Initial Contact Resistance	<0.5 Ω	NA	NA	
Minimum Switched Current	10 DC, 1mA			
Dielectic Withstand		250VAC		
Insulation Resistance	100 Megohms			
Recommended Setting Gap	5mm [0.20 in]			
NC Switching Distance	Sao (assured ON) 8mm [0.31 in] close; Sar (assured OFF) 20mm [0.79 in] open			
NC Switching Operation	For all switches the NC	circuits are closed when the guard is closed and	the actuator is present.	
NO Switching Operation		Opens before NC circuits close		
Tolerance to Misalignment	5mm [0.20 in] in any direction	from 5mm [0.20 in] setting gap (See Misalignmer	etting gap (See Misalignment Range drawing on this page)	
Switching Frequency		1.0 Hz Max.		
Approach Speed	200mm [7.87 in] per minute to 1000mm [39.37] per second		cond	
Body Material - Polyester	CPR, LPR, MPR, SPR, WPR, BPR	CPC, LPC, MPC, SPC, WPC	LPF, SPF, BPF	
Body Material - 316 Stainless Steel	CMR, CMR-F, LMR, SMR, SMR-F, BMR	CMC, CMC-F, LMC, SMC, SMC-F	LMF, BMF	
On and from Townson (5		Polyester: -25° to +80°C (-13° to +176° F)	T.	
Operating Temperature Range	316 Stainless Steel: -25° to +105° C [-13° to +221° F]	316 Stainless Steel: -25° to +105° C [-13° to +221° F]	-25° to +80° C [-13° to +176° F]	
Storage Temperature (Low)	-55° to -40° C [-67° to -40° F]			
Enclosure Protection	IP67, IP69K (QC versions are IP67 due to connector)			
Shock Resistance	IEC 68-2-27 11ms 30g			
Vibration Resistance	IEC 68-2-6 10-55 Hz 1mm [0.04 in]			
Cable Type	PVC, 6.5 mm outside diameter max.	PVC, 6.5 mm outside diameter max.	PVC, 6mm [0.24 in] outer diameter max.	
Mounting Bolts (recommended)		2 x M4; Tightening torque: 1.0 N•m [0.74 lb•ft]	,	

Note: Always mount onto non-ferrous materials.



Safety Products



Warning: Safety products sold by AutomationDirect are Safety components only. The purchaser/installer is solely responsible for the application of these components and ensuring all necessary steps have been taken to assure each application and use meets all performance and applicable safety requirements and/or local, national and/or international safety codes as required by the application. AutomationDirect cannot certify that our products, used solely or in conjunction with other AutomationDirect or other vendors' products, will assure safety for any application. Any person using or applying any products sold by AutomationDirect is responsible for learning the safety requirements for their individual application and applying them, and therefore assumes all risks, and accepts full and complete responsibility, for the selection and suitability of the product for their respective application.

AutomationDirect does not provide design or consulting services, and cannot advise whether any specific application or use of our products would ensure compliance with the safety requirements for any application.