Fuji Duo Series Manual Motor Starters Accessories


Optional accessories


- All accessories can be used with BM3R (45 mm wide) and BM3V (55 mm wide) frames
- Accessories are easily mounted
- Internally-mountable auxiliary contact blocks and alarm contact blocks can be front mounted
- Side-mountable auxiliary contact blocks can be mounted on the left side
- Shunt trip and undervoltage trip devices are available in a wide operating coil voltage range and mount on the right side
- Standard and emergency external handles are available
- IP20 terminal cover helps prevent accidental contact with electrically charged parts
- Optional front mounted contact and alarm blocks eliminate horizontal space needed with the DIN rail



Auxiliary contact blocks







	Auxiliary Contact Blocks									
Part Number	Price	Description	Starter Type	Mounting	Contact Arrangement	Weight (g/ lb)				
BZOWIA	\$11.50	These contact blocks do not discriminate between OFF.		Front	1NO	0/0.00				
BZ0WIB	\$11.50	overload, phase-loss, or short circuit. The blocks are linked		Front	1NC	9/0.02				
BZOWUAAL	\$16.50	to the ON/OFF operation of the MMS, and also operate in the event of an overload, phase-loss, or short circuit. Up to two	BM3RHB-xxx BM3VHB-xxx		2NO					
BZ0WUABL	\$16.50	contact blocks can be mounted to the right/left front, and up to	DIVIS VI ID-XXX	Left side	1NO + 1NC	45/0.1				
BZOWUBBL	\$16.50	two contact blocks can be mounted to the left sides.			2NC	1				

Fuji Duo Series Manual Motor Starters Accessories

Accessories (continued)







Alarm contact blocks

		Alarm Contact Blo	cks				
Part Number	Price	Description	Starter Type	Mounting	Contact Arrangement	Weight (g/lb)	
<u>BZ0KIA</u>	\$11.50	This block operates when the MMS trips due to overload, phase-loss, or	BM3RHB-xxx	Front	1NO		
<u>BZ0KIB</u>	\$11.50	short-circuit. It is not linked to the ON/OFF operation of the MMS. Note: Operation can be checked with the test trip function.	BM3VHB-xxx	(Right side only)	1NC	9/0.02	



Auxiliary and alarm contact blocks

Short-circuit alarm contact blocks

		Combination Auxiliary/Alarm Contact	Blocks			
Part Number	Price	Description	Starter Type	Mounting	Contact Arrangement	Weight (g/lb)
BZ0WKUAA	\$20.00	 This contact block combines an auxiliary contact and an alarm contact that operates in the event of an overload, phase loss, or short-circuit. Alarm contact is not linked to the ON/OFF operation of the MMS. An alarm is displayed in the contact block's indicator when the alarm contact operates. Note: Operation can be checked with the test trip function. 	BM3RHB-xxx BM3VHB-xxx	Left	1NO (Aux.) + 1NO (Alarm)	45/0.1



Note 1: Required when using MMS in a UL Type E application. Note 2: Do not configure this with an auxiliary contact block; the contact will only close when a short circuit occurs.

	Short-Circuit Alarm Contact Block										
Part Number	Price	Description	Starter Type	Mounting	Contact Arrangement	Weight (g/lb)					
<u>BZ0TKUAB</u>	\$25.00	 The contacts operate only when the MMS has tripped due to a short-circuit (cannot be checked with trip test function). When these contacts operate, the blue reset button extends out, and a trip indication is displayed. The power to the MMS can be turned ON after pressing the reset button. Note: Be sure to press the reset button before mounting to the MMS. 	BM3RHB-xxx BM3VHB-xxx	Left	1NO + 1NC	45/0.1					

Contact Status									
			Device Co	ndition					
Contract Turne	OFF		Trip	ped					
Contact Type			Overload or Phase-loss	Short Circuit					
AUX CONTACT,	NO	Open	Closed	Ор	ens				
<u>BZOWIA, BZOWIB, BZOWUAAL,</u> <u>BZOWUBBL, BZOWUABL</u>	NC	Closed	Open	Clo	ses				
ALARM CONTACT	NO	Open (no change)	Open (no change)	Clo	ses				
BZOKIA, BZOKIB	NC	Closed (no change)	Closed (no change)	Ope	ens				
AUX & ALARM CONTACT	NO (AUX)	Open	Closed	Opens					
<u>BZ0WKUAA</u>	NO (ALM)	Open (no change)	Open (no change)	Closes					
SHORT-CIRCUIT CONTACT	NO	Open (no change)	Open (no change)	Open (no change)	Closes				
<u>BZ0TKUAB</u>	NC	Closed (no change)	Closed (no change)	Closed (no change)	Opens				

For the latest prices, please check AutomationDirect.com.

1-800-633-0405 **Fuji Duo Series Manual Motor Starters** Accessories Mounts to

Accessories (continued)



Shunt trip devices

BZOFAZU

		Shunt Trip Devi	ices			
Part Number	Price	Description	Starter Type	Mounting	Contact Arrangement	Weight (g/lb)
<u>BZ0FAZU</u> BZ0FDZU	\$33.50	This device is used to remotely trip the MMS. Notes:	BM3RHB-xxx	Right	110-127V 50Hz/120V 60Hz	115/0.25
<u>BZ0FKZUD</u>	\$33.50	 This device cannot be used together with an undervoltage trip device. When the MMS has been tripped with the shunt trip device, press the reset button before turning ON the power. 	BM3VHB-xxx	right	24-60VDC (time rating of coil is 5s)	



Undervoltage trip devices

Undervoltage Trip Devices Contact Weight Part Number Description Starter Type Price Mountina Arrangement (g/lb) This device automatically trips the MMS when the control circuit voltage drops below the specified value. **BZORDZU** \$33.50 110-127V 50Hz/120V 60Hz BM3RHB-xxx 115/0.25 Right Notes: BM3VHB-xxx This device cannot be used together with a shunt trip device. 415-440V 50Hz/460-480V BZ0R4ZU \$33.50 When the MMS has been tripped with the undervoltage trip device, press the 60Hz reset button before turning ON the power.



Push-in lug

	Push-in Lug							
Part Number	Price	Description	Starter type	Weight (g/lb)				
<u>BZ0SET</u>	\$11.50	Push-in mounting lug. Required for screw mounting of MMS; qty: 10/pkg	BM3RHB-xxx	2.0/.004				

Note: See page MRC-tMRC-73 for installation instructions



Terminal Cover

		Terminal Cover	
Part Number	Price	Description	Starter Type
BZ0TCRE	\$16.00	Line side terminal cover.	BM3RHB-xxx

Notes: BZ0TCRE required only when using BM3RHB-xxx MMS in a UL Type E application (along with short circuit alarm contact block BZ0TKUAB). If using BZ0TCRE terminal cover with BM3R series MMS, the busbar system and front mounted contacts cannot be used.

For the latest prices, please check At Fuji Duo Series Manual Motor Starters Accessories

Accessories (continued)

External operating handles



BZOVBBL

BZOVYRL

	External Operating Handles										
Part Number	Price	Description	Starter Type	Handle Type	Weight (g/lb)						
<u>BZ0VBBL</u>	\$49.00	 Used to operate an MMS installed inside a panel, from the outside of the panel. Equipped with an interlock mechanism that prevents someone 		Standard (black)	160/0.35						
BZ0VYRL	\$51.00	 from mistakenly opening the panel door when the MMS is in the ON state. The shaft can be cut to match the distance between the MMS and the panel door. 	BM3RHB-xxx	Emergency (red/yellow)	160/0.35						
BZOVBBM	\$49.00	 Door interlock function OFF lock function Can be locked OFF with up to three padlocks. Note: Padlocks are to be provided by the customer. 	BM3VHB-xxx	Standard (black)	160/0.35						
<u>BZ0VYRM</u>	\$51.00	 Release screw allows the door to be opened with the handle in the ON position. IP54 enclosure 		Emergency (red/yellow)	160/0.35						

NOTE: Premade MMS enclosures are currently not available.

Accessory Specifications

Trip Device Specifications									
Accessory Type and	Port Number	Shunt trip device	Undervoltage device						
Accessory Type and I		BZOFxxx	BZORxxx						
Standard		IEC 60947	-1, UL 508						
Poted Inculation Voltage (VAC)	IEC 60947	69	90						
Rated Insulation Voltage (VAC)	UL 508	600							
No. of ON-OFF Operations		5000							
Operating Time (ms)		20							
Power Concumption	Inrush (VA/W)	21/	112						
Power Consumption	Sealed (VA/W)	8/*	1.2						
Valtara Danza	Tripping Voltage (V)	0.7 to 1.1 Ue	0.35 to 0.7 Ue						
Voltage Range Closing Voltage (V)		-	0.85 to 1.1 Ue						
Time Beting of Call (a)		AC: Continuous	AC: Continuous						
Time Rating of Coil (s)		DC: 5	AC: Continuous						

1-800-633-0405 Fuji Duo Series Manual Motor Starters Accessories

Accessory specifications (continued)

			Conta	ct Block Specif	ications			
				Auxiliary contact block/side	Alarm contact block	Aux. and alarm contact block	Short-circuit alarm contact block	
Accessory Type and Part Number				<u>BZOWKUAA</u>	<u>BZOTKUAB</u>			
Standard					IEC 60947-5-1, UL 508		·	
	48VAC AC-1 (note 2)	15	5	6	5	6	6	
	125VAC		3	4	3	4	4	
	230VAC		1.5	4	1.5	4	4	
	400VAC 500VAC			2.2	(note 3)	2.2	2.2	
Rated Operational Current (A)			(note 3)	1.5		1.5	1.5	
ourrent (A)	690VAC			0.6		0.6	0.6	
	48VDC DC-1 (note 2)	13	1.38	5	1.38	5	5	
	110VDC		0.55	1.3	0.55	1.3	1.3	
	220VDC		0.27	0.5	0.27	0.5	0.5	
Contact Rating Cod	de UL 508	AC	B300	A600	B300	A600	A600	
(note 1)		DC	Q300	P300	Q300	P300	P300	
Min. Voltage and Current			17V / 5mA					

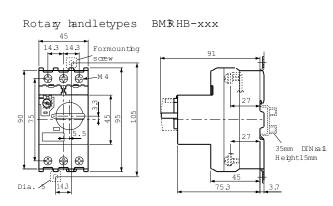
Note 1: NEMA ICS 5-2000. For more information, refer to Control Circuit Contact Electrical Ratings, page MRC-tMRC-130.

Note 2: IEC utilization category. For more information, refer to page MRC-tMRC-131.

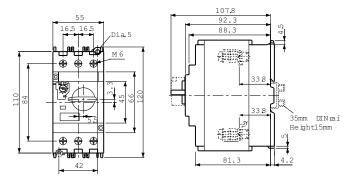
Note 3: The indicated contacts should not be used in control circuits higher than 300V.

Dimensions [mm]

Manual motor starters



Rotary handletypes BM3VHB-xxx



1-800-633-0405 **Fuji Duo Series Manual Motor Starters Accessories**

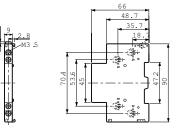
Dimensions (continued) [mm] Accessories



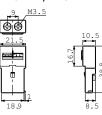
Auxiliary contactks frontmountig BZOWIA, BZOWIB M3.5



Auxiliary contabatoks, side mountig BZOWU AA L, BZOWU ABL, BZOWUBBL



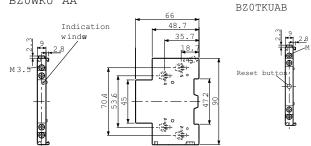
Alarm contactlooks, front mounting BZOKIA, BZOKIB

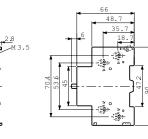


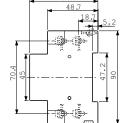
3.5

Auxiliary and alarm contacts : Short-circuit alarm contact block BZOWKU AA

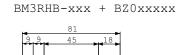
Shunt trip devices BZOFxxxx Undervoltage trip devices RBIIAx

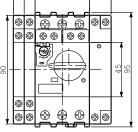


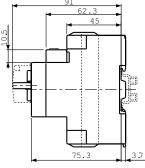




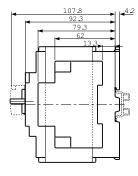
MMS with accessories







BM3VHB-xxx + BZ0xxxxx -00 00 6 ۲ A ᠯᡆᡏᡫᠣᡏ



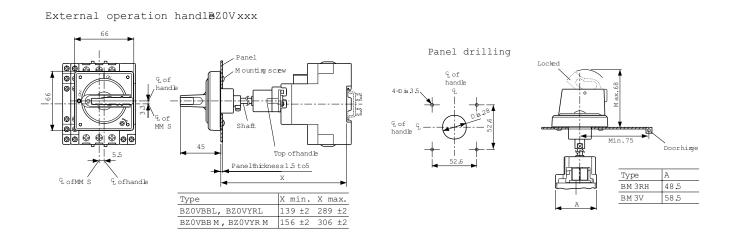
1-800-633-0405 For the latest prices, please check Au For the latest prices, please check Au Accessories

Dimensions (continued)

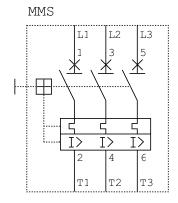


[mm]

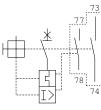
Accessories



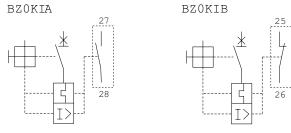
Wiring Diagrams



Auxiliamyd alarmcontactblocks BZOWKU AA



Alarm contact blocks Front mounting

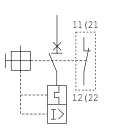


For control circuit design, see design standards such as NEC 430 "Electrical Arrangement of control Circuits" or UL508A Section 38 "Wiring methods, wire routing, and separation of circuits for internal wiring of a control circuit."

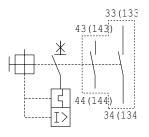
Fort Fuji Duo Series Manual Motor Starters Accessories

Wiring Diagrams (continued)

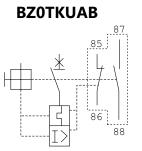
Auxiliary contact blocks Frontmountig BZOWIA BZOWIB



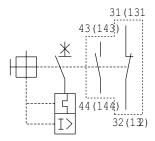
Side mountinc BZOWUAAL



Short-circuit a contact blocks

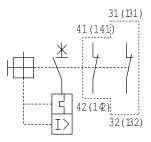


BZOWUABL

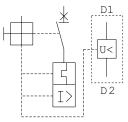


BZOWUBBL

Fuji Electric



Undervoltage trip dev BZORxxxx




For control circuit design, see design standards such as NEC 430 "Electrical Arrangement of control Circuits" or UL508A section 38 "Wiring methods, wire routing, and separation of circuits for internal wiring of a control circuit."

1-800-633-0405 **Fuji Duo Series Manual Motor Starters** Accessories

Busbar system

Features

- The busbar system reduces wiring time and saves floor space.
- The busbar makes it easy to power from 2 to 5 manual motor starters, with no wiring needed.
- The 3-phase feed-in terminals are used to connect the wire for the power supply circuit.
- The busbar cover guards against accidental touching of nonconnected busbar terminals (charged parts).
- If using BZ0TCRE terminal cover with BM3R series MMS, the busbar system can not be used.





BZ0BR13A

370RF

BZ0BF

BZ0BC

BZ0BC

BZ0BR14A



BZ0BR15A

BZ0BV03A

Note: Busbar photos continued on next page.

BZ0BV02A

		Busbar	System Co	mponents a	nd Ratings				
Part Numb	r Price	Description	Used with		Specifications	Weight (g)			
BZ0BR02	4 \$25.00				2-BM3R, modular space: 45mm	30			
BZ0BR03	\$22.00		BM3R		3-BM3R, modular space: 45mm	50			
BZ0BR04	4 \$26.50		C	Continuous	4-BM3R, modular space: 45mm	70			
BZ0BR05	\$28.00			current: 64A max.	5-BM3R, modular space: 45mm	90			
BZ0BR12	4 \$21.00			pin connection	2-BM3R, modular space: 54mm	30			
BZ0BR13	4 \$25.50			P	3-BM3R, modular space: 54mm	55			
BZ0BR14	4 \$28.00		accessory, 9mm		4-BM3R, modular space: 54mm	80			
BZ0BR15	4 \$29.50	Busbar	wide		5-BM3R, modular space: 54mm	105			
BZ0BV02	\$40.00		BM3V		2-BM3V, modular space: 55mm	140			
BZ0BV03	A Retired			BM3V	Continuous	3-BM3V, modular space: 55mm	240		
BZ0BV04	1 \$59.00			current:	4-BM3V, modular space: 55mm	340			
BZ0BV12	\$42.50		BM3V + 1 external	BM3V +	BM3V +	BM3V +	126A max.	2-BM3V, modular space: 64mm	150
BZ0BV13	A Retired			pin connection	3-BM3V, modular space: 64mm	270			
BZ0BV14	A Retired		accessory, 9mm wide		4-BM3V, modular space: 64mm	380			
BZOBFRA	\$22.00	3-phase feed-in	BM3R		huous current: 64A max. le cable size: 25mm2 max.	40			
BZ0BFVA	\$45.00	terminal	BM3V		uous current: 126A max. le cable size: 50mm2 max.	170			
BZ0BCR/	\$6.00		BZ0BR		For pin connection	10			
BZOBCVA	Retired	Busbar cover	BZ0BV	NOTE: Some fine tuning and fitting adjustments may be needed.		5			

1-800-633-0405 For the latest prices, please check Au For the latest prices, please check Au Accessories

Busbar system (continued)

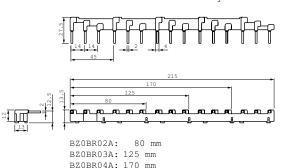
Dimensions

(mm)



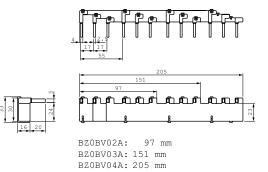
For BM3RHB-xxx BZ0BR0xx Without external accessory

BZOBR05A: 215 mm BZOBR1xx With 1 external accessory



For BM3VHB-xxx

BZOBVOxx Without external accesssory



BZOBV1xx With 1 external accessory, 9mm wide

169

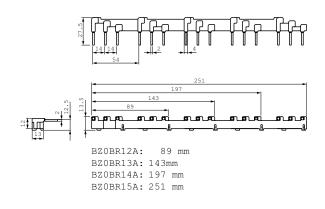
ഫൈറി

BZOBV12A: 106 mm

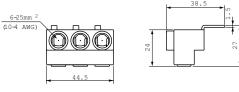
றிற்றி

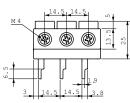
ന്നെ

ពិតាតា



BZOBFRA 3-phase feed-in terminals

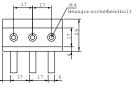




BZ







www.automationdirect.com