### 1-800-633-0405 Datalogic Safety Light Curtains SDATALOGIC

Specification	SG4-14 Base Series	SG4-30 Base Series	SG4-14 Advanced Series	SG4-30 Advanced Series	
Description	Finger Protection, 14mm resolution	Hand Protection, 30mm resolution	Finger Protection, 14mm resolution	Hand Protection, 30mm resolution	
Protected Height	150 to 900mm (5.91 to 35.43 in)	300 to 1800mm (11.81 to 70.81 in)	300 to 750mm (11.81 to 29.52 in) (No Dead Zone)	300 to 1800mm (11.81 to 70.87 in) (No Dead Zone)	
Safety Level	Cat.4, PLe (EN/ISO 13849-1) Type 4 (IEC 61496-1/2)	Cat.4, PLe (EN/ISO 13849-1) Type 4 (IEC 61496-1/2)	Cat.4, PLe (EN/ISO 13849-1) Type 4 (IEC 61496-1/2)	Cat.4, PLe (EN/ISO 13849-1) Type 4 (IEC 61496-1/2)	
Operating Range	0.2 to 6m (0.66 to 19.68 ft)	0.2 to 19m (0.66 to 63.34 ft)	0.2 to 4m (0.66 to 13.12 ft) 0.2 to 7m (0.66 to 22.97 ft) (Selectable)	0.2 to 12m (0.66 to 39.32 ft) 0.2 to 20m (0.66 to 65.62 ft) (Selectable)	
Output State	N.C.	N.C.	N.C.	N.C.	
Logic Output	Dual PNP outputs, short-circuit protected	Dual PNP outputs, short-circuit protected	Dual PNP / NPN configurable outputs short-circuit protected	Dual PNP / NPN configurable outputs short-circuit protected	
Connection Type	Sender: 4-pole, M12 connector Receiver: 8-pole, M12 connector	Sender: 4-pole, M12 connector Receiver: 8-pole, M12 connector	Sender: M12 5-pole connector Receiver: M12 12 poles + M12 5 poles for muting applications M12 12 poles for blanking applications	Sender: M12 5-pole connector Receiver: M12 12 poles + M12 5 poles for muting applications M12 12 poles for blanking applications	
Supply Voltage	24VDC ± 20%	24VDC ± 20%	24VDC ± 20%	24VDC ± 20%	
Rating	IEC IP65	IEC IP65	IEC IP65 IEC IP65		



### 1-800-633-0405 Datalogic Safety Light Curtains COATALOGIC **Base Series, Finger-safe**



### Safety light curtain with 14mm resolution

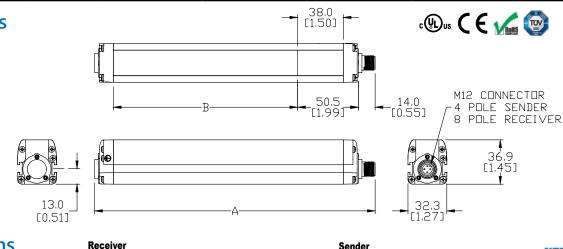


- · Includes both sender and receiver • Integrated light curtain for finger protection
- Operating distance up to 6m
- Protected heights ranging from 150 to 900 mm (5.91 to 35.43 in)
- Compact 32 x 37 mm (1.25 x 1.46 in) profile
- Selectable EDM (external device monitoring)
- · Selectable manual / automatic restart
- IP65 rated
- Type 4, PLe, SIL3
- UL, CE, TUV and RoHS compliant

SG4-14 Base Series with EDM Selection Table						
Part Number	Price	Protected Height B mm[in]	Total Height A mm[in]	Number of Beams	Response Time [ms]	Approximate Product Weight per Unit - kg [lb]
<u>SG4-14-015-00-E</u>	\$606.00	150 [5.91]	233.3 [9.81]	16	11	1.40 [3.09]
<u>SG4-14-030-00-E</u>	\$803.00	300 [11.81]	383.2 [15.09]	32	15	2.10 [4.63]
SG4-14-045-00-E	\$1,042.00	450 [17.72]	533.2 [20.99]	48	18	2.60 [5.73]
<u>SG4-14-060-00-E</u>	\$1,278.00	600 [23.62]	683.2 [26.90]	64	22	3.00 [6.61]
<u>SG4-14-075-00-E</u>	\$1,489.00	750 [29.53]	833.2 [32.80]	80	25	4.00 [8.82]
<u>SG4-14-090-OO-E</u>	\$1,737.00	900 [35.43]	983.2 [38.71]	96	29	4.30 [9.48]

#### **Dimensions**

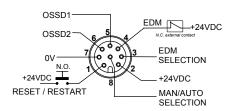
mm [in]



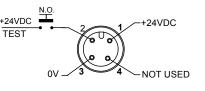
TEST

### **Connections**

Receiver M12 8-pole male connector



Sender M12 4-pole male connector





Assignment	Function	Pins on Sender	
		M12	
Reset / Restart Automatic / Manual reset / Restart		1	
Supply Voltage	ply Voltage +24VDC 2		
EDM	EDM Activation	3	
EDM	EDM EDM		
Output OSSD1 (Output Single Switching Device) 5		5	
Output OSSD2 (Output Single Switching Device)		6	
0V	<i>ov</i> ov		
Reset Selection	Select Automatic / Manual reset	8	

Assignment Function		Pins on Sender	
		M12	
Supply Voltage	+24VDC	1	
Test	Test	2	
ov	0V	3	
N/A	Not Used	4	

Note: Confirm the specific color to each pinout based on the cable used during installation.

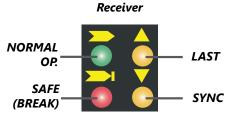
www.automationdirect.com

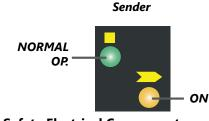
## 1-800-633-0405 For the latest prices, please check AutomationDirect.com. **Datalogic Safety Light Curtains & DATALOGIC Base Series**

SG4-14 and SG4-30 Base Series with EDM Specifications				
Model	SG4-14 Base Series (finger protection)	SG4-30 Base Series (hand protection)		
Electrical Data	· · · · · ·			
Supply Voltage	24VDC ± 20%			
Current Consumption (Sender)		2.5 W maximum		
Current Consumption (Receiver)	3	3.5 W maximum (without load)		
OSSD Outputs		2 PNP		
Short Circuit Protection		1.4 A maximum		
Output Current	0.5	amps maximum on each output		
Output Voltage – ON status:		Vdd-1V minimum		
Output Voltage – OFF status:		0.2 V maximum		
Leakage Current		< 1mA		
Compacitive Load	(if a longer cable must be used,	2.2 uF @ 24VDC , verify that the capacitive load specifications are respected)		
Protected Height	150 - 900 mm (5.91 - 35.43 in)	300 - 1800 mm (11.81 - 70.87 in)		
Safety Category	Type 4, IEC 61496-1			
		Reset / Test		
Auxiliary Functions	Sele	ectable Manual / Automatic Reset		
	Selectable EDM			
Electrical Protection Class I / Class II				
Electrical Connections	M12 4-pole for sender			
	M12 8-pole for receiver			
Cable Length (for supply power)	50m (164ft) maximum (if a longer cable must be used, verify that the capacitive load specifications are respected)			
Optical Data				
Light Emission		Infared LED (950nm)		
Resolution	14mm	30mm		
Operating Distance	0.2 - 6 m 0.2 - 19 m			
Aperature Angle (EAA)		±2.5° maximum		
Ambient Light Rejection		IEC 61496-2		
Mechanical and Environmental Data				
Operating Temperature	0 to 55°C (32 to 131°F)			
Storage Temperature		-25 to 70°C (-13 to 158°F)		
Temperature Class		T6		
Humidity	15 - 95% (non-condensing)			
Mechanical Protection	IP65 (EN 60529)			
		Width 0.35 mm		
Vibrations	Frequency 10 - 55 Hz 20 sweep per axis			
1 octave / min (EN 60068-2-6)				
Housing Material	Painted aluminum (yellow RAL 1003) front screen			
Protective Shield Material	PMMA (Polymethylmethacrylate [acrylic])			
Cap Material	PC MAKROLON			
Weight	1.3 Kg / m			
Agency Approvals	UL E226479, CE, TUV, RoHS			

To obtain the most current agency approval information, see the Agency Approval Checklist section on the specific part number's web page at www.AutomationDirect.com

### **Status Indicators**





www.automationdirect.com

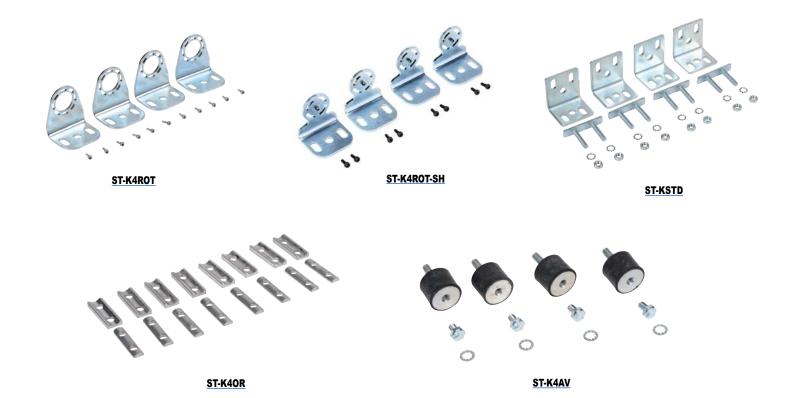
**Safety Electrical Components** 

tESC-18

# **Datalogic Safety Light Curtains ODATALOGIC** Accessories

### **Mounting Brackets**

Datalogic Safety Light Curtains Mounting Brackets Selection Guide					
Part Number	Price Mounting Bracket Type For Use With Qty Per Package Dra		Drawing		
<u>ST-K4ROT</u>	\$22.00	Rotational	SG4 Base Series (-E) light curtains	4	<u>PDF</u>
<u>ST-K4ROT-SH</u>	\$73.00	Rotational	All SH4 Series light curtains	4	<u>PDF</u>
<u>ST-KSTD</u>	\$11.00	Standard	All SG4 and SH4 Series light curtains	4	<u>PDF</u>
<u>ST-K4OR</u>	\$52.00	Lateral orientable	All SG4 and SH4 Series light curtains	4	<u>PDF</u>
<u>ST-K4AV</u>	\$22.00	Anti-vibration	All SG4 and SH4 Series light curtains	4	<u>PDF</u>



## 1-800-633-0405 Datalogic Safety Light Curtains COATALOGIC Accessories

#### **Test Pieces**

TP-14 and TP-30 test pieces are used to verify if the resolution of safety light curtains is maintained inside the entire detection field. TP-14 has a diameter of 14mm [0.55 in] and TP-30 has a diameter of 30mm [1.18 in]. Both models have an overall length of 300mm [11.81 in].

Safety Light Curtains Test Pieces			
Part Number	Part Number Price Description		
<u>TP-14</u>	TP-14 \$26.00 Test rod for 14mm resolution finger detection light curtains, plastic, 14mm diameter		
<u>TP-30</u>	\$28.00	Test rod for 30mm resolution hand detection light curtains, plastic, 30mm diameter	



# **Safety Products**



Warning: Safety products sold by AutomationDirect are Safety components only. The purchaser/installer is solely responsible for the application of these components and ensuring all necessary steps have been taken to assure each application and use meets all performance and applicable safety requirements and/or local, national and/or international safety codes as required by the application. AutomationDirect cannot certify that our products, used solely or in conjunction with other AutomationDirect or other vendors' products, will assure safety for any application. Any person using or applying any products sold by AutomationDirect is responsible for learning the safety requirements for their individual application and applying them, and therefore assumes all risks, and accepts full and complete responsibility, for the selection and suitability of the product for their respective application.

AutomationDirect does not provide design or consulting services, and cannot advise whether any specific application or use of our products would ensure compliance with the safety requirements for any application.