S SCHMERSAL 30mm IP65 Round Indicator Lights











EML.VBL

EML.VGB

EML.VGN

EML.VRT

30mm IP65 Round Indicator Lights * Part Number Price Color Description **Drawing Link** Schmersal illuminated indicating light, permanent light function, IP65, 30mm, blue, 34.5mm, round, plastic base, metal bezel. Requires light block and LED or incandescent bulb. EML.VBL \$;4zfn: Blue **PDF** Schmersal illuminated indicating light, permanent light function, IP65, 30mm, yellow, 34.5mm, EML.VGB \$;4zfs: Yellow PDF round, plastic base, metal bezel. Requires light block and LED or incandescent bulb. Schmersal illuminated indicating light, permanent light function, IP65, 30mm, green, 34.5mm, **EML.VGN** \$:4zfo: Green PDF round, plastic base, metal bezel. Requires light block and LED or incandescent bulb. Schmersal illuminated indicating light, permanent light function, IP65, 30mm, red, 34.5mm, **EML.VRT** \$:4zfp: Red PDF round, plastic base, metal bezel. Requires light block and LED or incandescent bulb. Schmersal illuminated indicating light, permanent light function, IP65, 30mm, white, 34.5mm, EML.VWS \$;4zfq: White PDF round, plastic base, metal bezel. Requires light block and LED or incandescent bulb.

^{*}Operator only. Purchase light blocks separately.

30mm IP65 Round Indicator Lights Specifications						
Mounting diameter	30.5 mm [1.20 in]					
Dome material	Glass					
Front ring material	Aluminum					
Front panel thickness	1 to 6 mm					
Weight	30g [1.06 oz]					
Mounting screws tightening torque	0.6 N·m [0.44 lb·ft]					
Ambient temperature	-25 to +75°C [-13 to +167°F]					
Shock resistance	< 50g					
Vibration resistance	5g					
Ingress protection rating	IP65					
Standards *	IEC 60947-5-1; IEC 60947-1; UL File E57648					

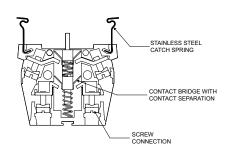
^{*} To obtain the most current agency approval information, see the Agency Approval Checklist section on the specific part number's web page.

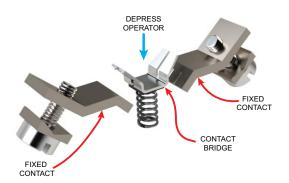


SCHMERSAL Contact Blocks and Light **Terminal Blocks Overview**

Features

- A self-cleaning contact bridge system, known as Elan four-way system, which is particularly suitable for low voltage applications and has a lower switching capacity of 5VDC/3.2 mA (max. 400VAC/8A). It is designed in the form of a bent twin contact bridge, with parallel and also diagonal operation.
- Block mounting via snap-on stainless steel springs.
- Complete terminal designations visible at a glance in compliance with IEC 60 947-1 (VDE 0660, Part 100) with a complete function and sequence number (refer also to product ranges). The function number identifies the N.C. and N.O. contact. The sequence number specifies the number and the order of the contacts on the complete switching device.
- N.C. contacts with positive opening in compliance with IEC 60 947-5-1 (VDE 0660
- Galvanically isolated contact circuits in 2-pole blocks.
- High resistance to shock and vibrations.





Technical Specifications								
	Contact Blocks	Light Blocks (ELE)	Light Blocks (ELDE)					
General description	Contact element	Light terminal block w/Ba9S base	Light terminal block w/LED					
Enclosure material	Plastic, glass fiber reinforced	Plastic, glass fiber reinforced	Plastic, glass fiber reinforced					
Contact material	Fine-silver, phosphor bronze or brass carrier	-	1					
Utilization category	AC-15: 250 V / 8 A DC-13: 24 V / 5 A	-	-					
Suitability for low voltages	≥ 5VDC / 3.2 mA	-	_					
Rated insulation voltage Ui	400V	440V	440V					
Rated impulse withstand voltage U _{imp}	4kV	-	-					
Thermal test current Ithe	10A	-	-					
Max. fuse rating	10A gG D-fuse slow blow 10A gG T-slow blow		10A gG T-slow blow					
Wire size	0.5 mm ² to 2.5 mm ² (20 - 14 AWG)							
Tightening torque wire connection	Maximum 1 N·m (0.74 lb·ft)							
NEMA contact rating	A300 / P300	-	-					
Switching frequency	1200 s/h	-	_					
Switching capacity	5VDC / 3.2 mA (max 400VAC / 8A)	-	_					
Mechanical life	10,000,000 operation	-	_					
Resistance to shock	110 g/4ms to 30 g/18ms no bouncing	-	-					
Resistance to vibration	> 20 g/10ms to 200Hz	-	<u> </u>					
Ambient temperature	-25 to +80°C [-13 to +176°F]							
Ingress protection rating	IP20 terminals / IP40 switching compartment	IP20 terminals	IP20 terminals					
Standards	IEC 60	0947-5-1; IEC 60947-1; UL File E57648						

NEMA Contact Rating Designation							
	Thermal Current	Voltage	Volt amperes				
A300	10	300 AC	N/A				
P300	5	300 DC	138				

www.automationdirect.com **Pilot Devices** tPIL-95

5 SCHMERSAL Light Terminal Blocks







FLDF.Nxx24



ELE



LE230

Light Terminal Blocks							
Part Number	Color	Price	Drawing Link	Voltage	Wattage	Diagram	Function
ELDE.NBL230	Blue	\$;-11tj:	<u>PDF</u>	115-230 VAC	4		
ELDE.NBL24	blue	\$;11tk:	PDF	24 VAC/VDC	0.4	X10	Integrated LED
ELDE.NGB230	Vallann	\$;-11tl:	PDF	115-230 VAC	4		
ELDE.NGB24	Yellow	\$;11tn:	PDF	24 VAC/VDC	0.4		
ELDE.NGN230	Green	\$;11to:	PDF	115-230 VAC	4		
ELDE.NGN24		\$;11tp:	PDF	24 VAC/VDC	0.4		
ELDE.NRT230	D-4	\$;11tq:	PDF	115-230 VAC	4		
ELDE.NRT24	Red	\$;11ts:	PDF	24 VAC/VDC	0.4		
ELDE.NWS230	White	\$;;11tt:	PDF	115-230 VAC	4		
ELDE.NWS24	vvriite	\$;11tu:	PDF	24 VAC/VDC	0.4		
ELE	-	\$;11tv:	<u>PDF</u>	24 VAC/VDC	1	X10 ──∳ • X2	Ba9S Lamp
ELE230	-	\$;11tx:	<u>PDF</u>	115-230 VAC	1	X10	holder

Ba9S Bulbs for ELE and ELE230 Light Terminal Blocks							
Part Number	Color	Price	Qty	Lamp Voltage	Current Consumption	Power Consumption	Lamp Durability
APX510-24R	Red	\$1081:	2	24V AC/DC	12mA AC 11mA DC	0.8 W	30,000h
APX510-24G	Green	\$1082:					
APX510-24Y	Yellow	\$1083:					
APX510-24S	Blue	\$1084:					
APX510-240	Orange	\$;107,:					



APX510-24R

Replacement LED Lamps for ELE and ELE230 Light Terminal Blocks								
Part Number	Color	Price	Qty	Lamp Voltage	Current Consumption	Power Consumption	Lamp Durability	
ECX1911-2	Red	\$0e9c:	2	24V AC/DC	14mA	0.6 W	100,000h	
ECX1912-2	Green	\$0e9d:			13mA			
ECX1913-2	Yellow	\$0e9e:			13.3 mA			
ECX1914-2	Blue	\$;0e9f:			13mA			
ECX1915-2	White	\$0e9g:			19mA			



NOTE: ELE230 has transformer to step down to 24V

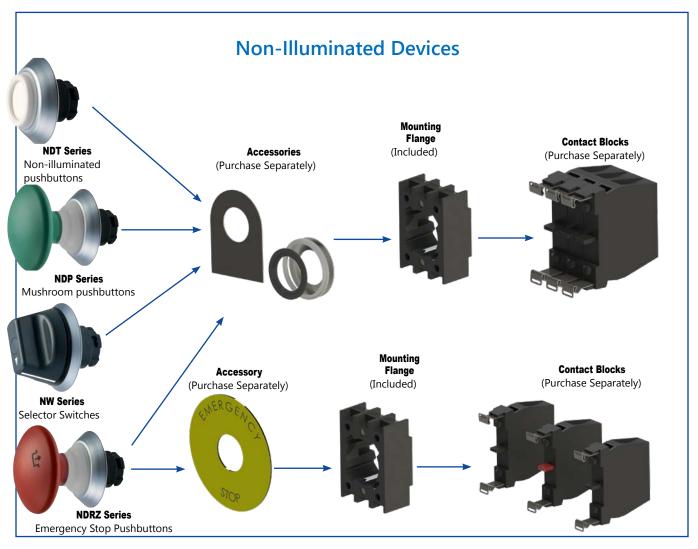
Mounting Flange						
Part Number	Price	Description	Drawing Link			
<u>ELM</u>	\$;;4zf]:	Schmersal mounting flange, replacement. For use with E and N series illuminated pushbuttons.	PDF			

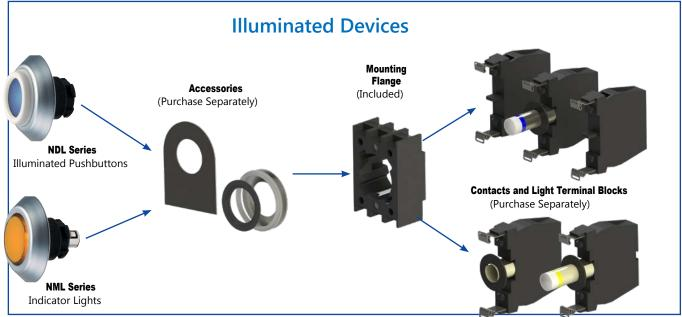


<u>ELM</u>

www.automationdirect.com

S SCHMERSAL Modular Design Flexibility





www.automationdirect.com Pilot Devices tPIL-73