1-800-633-0405 ReeR <u>MOSAIC-MO2</u> Output Expansion Unit



The ReeR MOSAIC (MOdular SAfety Integrated Controller) MO2 output expansion unit provides additionl outputs.

Features

- Two pairs OSSD Cat. 4 safety outputs (PNP 400mA)
- Two inputs for start/restart interlock and EDM
- Two status outputs (PNP 100mA)
- Two programmable digital signal outputs
- Removable terminal block plus screw contacts
- Connection to M1 or M1S via MSC 5-way ReeR proprietary bus. Bus connector included.



Safety Data per EN 13849-1				
Category	4			
Performance level	e			
MTTF _d (years)	30-100			
DC _{avg}	High			
Safety Data per IEC/EN 62061, IEC/EN 61508				
SIL CL	3			
SIL	3			
HFT	1			
DC _{avg}	High			
SFF	99.8%			
PFH _d (t-20a)	4.08e ⁻⁹			

Safety data is dependent on circuit architecture. See manual for further details.

MOSAIC-MO2 Expansion Unit					
Part Number	Price	Voltage	Description	Connection	
MOSAIC-MO2	\$-02exi:	24VDC	Output expansion unit providing 2 pair OSSD safety outputs	Removable terminal block, screw contacts	



MOSAIC-MO2 Specifications General Specifications					
Storage Temperature	-20°C to +85°C [-4°F to 185°F]				
Altitude	2000m (max)				
Vibration Resistance	Tested to IEC 60068-2-6				
Degree of Protection	IP 20				
Housing	Polyamide				
Weight	240g [8.47 oz]				
Agency Approvals and Standard	cULus, CE, TÜV				
Terminal Designation per EN 50 005	AWG 12-30 solid/stranded. Use 60/75°C copper (Cu) conductor only.				
Wire Fixing	Screw pluggable terminal blocks. Terminal tightening torque 5-7 lb•in (0.6-0.7 N•m).				
	Specifications				
Nominal Voltage	24VDC				
Voltage Range	± 20%				
Maximum Consumption	3W				
Digital Inputs	-				
Input FBK / Reset	2 for EDM control/possible automatic or manual operation with RESTART button				
Test Outputs	-				
OSSD Outputs	2 pairs solid state safety outputs PNP active high 400mA@24VDC max				
Signaling Outputs	2 programmable - PNP high				

Note: See product manual for complete details.

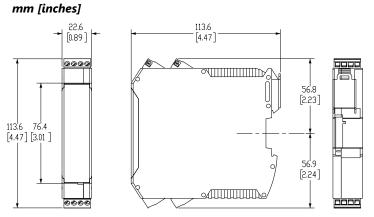
Note: To obtain the most current agency approval information, see the Agency Approval Checklist section on the specific part number's web page.

1-800-633-0405 Electrical Connections to <u>MOSAIC-MO2</u>



- Wire size range: AWG 12-30 (solid/stranded) (UL).
- Use 60/75°C copper (Cu) conductor only.
- Turn off power before making connections.
- The supply voltage must be 24VDC \pm 20% (PELV, in compliance with the standard EN 60204-1 (Chapter 6.4).
- Do not use the MOSAIC to supply external devices.
- The same ground connection (0VDC) must be used for all system components.
- Separate power supplies are recommended for the safety module and for other electrical power equipment (electric motors, inverters, frequency converters) or other sources of disturbance.
- Cables used for connections of longer than 50m [164ft] must have a cross-section of at least $1 mm^2$ (AWG16).

Dimensions



MO2 Module Connections					
Terminal	Signal	Туре	Description		
1	24VDC	-	24VDC power supply		
2	NODE_SEL0	Input	Node selection		
3	NODE_SEL1	Input			
4	0VDC	-	0VDC power supply		
5	OSSD1_A	Output	Static safety output 1		
6	OSSD1_B	Output			
7	RESTART_FBK1	Input	Feedback/Restart 1		
8	OUT_STATUS1	Output	Programmable signal output		
9	OSSD2_A	Output	Static safety output 2		
10	OSSD2_B	Output			
11	RESTART_FBK2	Input	Feedback/Restart 2		
12	OUT_STATUS2	Output	Programmable signal output		
13	24VDC	-	24VDC power supply		
14	Not connected	-	_		
15	0VDC	-	0VDC power supply		
16	Not connected	-	_		

Please see the ReeR MOSAIC Supplemental Manual for basic wiring examples.



MODULAR **SA**FETY INTEGRATED CONTROLLER

The MOSAIC system is a unique safety controller that's modular, expandable and configurable for managing all safety functions of a single machine or an entire plant. It offers cost reductions with minimal wiring.

COMMS



Industrial Fieldbus: EtherNet/IP. **MOSAIC-MBEM** Industrial Fieldbus: ModBus TCP/IP.

MOSAIC-MBEI

DIGITAL INPUTS



test outputs. **MOSAIC-MI16** 16 digital inputs and

MOSAIC-MI8

8 digital inputs and four

4 test outputs.

MOSAIC-MI12T8 12 digital inputs, 8 test outputs.

I/O EXPANSION UNIT



<u>MOSAIC-MI8O2</u> 8 digital inputs, 2 EDM/ RST inputs, 4 test outputs, 2 OSSD pairs, and 2 status outputs.

MOSAIC-MI8O4

8 digital inputs, 4 test outputs, 4 individual or 2 pair OSSD outputs, and 4 configurable I/O.

SPEED MONITORING

MOSAIC-MV0

2 prox switch inputs.

MOSAIC-MV1T 1 TTL encoder and 2 prox switch inputs.



MOSAIC-MV1H

1 HTL encoder and 2 prox switch inputs.

MOSAIC-MV1S 1 SIN/COS encoder and 2 prox switch inputs.

MOSAIC-MV2T 2 TTL encoder and 2 prox switch inputs.

MOSAIC-MV2H 2 HTL encoder and 2 prox switch inputs.

MOSAIC-MV2S 2 SIN/COS encoder and 2 prox switch inputs.



5)3

MOSAIC-M1S-USBC

MOSAIC M1, M1S, or M1S-USBC controller units are able to interface with up to 14 individual expansion modules (up to a maximum of 4 of any one module type).

Controller units can also be used in a stand-alone configuration.

Blue-highlighted modules work only with the MOSAIC-M1S or MOSAIC-M1S-USBC controller.

SAFETY RELAYS

MOSAIC-MR2

2 relays – 2 NO + 1 NC con-nectable to 1 OSSD pair + 1 NC contact for external device monitoring. 2 safety relays with guided contacts. Screw contacts.



MOSAIC-MR4 4 relays – 4 NO + 2 NC connectable to 2 OSSD pair + 2 NC contacts for external device monitoring. 4 safety relays with guided contacts. Screw contacts.

These extension relays can connect to the outputs on the MOSAIC M1, M1S, or to any of the output cards

DIGITAL OUTPUTS

MOSAIC-MO2

2 EDM/RST inputs, 2 OSSD pairs and 2 status outputs.

MOSAIC-MO4



4 EDM/RST inputs, 4 OSSD pairs and 4 status outputs.

MOSAIC-MOR4 4 single-channel outputs or 2 dual-channel outputs.

MOSAIC-MOR4S8

4 single-channel outputs or 2 dual-channel outputs with 8 status outputs.

MOSAIC-MO4L 4 individual or 2 pair OSSD outputs, and 4 configurable I/O.



STATUS OUTPUTS

MOSAIC-MOS8 8 status outputs. **MOSAIC-MOS16** 16 status outputs.

ACCESSORIES

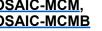
MOSAIC-MSC-C Safety communication


bus connector and termi-



nal end caps. Required to connect additional module to MOSAIC-M1, MOSAIC-M1S, or MOSAIC-M1S-USBC.

MOSAIC-MCM, **MOSAIC-MCMB**





A proprietary removable



memory card that can be used to save MOSAIC configuration data for subsequent transfer to a new device without using a PC.

Safety Products



Warning: Safety products sold by AutomationDirect are Safety components only. The purchaser/installer is solely responsible for the application of these components and ensuring all necessary steps have been taken to assure each application and use meets all performance and applicable safety requirements and/or local, national and/or international safety codes as required by the application. AutomationDirect cannot certify that our products, used solely or in conjunction with other AutomationDirect or other vendors' products, will assure safety for any application. Any person using or applying any products sold by AutomationDirect is responsible for learning the safety requirements for their individual application and applying them, and therefore assumes all risks, and accepts full and complete responsibility, for the selection and suitability of the product for their respective application.

AutomationDirect does not provide design or consulting services, and cannot advise whether any specific application or use of our products would ensure compliance with the safety requirements for any application.