1-800-633-0405 For the lates Comepi Safety Tongue Switches

For the latest prices, please check AutomationDirect.com.



These safety switches are developed and manufactured according to IEC and EN European standards.

Easy to use, electromechanical safety switches provide:

- Visible operation
- Ability to switch large currents (10 A conventional thermal current)
- Precise operating points (consistency)
- Immunity to electromagnetic disturbances
- Electrically separated contacts (Zb)
- N.C. contacts with positive opening operation $\, \ominus \,$
- Actuation Speed: 0.5 to 0.01 m/s [19.7 to 0.4 in/s]
- Conduit opening 1/2" NPT threaded or adapter





SP2K10W02

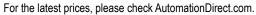
Safety Tongue Switch Selection Guide									
Part Number	Price	Safety Output Type	Monitoring Output Type	Head Type	IP Rating	Cable Entry	Body Material	Drawing	
SDM2K10W02	\$;;5_]!:	(2) N.C.	-	90-degree adjustable	IP66	(3) 1/2in NPT	Zinc alloy	PDF	
SDM2K10X11	\$;5_]?:	(1) N.C.	(1) N.O.	90-degree adjustable	IP66	(3) 1/2in NPT	Zinc alloy	PDF	
SDM2K80W02	\$;5_]_:	(2) N.C.	-	360-degree adjustable	IP66	(3) 1/2in NPT	Zinc alloy	PDF	
<u>SDM2K80X11</u>	\$;5_]#:	(1) N.C.	(1) N.O.	360-degree adjustable	IP66	(3) 1/2in NPT	Zinc alloy	PDF	
<u>SP2K10W02</u>	\$;5_[3:	(2) N.C.	-	90-degree adjustable	IP65	(1) PG11 with 1/2in NPT adapter	Thermoplastic	PDF	
<u>SP2K10X11</u>	\$;5_[4:	(1) N.C.	(1) N.O.	90-degree adjustable	IP65	(1) PG11 with 1/2in NPT adapter	Thermoplastic	PDF	
<u>SP2K80W02</u>	\$;5_[1:	(2) N.C.	-	360-degree adjustable	IP65	(1) PG11 with 1/2in NPT adapter	Thermoplastic	PDF	
<u>SP2K80X11</u>	\$;5_[2:	(1) N.C.	(1) N.O.	360-degree adjustable	IP65	(1) PG11 with 1/2in NPT adapter	Thermoplastic	PDF	

Note: Purchase actuating tongue (key) separately

Safety Tongue Switch Key Selection Guide							
Part Number	Price	Angle	Hole Spacing	Material	Fits		
KEY3	\$;5_]9:	90 degree	22mm	316 stainless steel	Comepi SP2K and SDM2K series safety switches		
KEY4	\$;5_]a:	straight	22mm	316 stainless steel	Comepi SP2K and SDM2K series safety switches		
KEY5	\$;5_]b:	90 degree	13mm	316 stainless steel	Comepi SP2K and SDM2K series safety switches		
KEY6	\$;5_]c:	straight	13mm	316 stainless steel	Comepi SP2K and SDM2K series safety switches		
KEY7	\$;5_]d:	90 degree	15mm	316 stainless steel	Comepi SP2K and SDM2K series safety switches		
KEY8	\$;5_]e:	straight	15mm	316 stainless steel	Comepi SP2K and SDM2K series safety switches		
KEY9	\$;;5_]f:	flexible	40mm	316 stainless steel	Comepi SP2K and SDM2K series safety switches		



Comepi Safety Tongue Switches

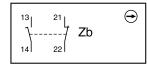


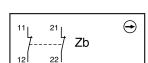
Contacts Configuration Charts

Chart 1

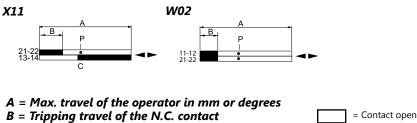
Chart 2

X11 Slow action break before make 1NO+1NC W02 Simultaneous slow action 2NC





Bar Charts For Tongue (Key) Interlock Switches



C = Tripping travel of the N.O. contact

P = *Point from which positive opening is assured*

Dout Souico	Contact Configuration	Displacement Values mm[in]				
Part Series		A	В	C	Р	
SDM2K10 SDM2K80	X11	21.5 [0.85]	2.7 [0.11]	3.8 [0.15]	4.1 [0.16]	
SP2K10 SP2K80	W02	21.5 [0.85]	3.5 [0.14]	-	4.6 [0.18]	

= Contact closed

1-800-633-0405 Comepi Safety Switches



General Specifications								
		SBM	SCM	SDM	SP2			
Environmental								
Degree of Protection		IP66 IP66 IP66		IP66	IP65			
Temperature Range		-30° to 80°C [-22° to 176°F] Minimum temperatures assume that the atmosphere is free of moisture, which could cause moving parts to freeze up.						
Rated Insulation Volta	age	500V						
Pollution Degree		Degree 3						
		Mechanic	cal Ratings					
Mechanical Life		Cable Pull: 500,000 operations Interlock: 1,000,000 operations						
B10d		Cable Pull: 1,000,000 operations Interlock: 2,000,000 operations						
Enclosure Material		Die-cast aluminum Die-cast aluminum Zinc alloy		Zinc alloy	Fiberglass reinforced plastic V0 class (UL94)			
		Contact Bl	ocks Rating					
Positive Opening		Yes						
	AC15	24VAC = 10A 120VAC = 6A 400VAC = 4A						
Electrical Ratings	DC13	24VDC = 6A 125VDC = 0.55 A 250VDC = 0.4 A						
Maximum Switching	Frequency	one cycle per second						
Short Circuit Protecti	on	Cartridge fuses, general purpose, gl 10A-500V 10.3x38 1 100KA						
Contact Resistance		25 mΩ						
Recommended Minim	num Operating Speed	500 mm per minute (applies only to slow-action contacts)						
Terminals Marking		According to IEC 60947-5-1						
Wiring Connections		2.08 mm ² (14AWG) to 0.82 mm ² (18AWG)						
Terminal Max Tighten	ning Torque	0.8 N·m						
Wiring Terminal Type		Captive screw with self-lifting pressure plate						
		Tools	Needed					
Phillips screwdriver,	#1 #2 / Hex wrench, 10r	nm						

Safety Products



Warning: Safety products sold by AutomationDirect are Safety components only. The purchaser/installer is solely responsible for the application of these components and ensuring all necessary steps have been taken to assure each application and use meets all performance and applicable safety requirements and/or local, national and/or international safety codes as required by the application. AutomationDirect cannot certify that our products, used solely or in conjunction with other AutomationDirect or other vendors' products, will assure safety for any application. Any person using or applying any products sold by AutomationDirect is responsible for learning the safety requirements for their individual application and applying them, and therefore assumes all risks, and accepts full and complete responsibility, for the selection and suitability of the product for their respective application.

AutomationDirect does not provide design or consulting services, and cannot advise whether any specific application or use of our products would ensure compliance with the safety requirements for any application.