C-more Micro EA1 Series Selection Guide

C-more Micro EA1 Series Panels			
Part Number		Description Price	
<u>EA1-S3ML</u>		C-more Micro EA1 series touch screen HMI, 3in monochrome STN LCD, analog resistive, 128 x 64 pixel, LED backlight, (1) serial port.	Retired
EA1-S3ML-N	Non- Touch	C-more Micro EA1 series HMI, 3in monochrome STN LCD, 128 x 64 pixel, LED backlight, (1) serial port.	Retired
<u>EA1-S3MLW</u>		C-more Micro EA1 series touch screen HMI, 3in monochrome STN LCD, analog resistive, 128 x 64 pixel, high-contrast white LED backlight, (1) serial port.	\$326.00
<u>EA1-S3MLW-N</u>	Non- Touch	C-more Micro EA1 series HMI, 3in monochrome STN LCD, 128 x 64 pixel, high- contrast white LED backlight, (1) serial port.	Retired

Part Number	Panel Software / Firmware Version Required	
EA1-S3ML	1.0 or later	
EA1-S3MLW	1 E es lates	
EA1-S3MLW-N	- 1.5 or later	

C-more Micro EA1 Series Selection Guide

C-more Micro EA1 Series Panels Programming Software & Programming Cable			
Part Number	-	Description Price	
<u>EA-MG-PGMSW</u>	C-more-	<i>C-more</i> Micro Windows programming software, USB or free download. For use with <i>C-more</i> Micro panels. Requires USB port connection from PC to <i>C-more</i> Micro panel.	\$31.50
EA-MG-PGM-CBL		AutomationDirect programming cable assembly, USB A to 6-pin RJ12, 6ft cable length. For use with <i>C-more</i> Micro panels, CLICK CPUs, Do-more H2 series CPUs, and DirectLOGIC CPUs.	\$71.50

C-more Micro EA1 Series Panel Accessories			
Part Number		Description	Price
EA-COMCON-3		<i>C-more</i> DSUB port adapter, 15-pin male to 6-pole RS-422/485 terminal block, right angle cable entry. For use with <i>C-more</i> Micro EA1 series 4in and 6in HMIs, <i>C-more</i> Micro EA3 series 3in, 4in, and 6in HMIs, <i>C-more</i> EA9 6in and 7in HMIs and <i>C-more</i> CM5 series 4in HMI.	\$59.50
EA-COMCON-3A	A STATE OF THE STA	<i>C-more</i> Micro DSUB port adapter, 15-pin male to 6-pole RS-422/485 terminal block, straight cable entry. For use with <i>C-more</i> Micro EA1 3in with EA1-MG-SP1, EA3 8in and 10in HMIs, <i>C-more</i> EA9 8in, 10in, 12in and 15in and CM5 7in, 10in, 12in, 15in and 22in HMIs.	\$30.50
EA-MG-COV-CL		C-more screen protector, clear, 3in. Package of 5. For use with C-more Micro 3in HMIs.	\$51.00
<u>EA-4-COV2</u>		<i>C-more</i> Micro screen protector, non-glare, 4in. Package of 3. For use with <i>C-more</i> Micro EA1-T4CL 4in HMIs.	Retired
<u>EA-6-COV2</u>		C-more screen protector, non-glare, 6in. Package of 3. For use with C-more and C-more Micro 6in HMIs.	\$53.50



For a list of supported protocols and cabling options refer to the 3-inch *C-more* Micro Protocols and cabling chart starting on page tCMM-12

1-800-633-0405 C-more Micro 3-inch EA1 STN Touch Panel

Model EA1-S3ML C-more 3-inch Micro touch panel has a 3.1-inch STN LCD monochrome display and five selectable LED-driven backlight colors: Green, Red, Amber, Yellow and Lime. It features a 128 x 64 pixel display, and five user-defined function keys each with a user-defined red LED indicator. The panel can display up to 10 lines by 32 characters of static text and up to 10 lines by 21 characters of dynamic text with embedded variables and phrases mixed with graphics. It is rated UL for use on a flat surface of Type 1, 4X enclosure (for indoor use only). This Micro panel can receive power from the serial communications port of most AutomationDirect PLCs.

Part No. EA1-S3ML



Retired

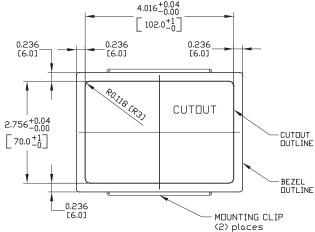
Features

- Touch screen display
- Free downloadable programming software
- 128 x 64 pixel display with up to 10 lines by 32 characters of text and graphics
- Up to 10 lines by 21 characters of dynamic text with embedded variables and phrases mixed with graphics
- 5 programmable function keys can change with every screen. Can increment / decrement values, trigger recipes, view index of screens.
- 5-Color LED backlight for longer lifetime; Green, Red, Amber, Yellow and Lime
- 2 optional snap-on keypad bezels
- 768 KB memory
- Panel is powered from PLC comm port when using select AutomationDirect PLCs.Use optional DC power adapter and serial port modules if needed for other controllers (RS-232/422/485)
- Built in Alarm Control setup that activates beep, backlight flash, customized alarm banner, and LED blinking
- 0 to 50 °C (32 to 122 °F) operating temperature range (IEC 60068-2-14)
- NEMA 4/4X, IP65 compliant when mounted correctly, indoor use only
- UL, cUL & CE agency approvals
- 2-year warranty from date of purchase



NOTE: Don't forget the optional keypad bezels, DC power adapter and serial port with DC power adapter shown in the Accessories.

Panel Cutout



Function	Available
Ethernet	No
USB Programming Port	No
Serial RJ12 Port	Yes

Π

Dimensions

RS232

3.228

[82.0]

2.716 🛙

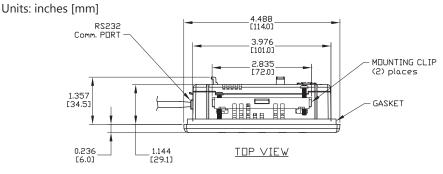
LEFT VIEW

[69.0]

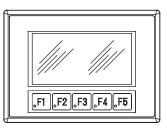
COMM. PORT

3.409

[86.6]

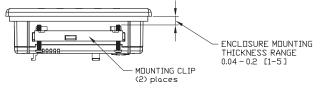


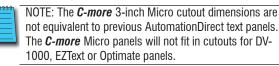
C-more Micro-Graphic Panel



FRONT VIEW

Panel Thickness





1-800-633-0405 C-more Micro 3-inch EA1 STN Touch Panel

Model EA1-S3MLW C-more 3-inch Micro touch panel has a 3.1-inch STN LCD monochrome display and five selectable LED-driven backlight colors: White, Pink1, Pink2, Pink3 and Red. It features a 128 x 64 pixel display, and five user-defined function keys each with a user-defined red LED indicator. The panel can display up to 10 lines by 32 characters of static text and up to 10 lines by 21 characters of dynamic text with embedded variables and phrases mixed with graphics. It is rated UL for use on a flat surface of Type 1, 4X enclosure (for indoor use only). This Micro panel can receive power from the serial communications port of most AutomationDirect PLCs.

Part No. EA1-S3MLW



\$326.00

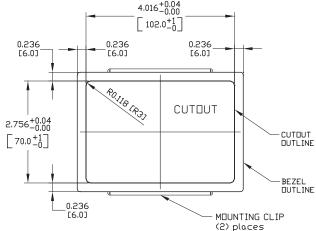
Features

- Touch screen display
- Free downloadable programming software
- 128 x 64 pixel display with up to 10 lines by 32 characters of text and graphics
- Up to 10 lines by 21 characters of dynamic text with embedded variables and phrases mixed with graphics
- 5 programmable function keys can change with every screen. Can increment / decrement values, trigger recipes, view index of screens.
- 5-Color LED backlight for longer lifetime; White, Pink1, Pink2, Pink3 and Red
- 2 optional snap-on keypad bezels
- 768 KB memory
- Panel is powered from PLC comm port when using select AutomationDirect PLCs.Use optional DC power adapter and serial port modules if needed for other controllers (RS-232/422/485)
- Built-in Alarm Control setup that activates beep, backlight flash, customized alarm banner, and LED blinking
- 0 to 50 °C (32 to 122 °F) operating temperature range (IEC 60068-2-14)
- NEMA 4/4X, IP65 compliant when mounted correctly, indoor use only
- UL, cUL & CE agency approvals
- · 2-year warranty from date of purchase



NOTE: Don't forget the optional keypad bezels, DC power adapter and serial port with DC power adapter shown in the Accessories.

Panel Cutout



Function	Available
Ethernet	No
USB Programming Port	No
Serial RJ12 Port	Yes

Dimensions

RS232

3.228

[82.0]

3.409

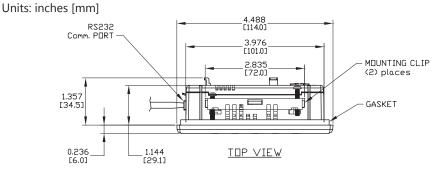
[86.6]

2.716 [69.0]

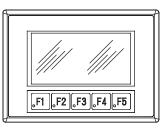
LEFT VIEW

Π

COMM. PORT

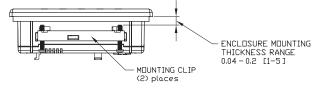


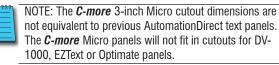
C-more Micro-Graphic Panel



FRONT VIEW

Panel Thickness





1-800-633-0405 For the latest prices, please check AutomationDirect.com.

The *C-more* 3-inch Micro non-touch panel has a 3.1-inch STN LCD monochrome display and five selectable LED-driven backlight colors: Green, Red, Amber, Yellow and Lime. It features a 128 x 64 pixel display, and five user-defined function keys each with a user-defined red LED indicator. The panel can display up to 10 lines by 32 characters of static text and up to 10 lines by 21 characters of dynamic text with embedded variables and phrases mixed with graphics. It is rated UL for use on a flat surface of Type 1, 4X enclosure (for indoor use only). This Micro panel can receive power from the serial communications port of most AutomationDirect PLCs.

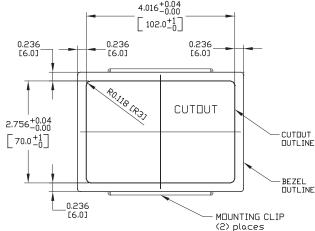
Features

- Free downloadable programming software
- 128 x 64 pixel display with up to 10 lines by 32 characters of text and graphics
- Up to 10 lines by 21 characters of dynamic text with embedded variables and phrases mixed with graphics
- 5 programmable function keys can change with every screen. Can increment / decrement values, trigger recipes, view index of screens.
- 5-Color LED backlight for longer lifetime; Green, Red, Amber, Yellow and Lime
- 2 optional snap-on keypad bezels
- 768 KB memory
- Panel is powered from PLC comm port when using select AutomationDirect PLCs.Use optional DC power adapter and serial port modules if needed for other controllers (RS-232/422/485)
- Built-in Alarm Control setup that activates beep, backlight flash, customized alarm banner, and LED blinking
- 0 to 50 °C (32 to 122 °F) operating temperature range (IEC 60068-2-14)
- NEMA 4/4X, IP65 compliant when mounted correctly, indoor use only
- UL, cUL & CE agency approvals
- 2-year warranty from date of purchase



NOTE: Don't forget the optional keypad bezels, DC power adapter and serial port with DC power adapter shown in the Accessories.

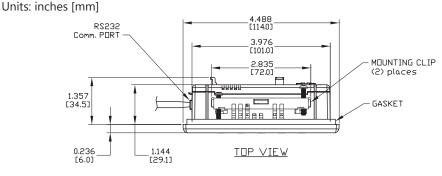
Panel Cutout



Function	Available
Ethernet	No
USB Programming Port	No
Serial RJ12 Port	Yes

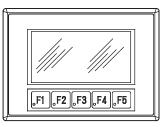






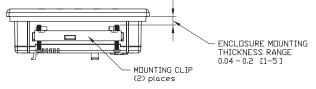
LEFT VIEW

<u>C-more Micro-Graphic Panel</u>



<u>Front view</u>

Panel Thickness



NOTE: The *C-more* 3-inch Micro cutout dimensions are not equivalent to previous AutomationDirect text panels. The *C-more* Micro panels will not fit in cutouts for DV-1000, EZText or Optimate panels.

1-800-633-0405 C-more Micro 3-inch EA1 STN Non-Touch

Model EA1-S3MLW-N C-more 3-inch Micro non-touch panel has a 3.1-inch STN LCD monochrome display and five selectable LED-driven backlight colors including White, PInk1, Pink2, Pink3 and Red. It features a 128 x 64 pixel display, and five user-defined function keys each with a user-defined red LED indicator. The panel can display up to 10 lines by 32 characters of static text and up to 10 lines by 21 characters of dynamic text with embedded variables and phrases mixed with graphics. It is rated UL for use on a flat surface of Type 1, 4X enclosure (for indoor use only). This Micro panel can receive power from the serial communications port of most AutomationDirect PLCs.

Part No. EA1-S3MLW-N



Retired

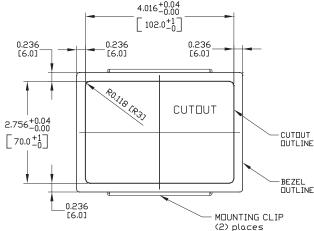
Features

- · Free downloadable programming software
- 128 x 64 pixel display with up to 10 lines by 32 characters of text and graphics
- Up to 10 lines by 21 characters of dynamic text with embedded variables and phrases mixed with graphics
- 5 programmable function keys can change with every screen. Can increment / decrement values, trigger recipes, view index of screens.
- 5-Color LED backlight for longer lifetime; White, Pink1, Pink2, Pink3 and Red
- 2 optional snap-on keypad bezels
- 768 KB memory
- Panel is powered from PLC comm port when using select AutomationDirect PLCs. Use optional DC power adapter and serial port modules if needed for other controllers (RS-232/422/485)
- Built-in Alarm Control setup that activates beep, backlight flash, customized alarm banner, and LED blinking
- 0 to 50 °C (32 to 122 °F) operating temperature range (IEC 60068-2-14)
- NEMA 4/4X, IP65 compliant when mounted correctly, indoor use only
- UL, cUL & CE agency approvals
- 2-year warranty from date of purchase

- /	
/	
	I — I

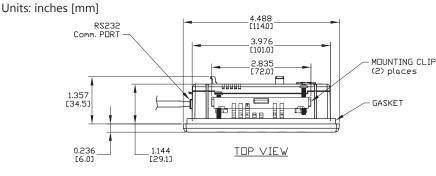
NOTE: Don't forget the optional keypad bezels, DC power adapter and serial port with DC power adapter shown in the Accessories.

Panel Cutout



Function	Available
Ethernet	No
USB Programming Port	No
Serial RJ12 Port	Yes

Dimensions

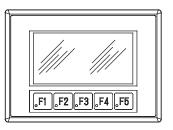


COMM, PORT Γ 3.228 [82.0] 3.409 [86.6] 2.716 [69.0] Π

LEFT VIEW

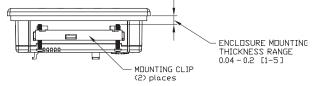
RS232

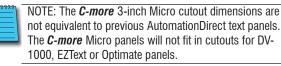
C-more Micro-Graphic Panel



FRONT VIEW

Panel Thickness





1-800-633-0405

C-more Micro 3-inch EA1 Specifications

Model	3-inch STN Micro Panel	3-inch STN Micro Panel
Specification	Touch Screen	Non-Touch Screen
Part Number	EA1-S3ML, EA1-S3MLW	EA1-S3MLW-N
Description	128 x 64 pixel LCD display, five user defined key	pad function buttons, and five user defined LED's
Display		
• Туре	3.1-inch STN monochrome	LCD, graphical characters
Resolution	128 (W) x 6	64 (H) pixel
• Color	2 colors (norr	nal / inverse)
 Viewing Area Size 	2.789" (W) x 1.385" (H) [70.8 mm x 35.2 mm]
Active Area Size	2.670" (W) x 1.259" (H) [67.8 mm x 32.0 mm]
Contrast	Adjusted from the panel's buil	t-in configuration setup menu
Viewing Angle	3, 9 o'clock axis -> 45 degrees 6 o'clock axis -> 45 degrees 12 o'clock axis -> 30 degrees	
Backlight		
• Туре	LE	D
• Color	5 user defined colors: EA1-S3ML, - F EA1-S3MLW, EA1-S3	Red, Green, Amber, Lime, and Yellow MLW-N - White, Pink1, Pink2, Pink3 and Red
User Replaceable	N	0
Touch Screen		
• Туре	Analog touch panel, single touch*	N/A
Operation	51 gram force [0.5 N] maximum	N/A
• Life	Minimum of 1,000,000 cycles	N/A
Features		
User Memory	768	
Number of Screens	Up to 999 – limited by	project memory usage
• Beep (Internal)		95
 Keypad Function Buttons 	Five user defined function key buttons with the ability to customize the label. Minimum of 500,000 cycles	
 Keypad Function Button LEDs 	Each function key button includes a red LED that can be user programmed.	
Serial Communications	Built-in RJ12 serial communications port (RS-232). Optional serial communications port (RS-232, RS-485/422) when using the optional EA-MG-SP1 Serial Port with DC Power Adapter.	
 Expansion Connection 	Yes – used with optional <u>EA-MG-P1</u> DC Power Adapter (discontinued), and <u>EA-MG-SP1</u> Serial Port with DC Power Adapter (discontinued).	
Screen Objects		
• Functional Devices	Pushbutton, Switch, Indicator Button, Indicator Light, Graphic Indicator Light, Numeric Display, Numeric Entry, Inc/Dec Value, Ba Graph, Bitmap Button, Static Bitmap, Dynamic Bitmap, Recipe Button, Static Text, Lookup Text, Dynamic Text, Scroll Text, Screen Change Pushbutton, Screen Selector, Adjust Contrast, Function, Key Configuration Object, Realtime Graph, Line Graph Analog Meter	
Static Shapes	Lines, Rectangles,	
Displayable Fonts	Fixed fonts: 4x6, 6x6, 6x6B, 6x8, 8x16, 8x32, 8x64, 16x16	
	pond to a single touch. If it is touched at multiple points at the	
C-more 3-inch Micro panel specifications c		

1-800-633-0405

C-more Micro 3-inch EA1 Specifications

		-
Model Specification	3-inch STN Micro Panel Touch Screen	3-inch STN Micro Panel Non-Touch Screen
Part Number	EA1-S3ML, EA1-S3MLW	EA1-S3MLW-N
Electrical		
• Input Voltage Range	5.0 VDC (4.75 – 5.25 VDC)	
• Input Power	Supplied through the panel's RJ12 serial communications port connection when used with any AutomationDirect PLC having RJ12 communication port.	
• Power Consumption	1.05W (220m/	A @ 4.75 VDC)
• Recommended Fuse		50 mA, 250 VAC, ADC p/n AGC-25 to a PLC or PC with recommended cable.
• Maximum Inrush Current	1 A for	500 µs
 Acceptable External Power Drop Duration 	Maxim	um 1ms
Environmental*		
• Operating Temperature	0 to 50 °C (32 to 122 °F) Maximum surrounding air temperature rating: 50 °C	
• Storage Temperature	–20 to +60 °C (–4 to +140 °F)	
• Humidity	5–95% RH (non-condensing)	
• Environmental Air	For use in Pollution Degree 2 Environment	
• Vibration	IEC60068-2-6 (Test Fc), 5-9 Hz: 3.5 mm amplitude, 9-150 Hz: 1.0G, sweeping, at a rate of 1 octave/min. (±10%), 10 sweep cycles per axis on each of 3 mutually perpendicular axes	
• Shock	IEC60068-2-27 (Test Ea), 15 G peak, 11ms duration, three shocks in each direction per axis, on 3 mutually perpendicular axes (total of 18 shocks)	
• Noise Immunity	NEMA ICS3-304(EN61131-2) RFI, (145MHz, 440Mhz 10W @ 10cm) Impulse 1000V @ 1μS pulse EN61000-4-2 (ESD), EN61000-4-3 (RFI), EN61000-4-4 (FTB), EN61000-4-5 (Surge) N61000-4-6 (Conducted), EN61000-4-8 (Power frequency magnetic field immunity)	
• Enclosure	For use on a flat surface of Type 1, 4X enclosure (Indoor use only)	
• Agency Approvals	CE (EN61131-2), UL508, CUL Canadian C22.2 No. 142-M95, UL File E157382, CSA File 234884	
Physical		
• Dimensions	4.488" (W) x 3.228" (H) x 1.593" (D)) [114.0 mm x 82.0 mm x 40.5 mm]
• Enclosure Mounting Thickness Range	0.04" – 0.2" [1 – 5 mm]	
• Mounting Clip Screw Torque Range	21 – 28 oz∙in [0.15 – 0.2 N·m]	
 Depth from bezel rear with options Module 	2.295" [5	58.3 mm]
• Weight	5.82 oz.	. (165 g)



NOTE: The environmental specifications for the panels shown above are also applicable for the *C-more* 3" Micro accessories shown later in this section of the catalog.

Supported Protocols / Drivers
Serial - Panel port1
AutomationDirect Productivity Series
AutomationDirect CLICK
AutomationDirect Do-more / BRX*
AutomationDirect K-sequence
AutomationDirect DirectNET
AutomationDirect Modbus
Modicon Modbus RTU
Entivity Modbus RTU
Note: * <u>BX-P-SER2-RJ12</u> is required



For a list of supported protocols and cabling options refer to the 3-inch *C-more* Micro Protocols and cabling chart starting on pagepage tCMM-12

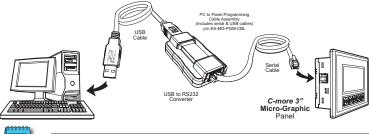
C-more Micro 3-inch EA1 Series Programming Connections C-more STN Micro Programming Connection

Using the *C-more* Micro Programming Software for project development, STN *C-more* Micro panels can be connected to a PC (personal computer) by using <u>EA-MG-PGM-CBL</u>, the USB-to-RS-232 cable assembly.

• Connect the USB programming cable (included) from a USB port type A on the PC to the USB type B port on the converter (included). Next connect the serial programming cable from the

converter's RJ12 port to the panel's RJ12 serial port. The panel receives power from the USB port of the PC that it is connected to through the USB to RS-232 converter assembly.

USB Connectivity




USB to RS-232 Programming Cable Assembly



Part No. <u>EA-MG-PGM-CBL</u> \$71.50

NOTE: <u>EA1-T4CL</u> does NOT use the <u>EA-MG-PGM-CBL</u> assembly. <u>EA1-T4CL</u> panel uses a standard USB A-to-B type cable such as <u>USB-CBL-AB6</u>.

USB to RS-232 Converter Specifications			
Part Number	EA-MG-PGM-CBL		
Hardware			
USB Interface	USB Specification Rev. 1.1 Connector: USB Type B jack to accept USB Type B cable plug		
Serial Interface	RS-232 (EIA-232-E) Connector: RJ12 phone jack 6p to accept RJ12 cable plug		
Baud Rate	115.2 kbps Maximum		
Input Voltage	5 VDC (Supplied thru serial interface cable.)		
Power Consumption	50 mA (Does not include power to panel and/or bezel.)		
Accessory Cables (included)			
USB Cable	USB Type A plug to PC on one end, USB Type B plug to converter on other end, 0.30 m [1 foot] length (* Note)		
Serial Cable	RJ12 phone plug connectors on both ends, 2.0 m [6.56 feet] length (* Note)		
Physical			
Dimensions	2.559" (W) x 1.417" (H) x 0.886" (D) [65.0 mm x 36.0 mm x 22.5 mm]		
Weight	1.06 oz. [30 g]		
Environmental	See Micro panel specifications at the beginning of this catalog section.		
* Note: Maximum cable length for eit	her the USB or serial cable should not exceed 2.0 m [6.56 feet] in length.		

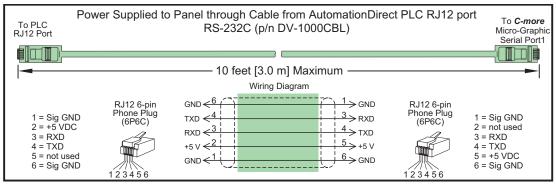


C-more Micro 3-inch EA1 Power Connection Wiring

Providing power to the touch panel

- The *C-more* 3-inch Micro panel is powered during programming from the PC through the USB to RS-232 Programming Cable Assembly, <u>EA-MG-PGM-CBL</u>.
- During operation, the *C-more* Micro panel can be powered from most AutomationDirect PLC's RJ12 serial communications port by using the <u>DV-1000CBL</u> communications cable.

3-inch Panel powered from AutomationDirect PLC via communications cable



For the latest prices, please check AutomationDirect.com.

1-800-633-0405 **C-more Micro 3-inch EA1 PLC Connections**

Cabling requirements

The following cables can be used when connecting the C-more 3-inch Micro panel's built-in RJ12 serial port (Port1) with the Productivity Series, Do-more/BRX*, CLICK, DL05, DL06, DL105, DL205, D3-350 and DL405 CPUs.

- <u>DV-1000CBL</u> connects to Productivity Series, Do-more/BRX* CLICK, DL05, DL06, DL105, DL205, D3-350 and D4-450 phone jack.
- D4-1000CBL connects to all DL405 CPU 15-pin ports.

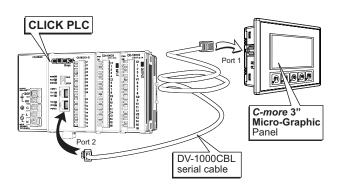
A maximum cable length of 10 feet between the *C-more* Micro panel and the PLC is recommended when powering the panel from the PLC.

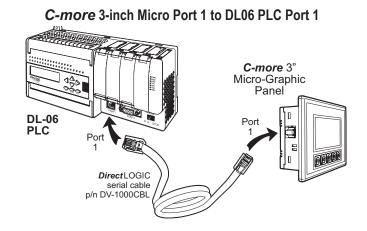
See the Communication Protocols & Cabling Charts in this catalog section for details on the selection of various controllers, protocols, and connectivity.

Drivers for your Controller

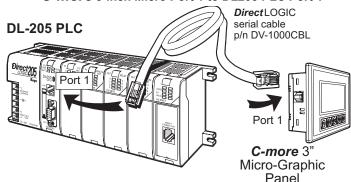
- AutomationDirect Productivity Series
- AutomationDirect Do-more/BRX*
- AutomationDirect CLICK (Modbus)
- DirectLOGIC K-sequence, DirectLOGIC DirectNET, DirectLOGIC Modbus (Koyo Addressing)
- Modbus RTU
- Allen Bradley DF1 Full Duplex, Allen Bradley DF1 Half Duplex, Allen Bradley PLC5 DF1, AB DH485
- Omron Host Link (C200 Adapter, C500) Omron FINS serial (CJ1, CS1)
- GE SNPX (90/30, 90/70, Micro 90, VersaMax Micro)
- Mitsubishi Melsec FX
- Siemens PPI
- Entivity Modbus RTU
- AutomationDirect GS Drives
- AutomationDirect SOLO Temperature Controllers
- Mitsubishi Q/QnA
 - * BX-P-SER2-RJ12 is required

C-more 3-inch Micro Port 1 to CLICK PLC Port 2









C-more Micro 3-inch EA1 Communication Protocols & Cabling Chart

	PLC		C-more 3-inch Mid	cro Panel.
Family	CPU	Port & Type	Panel to PLC Cabling Components Required for PLC Port Pc Powered with 5 VDC from the conr	owered
			Using panel's RJ1	•
			Protocol(s) Supported	Components & Network Type
	all versions	Port 1 RJ12 - 6 pin		DV-1000CBL RS-232
CLICK		Port 2 RJ12 - 6 pin	AutomationDirect Modbus (CLICK)	K9-232
	Analog CPU's	Port 3 Terminal block - 3-pin		N/A
Productivity Series		RS-232 RJ12 - 6 pin	AutomationDirect	DV-1000CBL RS-232
	all versions	RS-485 Port Term block 3-pin	Productivity Serial	N/A
Do-more	all versions	Port 2 RJ12 - 6 pin	AutomationDirect Do-more Serial	DV-1000CBL RS-232
BRX	all versions	RS-232 POM module BX-P-SER2-RJ12	AutomationDirect	DV-1000CBL RS-232
		RS-485 Port Term block 3-pin	Do-more Serial	N/A
DirectLOGIC DL05 see D0-DCM under	all versions	Port 1 RJ12 - 6 pin Port 2	K-sequence, <i>Direct</i> NET,	DV-1000CBL RS-232
DL06)		RJ12 - 6 pin	Modbus RTU	
		Port 1 RJ12 - 6 pin	K-sequence,	DV-1000CBL RS-232
DirectLOGIC	all versions	Port 2 DB15HD (female)	<i>Direct</i> NET, Modbus RTU	DV-1000CBL + FA-15HD RS-232
DL06	D0-DCM	Port 1 RJ12 - 6 pin Port 2 DB15HD (female)	K-sequence, <i>Direct</i> NET, Modbus RTU	DV-1000CBL RS-232 DV-1000CBL + FA-15HD RS-232
DirectLOGIC DL105	all versions	Port 1 RJ12 - 6 pin	K-sequence	DV-1000CBL RS-232

C-more Micro 3-inch EA1 Communication Protocols & Cabling Chart (cont'd)

	PLC		C-more 3-inch	Micro Panel.
Family	CPU	Port & Type	Panel to PLC Cabling Components Required PLC Port Powered with 5 VDC from the	Powered
			Using panel's	
			Protocol(s) Supported	Components & Network Type
	D2-230	Port 1 RJ12 - 6 pin	K-sequence	DV-1000CBL RS-232
	D2-240	Port 1 RJ12 - 6 pin	K-sequence	DV-1000CBL
	02 240	Port 2 RJ12 - 6 pin	K-sequence, <i>Direct</i> NET	RS-232
	D0.050.4	Port 1 RJ12 - 6 pin	K-sequence,	DV-1000CBL RS-232
DirectLOGIC DL205	D2-250-1	Port 2 DB15HD (female)	<i>Direct</i> NET, Modbus RTU	DV-1000CBL + FA-15HD RS-232
DL205	D2-260	Port 1 RJ12 - 6 pin Port 2 DB15HD (female)	K-sequence, <i>Direct</i> NET, Modbus RTU	DV-1000CBL RS-232 DV-1000CBL + FA-15HD RS-232
	D2-DCM	Port 1 DB 25 pin (female)	K-sequence, <i>Direct</i> NET, Modbus RTU	See Note RS-232
	WINPLC	Port 1 RJ12 - 6 pin	Modbus RTU	DV-1000CBL RS-232
	D3-330 or	D3-232-DCU DB 25 pin (female)	N/A	
	D3-340	D3-422-DCU DB 25 pin (female)	N/	A
	D3-340	Port 1 RJ11 - 4 pin	N/	A
DirectLOGIC DL305		Port 2 RJ11 - 4 pin	N/A	
	D3 350	Port 1 RJ12 - 6 pin	K-sequence, Direct NET	DV-1000CBL RS-232
D	D3-350	Port 2 DB 25 pin (female)	N/	A
	D3-DCM D3-350 only	Port 1 DB 25 pin (female)	K-sequence, <i>Direct</i> NET, Modbus RTU	See Note RS-232

Note: See the *C-more* Micro Hardware User Manual, Chapter 6: PLC Communications, for wiring diagrams that the user can use to construct their own cables. Available for download at www.automationdirect.com. PLC Compatibility & Connection Chart continued on next page.

C-more Micro 3-inch EA1 Communication Protocols & Cabling Chart (cont'd)

	PLC		C-more 3-inc	h Micro Panel.
		Port & Type	Panel to PLC Cabling Components Requir	ed for Specific Port and Protocol being used.
Family	CPU			t Powered e connected PLC's comm. port.
			Using panel	's RJ12 port 1
			Protocol(s) Supported	Components & Network Type
	D4-430	Port 0 DB 15 pin (female)	K-sequence	D4-1000CBL or DV-1000CBL & FA-CABKIT RS-232
		Port 1 DB 25 pin (female)	١	N/A
	D4-440	Port 0 DB 15 pin (female)	K-sequence	D4-1000CBL or DV-1000CBL & FA-CABKIT RS-232
DirectLOGIC		Port 1 DB 25 pin (female)	N/A	
DL405		Port 0 DB 15 pin (female)	K-sequence	D4-1000CBL or DV-1000CBL & FA-CABKIT RS-232
	D4-450 / D4-454	Port 1 DB 25 pin (female)	١	N/A
		Port 2 RJ12 - 6 pin Port 3	K-sequence, <i>Direct</i> NET	DV-1000CBL RS-232
		DB 25 pin (female)	1	N/A
-	D4-DCM	Port 1 DB 25 pin (female)	K-sequence, Direct NET, Modbus RTU	See Note RS-232
SOLO	N/A	Data +/- terminals	١	N/A
GS Drives	N/A	RS-485 Interface	١	N/A

Note: See the *C-more* Micro Hardware User Manual, Chapter 6: PLC Communications, for wiring diagrams that the user can use to construct their own cables. Available for download at www.automationdirect.com. PLC Compatibility & Connection Chart continued on next page.

C-more Micro 3-inch EA1 Communication Protocols & Cabling Chart (cont'd)

	PLC		C-more 3-inc	ch Micro Panel.
				ed for Specific Port and Protocol being used.
Family	CPU	Port & Type	PLC Port Powered with 5 VDC from the Using panel Protocol(s)	t Powered e connected PLC's comm. port. I's RJ12 port 1 Components & Network Type
Allen-Bradley MicroLogix	1000, 1100, 1200, 1400, 1500	8-pin mini-din port RJ45 8-pin phone plug	Supported	
Allen-Bradley	5/03, 5/04, 5/05	9-pin D-sub port		
SLC500	5/01, 5/02, 5/03	RJ45 8-pin phone plug		
Allen-Bradley ControlLogix	all	9-pin D-sub port		
Allen-Bradley CompactLogix	all	9-pin D-sub port		
Allen-Bradley FlexLogix	all	9-pin D-sub port		
Allen-Bradley	all	25-pin D-sub port		
PLC5		RJ45 8-pin phone plug	plug	
	90/30	15-pin D-sub port		
GE	Micro 90,	RJ45 Port 1		
	VersaMax Micro	15-pin D-sub port Port 2	١	N/A
	Melsec	25-pin D-sub port		
Mitsubishi	FX Series	8-pin mini-din port		
misubisiii	Q / QnA	9-pin D-sub port		
		6-pin mini-din port		
	C200 (Adapter), C500	25-pin D-sub port		
Omron	CJ1, CS1, CQM1, CPM1, CPM2, C200	9-pin D-sub port		
Modicon	C200 984 CPU, Quantum 113 CPU, AEG Modicon Micro Series 110 CPU	varies		
Siemens	S7-200 CPU	9-pin D-sub port 0 or 1		

1-800-633-0405 **C-more Micro 3-inch EA1 Communication Cables and Cable Kits**

Cable Description	Cable Part Number	Price
Cables for direct connect to panel's serial Port1 (Panel powered from PLC's serial port.)		
AutomationDirect communication cable, 6-pin RJ12 to 6-pin RJ12, 2m/6.6ft cable length. For use with DV-1000 or <i>C-more</i> Micro panels and AutomationDirect PLCs with an RJ12 port.	<u>DV-1000CBL</u>	\$32.50
AutomationDirect communication cable, 6-pin RJ12 to 15-pin male D-sub, shielded, 2m/6.6ft cable length. For use with DV-1000 or C-more Micro panels and any DL405 CPU.	<u>D4-1000CBL</u>	\$32.50
<i>Direct</i> LOGIC DL06 connector, 15-pin D-sub HD15 male to RJ12 female. For use with DL06 CPUs and DL205 D2-250, D2-250-1, D2-260 and D2-262 CPUs.	<u>FA-15HD</u>	\$21.00
<i>Direct</i> LOGIC universal cable kit, for use with all DirectLOGIC PLCs with RS-232 ports.	<u>FA-CABKIT</u>	\$71.00



FA-CABKIT

1-800-633-0405 **C-more Micro 3-inch EA1 Panel Accessories**

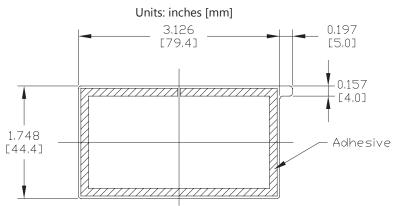
Clear Screen Overlay

Optional clear screen overlay used to protect **C-more** 3-inch Micro displays from minor scratches and wear. Package contains 5 clear screen overlays.

Part No. EA-MG-COV-CL



Dimensions



1-800-633-0405

C-more Micro 3-inch EA1 Replacement Parts

The optional replacement parts can be used to replace damaged, worn or lost *C-more* 3-inch Micro panel components.

Replacement parts at a glance:

Part Number	Description	Price
<u>EA-MG-S3ML-BRK</u>	C-more Micro panel mounting brackets, replacement. Package of 2. For use with C-more Micro 3in and EA3- T4CL HMIs.	\$25.00
EA-MG-BZ1-BRK	<i>C-more</i> Micro panel mounting brackets, replacement. Package of 2. For use with <i>C-more</i> Micro bezel EA-MG-BZ1.	Retired
EA-MG-BZ2-BRK	C-more Micro panel mounting brackets, replacement. Package of 8. For use with C-more Micro 4in and 6in panels, all 6in bezels, and 3in bezel EA-MG-BZ2.	\$26.00
EA-MG-DC-CON	C-more Micro DC 3-terminal power connector, replacement. Package of 5. For use with all C-more Micro 4in, 6in, 8in and 10in panels, and power adapters EA-MG-P1 and EA-MG-SP1.	\$20.50
<u>EA-MG-S3ML-GSK</u>	C-more Micro panel mounting gasket, replacement. For use with C-more Micro EA1 series 3in HMIs.	\$17.50
EA-MG-S3ML-FKL	C-more Micro function key label insert, replacement. Package of 10. For use with C-more Micro 3in HMIs. (5) blank labels and (5) landscape F1-F5 label included.	\$32.00

Panel Mounting Clips Part No. <u>EA-MG-S3ML-BRK</u>



(pk of 2)

Keypad Bezel 2 Mounting Clips Part No. <u>EA-MG-BZ2-BRK</u>



(pk of 8)


DC Power Connector Part No. EA-MG-DC-CON



3-inch Panel Gasket Part No. <u>EA-MG-S3ML-GSK</u>



3-inch Panel Function Keys Label Inserts Part No. EA-MG-S3ML-FKL



(pk of 10 - 5 blank, 5 F1-F5)

1-800-633-0405 *C-more* Micro 4-inch EA1 Replacement Parts

The optional replacement parts can be used to replace damaged, worn or lost EA1-T4CL components.

Replacement parts at a glance:

Part Number	Description	Price
<u>EA-MG-BZ2-BRK</u>	C-more Micro panel mounting brackets, replacement. Package of 8. For use with C-more Micro 4in and 6in panels, all 6in bezels, and 3in bezel EA-MG-BZ2.	\$26.00
EA-MG-DC-CON	<i>C-more</i> Micro DC 3-terminal power connector, replacement. Package of 5. For use with all <i>C-more</i> Micro 4in, 6in, 8in and 10in panels, and power adapters EA-MG-P1 and EA-MG-SP1.	\$20.50
<u>EA-MG4-FKL</u>	C-more Micro function key label insert, replacement. Package of 4. For use with C-more Micro EA1-T4CL 4in HMIs. (3) blank label inserts and (1) landscape F1-F5 label insert included.	Retired

Panel Mounting Clips Part No. <u>EA-MG-BZ2-BRK</u>



(pk of 8)

DC Power Connector Part No. <u>EA-MG-DC-CON</u>



(pk of 5)

1-800-633-0405 **C-more** Micro EA3 Series Selection Guide

	C-more Micro EA3 Series Panels			
Part Number		Description	Price	
<u>EA3-S3ML-RN</u>		C-more Micro EA3 series HMI, 3in monochrome STN LCD, 128 x 64 pixel, LED backlight, (1) serial port.	\$184.00	
<u>EA3-S3ML-R</u>		C-more Micro EA3 series touch screen HMI, 3in monochrome STN LCD, analog resistive, 128 x 64 pixel, LED backlight, (1) serial port.	\$229.00	
<u>EA3-S3ML</u>		C-more Micro EA3 series touch screen HMI, 3in monochrome STN LCD, analog resistive, 128 x 64 pixel, LED backlight, (2) serial, (1) Ethernet and (1) microB-USB ports.	\$342.00	
<u>EA3-T4CL</u>		C-more Micro EA3 series touch screen HMI, 4in color TFT LCD, analog resistive, widescreen, 480 x 272 pixel, WQVGA, LED backlight, (2) serial, (1) Ethernet and (1) microB-USB ports.	\$393.00	
<u>EA3-T6CL</u>		<i>C-more</i> Micro EA3 series touch screen HMI, 6in color TFT LCD, analog resistive, 320 x 240 pixel, QVGA, LED backlight, (2) serial and (1) USB B ports.	\$472.00	

Part Number	Panel Software / Firmware Version Required
EA3-S3ML-RN	4.30 or later
EA3-S3ML-R	4.30 or later
EA3-S3ML	4.20 or later
EA3-T4CL	4.20 or later
EA3-T6CL	3.6 or later

1-800-633-0405

C-more Micro EA3 Series Selection Guide

	C-more Micro Programming Software			
Part Number		Description	Price	
<u>EA-MG-PGMSW</u>		C-more Micro Windows programming software, USB or free download. For use with C-more Micro panels. Requires USB port connection from PC to C-more Micro panel.	\$31.50	
EA-MG-PGM-CBL		AutomationDirect programming cable assembly, USB A to 6-pin RJ12, 6ft cable length. For use with <i>C-more</i> Micro panels, CLICK CPUs, Do-more H2 series CPUs, and DirectLOGIC CPUs.	\$71.50	
USB-CBL-AB3		AutomationDirect programming cable, USB A to USB B, 3ft cable length. For use with <i>C-more</i> HMIs, Do-more and Productivity series CPUs and most USB devices.	\$12.00	
USB-CBL-AB6		AutomationDirect programming cable, USB A to USB B, 6ft cable length. For use with C-more HMIs, Do-more and Productivity series CPUs and most USB devices.	\$16.00	
USB-CBL-AB10		AutomationDirect programming cable, USB A to USB B, 10ft cable length. For use with C-more HMIs, Do-more and Productivity series CPUs and most USB devices.	\$36.50	
USB-CBL-AB15		AutomationDirect programming cable, USB A to USB B, 15ft cable length. For use with <i>C-more</i> HMIs, Do-more and Productivity series CPUs and most USB devices.	\$42.50	
<u>USB-CBL-AMICB6</u>	\bigcirc	AutomationDirect programming cable, USB A to microB-USB, 6ft cable length. For use with Productivity1000 and Productivity2000 CPUs and most USB devices.	\$5.75	

C-more Micro EA3 Series Panel Accessories			
Part Number		Description	Price
<u>EA-ECOM</u>		C-more communication expansion module, (1) RJ45 10/100 Mbps Ethernet port. For use with C-more Micro EA3 series 6in, 8in and 10in panels and all C-more HMIs except CM5 series and -R models.	\$105.00
<u>EA-ADPTR-4</u>		<i>C-more</i> DSUB port adapter, 15-pin male to 15-pin female, right angle cable entry. For use with <i>C-more</i> Micro EA1 series 4in and 6in HMIs, <i>C-more</i> Micro EA3 series 3in, 4in, and 6in HMIs, <i>C-more</i> EA9 6in and 7in HMIs.	\$56.00
EA-COMCON-3		C-more DSUB port adapter, 15-pin male to 6-pole RS-422/485 terminal block, right angle cable entry. For use with C-more Micro EA1 series 4in and 6in HMIs, C-more Micro EA3 series 3in, 4in, and 6in HMIs, C-more EA9 6in and 7in HMIs and C-more CM5 series 4in HMI.	\$59.50
<u>EA-COMCON-3A</u>	A CONTRACTOR OF THE OWNER	<i>C-more</i> Micro DSUB port adapter, 15-pin male to 6-pole RS-422/485 terminal block, straight cable entry. For use with <i>C-more</i> Micro EA1 3in with EA1-MG-SP1, EA3 8in and 10in HMIs, <i>C-more</i> EA9 8in, 10in, 12in and 15in and CM5 7in, 10in, 12in, 15in and 22in HMIs.	\$30.50
EA-MG-COV-CL		C-more screen protector, clear, 3in. Package of 5. For use with C-more Micro 3in HMIs.	\$51.00
<u>EA-4-COV3</u>		C-more Micro screen protector, non-glare, 4in. Package of 3. For use with C-more Micro EA3-T4CL 4in HMIs.	\$49.00
<u>EA-6-COV2</u>		C-more screen protector, non-glare, 6in. Package of 3. For use with C-more and C-more Micro 6in HMIs.	\$53.50
EA-8-COV2		C-more screen protector, non-glare, 8in. Package of 3. For use with C-more and C-more Micro 8in HMIs.	\$57.00
EA-10-COV2		C-more Micro screen protector, non-glare, 10in. Package of 3. For use with C-more EA9- T10CL and C-more Micro EA3-T10CL HMIs.	\$63.50

www.automationdirect.com

Operator Interface

tCMM-21

C-more Micro EA3-S3ML-RN and EA3-S3ML-R Panels Overview

EA3-S3ML-RN

EA3-S3ML-R

	C-more Micro EA3 Series Panels			
Part Number		Description	Price	
<u>EA3-S3ML-RN</u>		C-more Micro EA3 series HMI, 3in monochrome STN LCD, 128 x 64 pixel, LED backlight, (1) serial port.	\$184.00	
<u>EA3-S3ML-R</u>		C-more Micro EA3 series touch screen HMI, 3in monochrome STN LCD, analog resistive, 128 x 64 pixel, LED backlight, (1) serial port.	\$229.00	
	Part Number	Panel Software / Firmware Version Required		

	C-more Micro Programming Software			
Part Number		Description	Price	
<u>EA-MG-PGMSW</u>		C-more Micro Windows programming software, USB or free download. For use with C-more Micro panels. Requires USB port connection from PC to C-more Micro panel.	\$31.50	
EA-MG-PGM-CBL		AutomationDirect programming cable assembly, USB A to 6-pin RJ12, 6ft cable length. For use with <i>C-more</i> Micro panels, CLICK CPUs, Do-more H2 series CPUs, and DirectLOGIC CPUs.	\$71.50	

4.30 or later

	C-more Micro EA3 Series Panel Accessories			
Part Number		Decription	Price	
EA-MG-COV-CL		C-more screen protector, clear, 3in. Package of 5. For use with C-more Micro 3in HMIs.	\$51.00	

1-800-633-0405 C-more Micro 3-inch EA3 Non-Touch Panel

Dimensions

Model EA3-S3ML-RN C-more 3-inch Micro non-touch panel has a 3.1-inch STN LCD monochrome display and twelve selectable LED-driven backlight colors. It features a 128 x 64 pixel display, and five user-defined function keys each with a user-defined red LED indicator. This *C-more* Micro panel is powered through the RJ-12 serial communications port of most AutomationDirect PLC's or from the USB port of a PC using the EA-MG-PGM-CBL programming cable assembly. This panel supports only AutomationDirect PLC protocols and Modbus RTU (master only). (For other controllers consider the EA3-S3ML). The panel is NEMA 1 as shipped but is NEMA 4/4X indoor, when installed correctly with the optional gasket EA-MG-S3ML-GSK (sold separately).



NOTE: EA3-S3ML-RN is NEMA 1 compliant. Add optional gasket EA-MG-S3ML-GSK for NEMA 4/4X compliance (sold separately).

Features

- · Free downloadable programming software
- 128 x 64 pixel display with up to 10 lines by 32 characters of text and graphics
- Up to 10 lines by 21 characters of dynamic text with embedded variables and phrases mixed with graphics
- 5 programmable function keys can change with every screen. Can increment / decrement values, trigger recipes, view index of screens
- 12-Color LED backlight for longer lifetime; Red, Green, Amber, Yellow, Lime, Pink 1, Pink 2, Pink 3, Emerald 1, Emerald 2, Emerald 3 and White
- Optional clear screen overlay
- 1MB memory
- Built-in RJ12 serial communications port
- Built-in Alarm Control setup that activates beep, backlight flash, customized alarm banner, and red LED blinking
- 0 to 50 °C (32 to 122 °F) operating temperature range (IEC 60068-2-14)
- NEMA 1 compliant: NEMA 4/4X, IP65 compliant when mounted correctly with optional gasket (EA-MG-S3ML-GSK sold separately), indoor use only
- UL, cUL & CE agency approvals
- · 2-year warranty from date of purchase

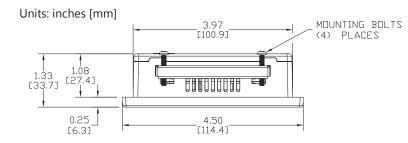
Panel Cutout 4.02 -0.00 [102,0] +1 0.24 [6.2] CUTOUT DUTLINE R0.12 [R3.0] +0.04 2.76 -0.00 [70,0]+1 _n BEZEL CUTOUT DUTLINE 0.24 [6.2]

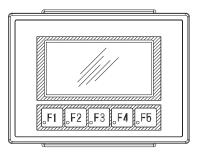
Part No. EA3-S3ML-RN



\$184.00

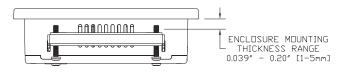
Function	Available
Ethernet	No
USB Programming Port	No
Serial RJ12 Port	Yes
Serial DB15 Port	No







Panel Thickness



C-more Micro 3-inch EA3 Touch Panel

Dimensions

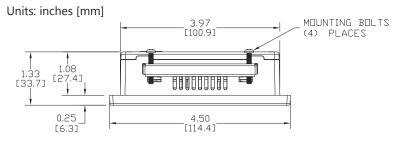
Model <u>EA3-S3ML-R</u> *C-more* 3-inch Micro touch panel has a 3.1-inch STN LCD monochrome display and twelve selectable LED-driven backlight colors. It features a 128 x 64 pixel display, and five user-defined function keys each with a user-defined red LED indicator. This *C-more* Micro panel is powered through the RJ-12 serial communications port of most AutomationDirect PLC's or from the USB port of a PC using the <u>EA-MG-PGM-CBL</u> programming cable assembly. This panel supports only AutomationDirect PLC protocols and Modbus RTU (master only). (For other controllers consider the <u>EA3-S3ML</u>). The panel is NEMA 4/4X indoor when installed correctly.

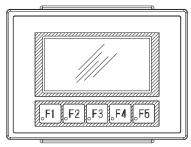
Part No. <u>EA3-S3ML-R</u>

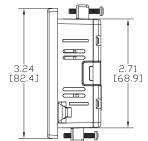


\$229.00

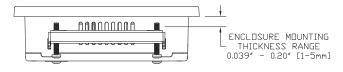
Function	Available
Ethernet	No
USB Programming Port	No
Serial RJ12 Port	Yes
Serial DB15 Port	No







Panel Thickness



Features

• Touch screen display

- Free downloadable programming software
- 128 x 64 pixel display with up to 10 lines by 32 characters of text and graphics
- Up to 10 lines by 21 characters of dynamic text with embedded variables and phrases mixed with graphics
- 5 programmable function keys can change with every screen. Can increment / decrement values, trigger recipes, view index of screens.
- 12-Color LED backlight for longer lifetime; Red, Green, Amber, Yellow, Lime, Pink 1, Pink 2, Pink 3, Emerald 1, Emerald 2, Emerald 3 and White
- Optional clear screen overlay
- 1MB memory
- Built-in RJ12 serial communications port
- Built-in Alarm Control setup that activates beep, backlight flash, customized alarm banner, and red LED blinking
- 0 to 50 °C (32 to 122 °F) operating temperature range (IEC 60068-2-14)
- NEMA 4/4X, IP65 compliant when mounted correctly, indoor use only
- UL, cUL & CE agency approvals
- 2-year warranty from date of purchase

Panel Cutout +0.04 4.02 -0.00 [102.0] +1 0.24 [6.2] CUTOUT DUTLINE R0.12 [R3.0] +0.04 76 -0.00 0.0]+1 - ೧ BEZEL CUTOUT DUTLINE 0.24 [6.2]

C-more Micro <u>EA3-S3ML-RN</u> and <u>EA3-S3ML-R</u> Panels Specifications

E	A3-S3ML-RN and EA3-S3ML-R Speci	fications		
Part Number:	EA3-S3ML-RN	<u>EA3-S3ML-R</u>		
Description:	128 x 64 pixel LCD display Five user defined keypad function buttons with five user defined LED indicators			
Display:				
• Туре	3.1" STN Monochrome with LED Backlight			
Resolution	128 (W) x 6	64 (H) pixel		
• Color	2 colors (norr	nal / inverse)		
• Display Brightness (Reference)	W: Typ. G: Typ. R: Typ.	150 nit		
• Viewing Area Size	2.78" (W) ; 70.7 mm >			
Active Area Size	2.62" (W) x 1 66.52 mm x	.31" (H) mm ; 33.24 mm		
Contrast / Brightness	Adjusted from the panel's buil	t-in configuration setup menu		
 Viewing Angle (Landscape Mode) 	3, 6, 9 o'clock axis -> 45 degrees 12 o'clock axis -> 30 degrees			
Backlight:				
• Туре	LED			
• Color	White, Red, Green (12 colors)			
User Replaceable	No			
Touch Screen:				
•Туре		Analog resistive, single touch*		
Operation	N/A	100 gram force [0.8 N] maximum		
• Life		Minimum of 1,000,000 cycles		
Features:				
User Memory	11	1B		
Number of Screens	Up to 999 – limited by project memory usage			
Beep (Internal)	Ye			
Keypad Function Buttons	Five user defined function key buttons with t Minimum of 5			
 Keypad Function Button LEDs 	Each function key button includes a re	d LED that can be user programmed.		
Programming Port	RJ12	serial		
Serial Communications	RJ12 serial communi	cations port (RS-232)		
Ethernet Communications	N	Α		
Screen Objects				
• Functional Devices	Functional Devices Pushbutton, Switch, Indicator Button, Indicator Light, Graphic Indicator Light, Numeric Display, Numeric Entry, Indicator Light, Graphic Indicator Light, Numeric Display, Numeric Entry, Indicator Light, Graphic Indicator Light, Numeric Display, Numeric Entry, Indicator Light, Graphic Indicator Light, Numeric Display, Numeric Entry, Indicator Light, Graphic Indicator Light, Numeric Display, Numeric Entry, Indicator Light, Graphic Indicator Light, Numeric Display, Numeric Entry, Indicator Light, Graphic Indicator Light, Numeric Display, Numeric Entry, Indicator Light, Graphic Indicator Light, Numeric Display, Numeric Entry, Indicator Light, Graphic Indicator Light, Numeric Display, Numeric Entry, Indicator Light, Graphic Indicator Light, Numeric Display, Numeric Entry, Indicator Light, Graphic Indicator Light, Numeric Display, Numeric Entry, Indicator Light, Graphic Indicator Light, Numeric Display, Numeric Entry, Indicator Light, Graphic Indicator Light, Static Entry, Indicator Light, Graphic Indicator Light, Graphice Indicator Light, Graphic Indicator Light, Graphic Indicator L			
Static Shapes	Lines, Rectangles,	Circles and Frames		
Displayable Fonts	Fixed fonts: 4x6, 6x6, 6x6B, 6x8, 8x16, 8x32, 8x64, 16x16	6, 16x32, 16x64, 32x16, 32x32, 32x64, and Windows fonts		
*Note: The Touchscreen is designed to respon	d to a single touch. If it is touched at multiple points at the s	ame time, an unexpected object may be activated.		
C-more Micro EA3-S3ML-RN and EA3-S3ML-R	panel specifications continued on next page.			

C-more Micro EA3-S3ML-RN and EA3-S3ML-R Panels Specifications

EA3-8	3ML-RN and EA3-S3ML-R Specifica	tions (cont a)	
Part Number:	<u>EA3-S3ML-RN</u>	<u>EA3-S3ML-R</u>	
Electrical:			
Input Power	RJ12 port to any Automa	tionDirect PLC RJ12 port	
Power Consumption	1.05W	(RJ12)	
Maximum Inrush Current	3.5 A fe	or 50µs	
 Acceptable External Power Drop Duration 	Maxim	um 1ms	
Environmental:			
Operating Temperature		32 to 122 °F); it Nb, Thermal Shock)	
Storage Temperature	IEC 60068-2-1 IEC 60068-2-2 (1	(–4 to +140 °F) (Test Ab, Cold) Fest Bb, Dry Heat) it Na, Thermal Shock)	
Humidity	5–95% RH (no	on-condensing)	
• Environmental Air	For use in Pollution Degree 2 enviro	nment, no corrosive gases permitted	
Housing Material	ABS	Plastic	
Gasket Material	Ships without gasket Silicone Rubber		
Overlay Sheet Material	PET		
Vibration	IIEC60068-2-6 (Test Fc)		
Shock	IEC60068-2-27 (Test Ea)		
• Altitude	Up to 2000m (6562ft)		
• Noise Immunity	EN61000- EN61000 EN61000- EN61000- EN61000-4-6	1131-2) 4-2 (ESD), -4-3 (RFI) -4-4 (FTB) 4-5 (Serge) 6 (Conducted) ency magnetic field immunity)	
	(Local Test) RFI, (145MHz, 440Mhz 10W @ 10cm) Impulse 1000V @ 1μs pulse		
• Enclosure	With <u>EA-MG-S3ML-GSK</u> - NEMA 250 type 4/4X indoor use only, UL50 type 4X indoor use only IP-65 indoor use only (Not tested by UL) (When mounted correctly) Without <u>EA-MG-S3ML-GSK</u> - NEMA 250 type 1 indoor use only, UL type 1 indoor use only IP-20 indoor use only (Not tested by UL) (When mounted correctly)		
Agency Approvals	CE (EN61131-2), UL61010, CUL Canadian C22.2, UL E157382, RoHS (2011/65/EU) To obtain the most current agency approval information, see the Agency Approval Checklist section on the specific part number's web page		
Physical			
Enclosure Mounting Thickness Range	0.04" – 0.2	" [1 – 5 mm]	
Mounting Clip Screw Torgue Range	21 – 28 oz∙in [(0.15 – 0.20 Nm]	
• Weight	5.4 oz. (152g)	5.5 oz. (156g)	

C-more Micro EA3-S3ML and EA3-T4CL Panels Overview

C-more Micro EA3 Series Panels			
Part Number		Description	Price
<u>EA3-S3ML</u>		C-more Micro EA3 series touch screen HMI, 3in monochrome STN LCD, analog resistive, 128 x 64 pixel, LED backlight, (2) serial, (1) Ethernet and (1) microB-USB ports.	\$342.00
<u>EA3-T4CL</u>		C-more Micro EA3 series touch screen HMI, 4in color TFT LCD, analog resistive, widescreen, 480 x 272 pixel, WQVGA, LED backlight, (2) serial, (1) Ethernet and (1) microB-USB ports.	\$393.00

Part Number	Panel Software / Firmware Version Required
EA3-S3ML	4.20 or later
EA3-T4CL	4.20 01 Idlei

	C-more Micro Programming Software			
Part Number	Part Number Description		Price	
<u>EA-MG-PGMSW</u>		<i>C-more</i> Micro Windows programming software, USB or free download. For use with <i>C-more</i> Micro panels. Requires USB port connection from PC to <i>C-more</i> Micro panel.	\$31.50	
<u>USB-CBL-AMICB6</u>		AutomationDirect programming cable, USB A to microB-USB, 6ft cable length. For use with Productivity1000 and Productivity2000 CPUs and most USB devices.	\$5.75	

	C-more Micro EA3 Series Panel Accessories			
Part Number		Description	Price	
<u>EA-ADPTR-4</u>		<i>C-more</i> DSUB port adapter, 15-pin male to 15-pin female, right angle cable entry. For use with <i>C-more</i> Micro EA1 series 4in and 6in HMIs, <i>C-more</i> Micro EA3 series 3in, 4in, and 6in HMIs, <i>C-more</i> EA9 6in and 7in HMIs.	\$56.00	
EA-COMCON-3		<i>C-more</i> DSUB port adapter, 15-pin male to 6-pole RS-422/485 terminal block, right angle cable entry. For use with <i>C-more</i> Micro EA1 series 4in and 6in HMIs, <i>C-more</i> Micro EA3 series 3in, 4in, and 6in HMIs, <i>C-more</i> EA9 6in and 7in HMIs and <i>C-more</i> CM5 series 4in HMI.	\$59.50	
EA-MG-COV-CL		C-more screen protector, clear, 3in. Package of 5. For use with C-more Micro 3in HMIs.	\$51.00	
<u>EA-4-COV3</u>		C-more Micro screen protector, non-glare, 4in. Package of 3. For use with C-more Micro EA3-T4CL 4in HMIs.	\$49.00	

1-800-633-0405 C-more Micro 3-inch EA3 Touch Panel

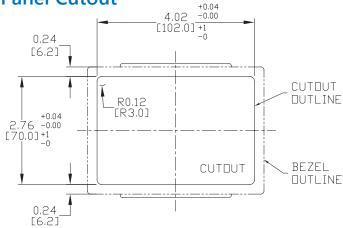
Model EA3-S3ML C-more 3-inch Micro touch panel has a 3.1-inch STN LCD monochrome display and twelve selectable LED-driven backlight colors. It features a 128 x 64 pixel display, and five user-defined function keys each with a user-defined red LED indicator. The EA3-S3ML is powered from a Class 2, 12-24 VDC power supply*. This *C-more* Micro panel can receive power from the serial communications port of most AutomationDirect PLC's or through the USB port when connected to a PC for programming. The panel is NEMA 4/4X indoor when installed correctly.

*NOTE: Recommended DC power supply to power the C-more Micro Panel, AutomationDirect Part No. PSL-24-010.

Features

- Touch screen display
- · Free downloadable programming software
- 128 x 64 pixel display with up to 10 lines by 32 characters of text and graphics
- Up to 10 lines by 21 characters of dynamic text with embedded variables and phrases mixed with graphics
- 5 programmable function keys can change with every screen. Can increment / decrement values, trigger recipes, view index of screens.
- 12-Color LED backlight for longer lifetime; Red, Green, Amber, Yellow, Lime, Pink 1, Pink 2, Pink 3, Emerald 1, Emerald 2, Emerald 3 and White
- Optional clear screen overlay
- 3MB memory
- Built-in USB type Micro-B programming port
- Built-in RJ45 Ethernet Port
- Built-in 15-pin serial communications port
- Built-in RJ12 serial communications port
- Built-in Alarm Control setup that activates beep, backlight flash, customized alarm banner, and red LED blinking
- 0 to 50 °C (32 to 122 °F) operating temperature range (IEC 60068-2-14)
- NEMA 4/4X, IP65 compliant when mounted correctly, indoor use only
- UL, cUL & CE agency approvals
- · 2-year warranty from date of purchase

Panel Cutout



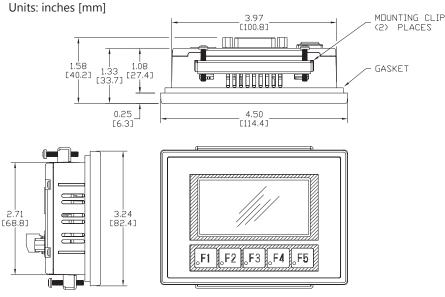
Dimensions



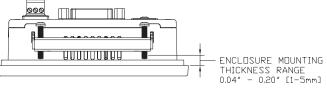


\$342.00

Function	Available
Ethernet	Yes (Built-in)
USB Programming Port	Yes
Serial RJ12 Port	Yes
Serial DB15 Port	No







Operator Interface tCMM-28

1-800-633-0405 C-more Micro 4-inch EA3 Touch Panel

Model EA3-T4CL C-more 4" Micro touch panel has a 4.3-inch TFT LCD 482 x 272 pixel display (WQVGA) and a palette of 32K colors for customizing objects, screen backgrounds and displaying bitmap graphics. EA3-T4CL is powered from a Class 2, 12-24 VDC power supply*. The panel is NEMA 4/4X indoor when installed correctly.



*NOTE: Recommended DC power supply to power the *C-more* Micro Panel, AutomationDirect Part No. PSL-24-010.

Features

- Touch screen display
- Free downloadable programming software
- 482 x 272 pixel display (WQVGA) with up to 40 lines by 80 characters of text and graphics
- 32K colors

0.36

[9.2]

2.76 -0 [70.0] +1 -0.00

0.36

195

+0.04

- · Optional clear screen overlay
- 14MB memory
- Built-in USB type Micro-B programming port
- Built-in RJ45 Ethernet Port
- Built-in 15-pin serial communications port
- Built-in RJ12 serial communications port
- Built-in Alarm Control setup that activates beep, backlight flash, customized alarm banner, and red LED blinking
- 0 to 50 °C (32 to 122 °F) operating temperature range (IEC 60068-2-14)
- NEMA 4/4X, IP65 compliant when mounted correctly, indoor use only
- UL, cUL & CE agency approvals
- · 2-year warranty from date of purchase



Units: inches [mm]



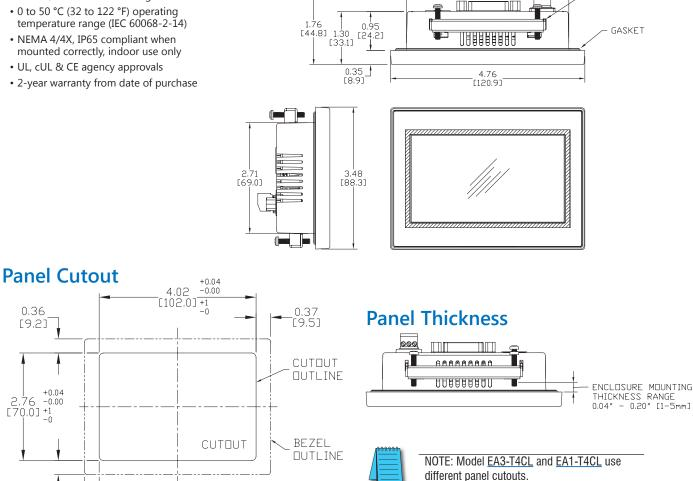


\$393.00

Function	Available
Ethernet	Yes (Built-in)
USB Programming Port	Yes
Serial RJ12 Port	Yes
Serial DB15 Port	No

MOUNTING CLIP

(2) PLACES



_____3.98 [101.0]

www.automationdirect.com

0.37

19.51

C-more Micro <u>EA3-S3ML</u> and <u>EA3-T4CL</u> Panel Specifications

	EA3-S3ML and EA3-T4CL Specifica	tions	
Part Number:	EA3-S3ML	EA3-T4CL	
Description:	128 x 64 pixel LCD display Five user defined keypad function buttons with five user defined LED indicators	480 x 272 pixel LCD display	
Display:			
• Туре	3.1" STN Monochrome with LED Backlight	4.3" TFT Graphical type with LED Backlight	
Resolution	128 (W) x 64 (H) pixel	480 (W) x 272 (H) pixel	
• Color	2 colors (normal / inverse)	32768 colors	
• Display Brightness (Reference)	W: Typ. 150 nit G: Typ. 150 nit R: Typ. 40 nit	370 nits (typ)	
Viewing Area Size	2.78" (W) x 1.53" (H) 70.7 mm x 38.8 mm	3.89" (W) x 2.26" (H) 98.70 mm x 57.50 mm	
Active Area Size	2.62" (W) x 1.31" (H) mm 66.52 mm x 33.24 mm	3.74" (W) x 2.12" (H) mm 95.04 mm x 53.86 mm	
Contrast / Brightness	Adjusted from the panel's buil	t-in configuration setup menu	
 Viewing Angle (Landscape Mode) 	3, 6, 9 o'clock axis -> 45 degrees 12 o'clock axis -> 30 degrees	3, 6, 9, 12 o'clock axis <i>→</i> 80 degrees	
Backlight:			
• Туре	LE	D	
• Color	White, Red, Green (12 colors)	White	
 User Replaceable 	N	0	
Touch Screen:			
•Туре	Analog resistive	e, single touch*	
Operation	100 gram force [0.8 N] maximum	82 gram force [0.98 N] maximum	
• Life	Minimum of 1,000,000 cycles		
Features:			
User Memory	3MB	14MB	
Number of Screens	Up to 999 – limited by		
• Beep (Internal)	Ye	S	
Keypad Function Buttons	Five user defined function key buttons with the ability to customize label with an overlay. Minimum of 500,000 cycles	N/A	
 Keypad Function Button LEDs 	Each function key button includes a red LED that can be user programmed.	N/A	
Programming Port	USB 2.0 Type Micro-B Built-in Ethernet port		
Serial Communications	RJ12 serial communications port (RS-232) 15-pin D-sub serial communications port (RS-232, RS-485 / 422).		
Ethernet Communications			
Screen Objects			
• Functional Devices	Pushbutton, Switch, Indicator Button, Indicator Light, Graphic Indicator Light, Numeric Display, Numeric Entry, Inc/Dec Value, Bar Graph, Bitmap Button, Static Bitmap, Dynamic Bitmap, Recipe Button, Static Text, Lookup Text, Dynamic Text, Screen Change Pushbutton, Screen Selector, Adjust Contrast, Function, Key Configuration Object, Real Time Graphics Line Graph, Analog Meter.		
Static Shapes	Lines, Rectangles, Circles and Frames		
Displayable Fonts	Fixed fonts: 4x6, 6x6, 6x6B, 6x8, 8x16, 8x32, 8x64, 16x16, 16x32, 16x64, 32x16, 32x32, 32x64, and Windows fonts		
*Note: The Touchscreen is designed to respon	d to a single touch. If it is touched at multiple points at the sa	ame time, an unexpected object may be activated.	
C-more Micro EA3-S3ML and EA3-T4CL panel	specifications continued on next page.		

C-more Micro EA3-S3ML and EA3-T4CL Panel Specifications

EA3-S3ML and EA3-T4CL Specifications (cont'd)			
Part Number:	EA3-S3ML	EA3-T4CL	
Electrical:	· · · · · · · · · · · · · · · · · · ·		
• Input Power	RJ12 port to any AutomationDirect PLC RJ12 port (for serial communication only) USB Micro-B port to PC 10.2 - 26.4 VDC; Class 2 or SELV (Safety Extra-Low Voltage)or Limited Energy Circuit power supply	USB Micro-B port to PC 10.2 - 26.4 VDC; Class 2 or SELV (Safety Extra-Low Voltage)or Limited Energy Circuit power supply	
Power Consumption	1.05W (RJ12) 2W (USB) 3W (External Power Supply)	2.5W (USB) 4W (External Power Supply)	
 Maximum Inrush Current 	20A for 240µs (DC power supply)	22A for 240µs (DC power supply)	
 Acceptable External Power Drop Duration 	Maximu	m 1ms	
Environmental:			
Operating Temperature	0 to 50 °C (3 IEC 60068-2-14 (Test		
Storage Temperature	-20 to +60 °C (-4 to +140 °F) IEC 60068-2-1 (Test Ab, Cold) IEC 60068-2-2 (Test Bb, Dry Heat) IEC 60068-2-14 (Test Na, Thermal Shock)		
Humidity	5–95% RH (non-condensing)		
 Environmental Air 	For use in Pollution Degree 2 enviror	nment, no corrosive gases permitted	
 Housing Material 	ABS Plastic	ABS-GF20	
 Gasket Material 	Silicone Rubber		
 Overlay Sheet Material 	PET		
Vibration	IIEC60068-2-6 (Test Fc)		
• Shock	IEC60068-2-27 (Test Ea)		
• Altitude	Up to 2000	m (6562ft)	
Noise Immunity	(EN61131-2) EN61000-4-2 (ESD), EN61000-4-3 (RFI) EN61000-4-4 (FTB) EN61000-4-5 (Serge) EN61000-4-6 (Conducted) EN61000-4-8 (Power frequency magnetic field immunity) (Local Test)		
	RFI, (145MHz, 440Mhz 10W @ 10cm) Impulse 1000V @ 1µs pulse		
• Enclosure	NEMA 250 type 4/4X indoor use only UL50 type 4X indoor use only IP-65 indoor use only (not tested by UL) (When mounted correctly)		
Agency Approvals	CE (EN61131-2), UL61010, CUL Canadian C22.2, UL E157382, RoHS (2011/65/EU) To obtain the most current agency approval information, see the Agency Approval Checklist section on the specific part number's web page		
Physical			
• Enclosure Mounting Thickness Range	0.04" – 0.2"	[1 – 5 mm]	
Mounting Clip Screw Torque Range	21 – 28 oz∙in [0	21 – 28 oz∙in [0.15 – 0.20 Nm]	
• Weight	6.7 oz. (190g) 7.76 oz. (220g)		

1-800-633-0405 C-more Micro EA3-T6CL Panel Overview

C-more Micro EA3 Series Panels			
Part Number		Description	Price
<u>EA3-T6CL</u>		C-more Micro EA3 series touch screen HMI, 6in color TFT LCD, analog resistive, 320 x 240 pixel, QVGA, LED backlight, (2) serial and (1) USB B ports.	\$472.00

Part Number	Panel Software / Firmware Version Required
EA3-T6CL	3.6 or later

C-more Micro Programming Software			
Part Number		Description	Price
<u>EA-MG-PGMSW</u>		<i>C-more</i> Micro Windows programming software, USB or free download. For use with <i>C-more</i> Micro panels. Requires USB port connection from PC to <i>C-more</i> Micro panel.	\$31.50
USB-CBL-AB3		AutomationDirect programming cable, USB A to USB B, 3ft cable length. For use with <i>C-more</i> HMIs, Do-more and Productivity series CPUs and most USB devices.	\$12.00
USB-CBL-AB6		AutomationDirect programming cable, USB A to USB B, 6ft cable length. For use with <i>C-more</i> HMIs, Do-more and Productivity series CPUs and most USB devices.	\$16.00
USB-CBL-AB10		AutomationDirect programming cable, USB A to USB B, 10ft cable length. For use with <i>C-more</i> HMIs, Do-more and Productivity series CPUs and most USB devices.	\$36.50
USB-CBL-AB15		AutomationDirect programming cable, USB A to USB B, 15ft cable length. For use with <i>C-more</i> HMIs, Do-more and Productivity series CPUs and most USB devices.	\$42.50

1-800-633-0405 C-more Micro EA3-T6CL Panel Overview

C-more Micro EA3 Series Panel Accessories			
Part Number		Description	Price
<u>EA-ECOM</u>		C-more communication expansion module, (1) RJ45 10/100 Mbps Ethernet port. For use with C-more Micro EA3 series 6in, 8in and 10in panels and all C-more HMIs except CM5 series and -R models.	\$105.00
<u>EA-ADPTR-4</u>		C-more DSUB port adapter, 15-pin male to 15-pin female, right angle cable entry. For use with C-more Micro EA1 series 4in and 6in HMIs, C-more Micro EA3 series 3in, 4in, and 6in HMIs, C-more EA9 6in and 7in HMIs.	\$56.00
EA-COMCON-3		<i>C-more</i> DSUB port adapter, 15-pin male to 6-pole RS-422/485 terminal block, right angle cable entry. For use with <i>C-more</i> Micro EA1 series 4in and 6in HMIs, <i>C-more</i> Micro EA3 series 3in, 4in, and 6in HMIs, <i>C-more</i> EA9 6in and 7in HMIs and <i>C-more</i> CM5 series 4in HMI.	\$59.50
EA-COMCON-3A	A STATE OF THE STA	<i>C-more</i> Micro DSUB port adapter, 15-pin male to 6-pole RS-422/485 terminal block, straight cable entry. For use with <i>C-more</i> Micro EA1 3in with EA1-MG-SP1, EA3 8in and 10in HMIs, <i>C-more</i> EA9 8in, 10in, 12in and 15in and CM5 7in, 10in, 12in, 15in and 22in HMIs.	\$30.50
<u>EA-6-COV2</u>		C-more screen protector, non-glare, 6in. Package of 3. For use with C-more and C-more Micro 6in HMIs.	\$53.50
<u>EA-8-COV2</u>		C-more screen protector, non-glare, 8in. Package of 3. For use with C-more and C-more Micro 8in HMIs.	\$57.00
<u>EA-10-COV2</u>		C-more Micro screen protector, non-glare, 10in. Package of 3. For use with C-more EA9-T10CL and C-more Micro EA3-T10CL HMIs.	\$63.50

1-800-633-0405 -more Micro 6-inch TFT EA3 Touch Panel

Model EA3-T6CL C-more 6-inch Micro touch panel has a 5.7-inch TFT LCD 320 x 240 pixel display and a palette of 32K colors for customizing objects, screen backgrounds and displaying bitmap graphics. It features five user-defined function keys, each key with a user-defined red LED indicator. The C-more 6-inch Micro TFT panels are powered from a Class 2, 12-24 VDC power supply*. The panel is NEMA 4/4X indoor when installed correctly.



*NOTE: Recommended DC power supply to power the C-more Micro Panel, AutomationDirect Part No. PSL-24-010.

Features

- Touch screen display
- Free downloadable programming software
- 320 x 240 pixel display with up to 40 lines by 80 characters of text and graphics in landscape mode
- Up to 40 characters of dynamic text with embedded variables and phrases mixed with graphics
- Five programmable function keys can change with every screen. Can increment / decrement values, trigger recipes, view index of screens.
- 32K colors
- Optional replaceable clear screen overlay
- 6MB memory
- Supports Ethernet expansion module (EA-ECOM)
- Built-in USB type B programming port
- Built-in 15-pin serial communications port
- Built-in RJ12 serial communications port
- · Built-in Alarm Control setup that activates beep, backlight flash, customized alarm banner, and red LED blinking
- 0 to 50 °C (32 to 122 °F) operating temperature range (IEC 60068-2-14)
- NEMA 4/4X, IP65 compliant when mounted correctly, indoor use only
- UL, cUL & CE agency approvals
- 2-year warranty from date of purchase

0.26

[6.5]

R0,12 [R3.0]

TYPICAL

Panel Cutout


0.26

[6,6]

0.26

Available
Optional (EA-ECOM)
Yes
Yes
No

Part No. EA3-T6CL

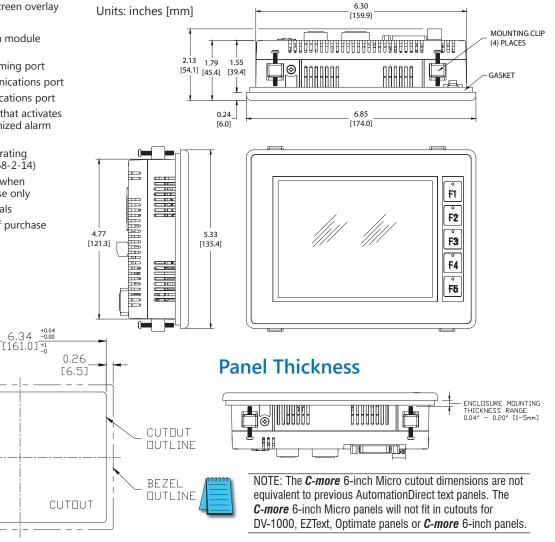






*NOTE: The EA3-T6CL can be powered through the USB port when connected to a PC for programming, the screen brightness is diminished because the panel is running in Low-Power Mode. For full brightness, connect an external Class 2, 12-24 VDC power source to the 6" panel's power connection. An external Class 2, 12-24 VDC power source must be used when the panel is installed in its application.

Dimensions



C-more Micro <u>EA3-T6CL</u> Panel Specifications

Part Number: Description: Display: • Type • Resolution • Color	EA3-T6CL 320 x 240 pixel LCD display (Landscape mode), Five user defined keypad function buttons with five user defined LED indicators 5.7" TFT Graphical type with LED Backlight 320 (W) x 240 (H) pixel (Landscape Mode) 240 (W) x 320 (H) pixel (Portrait Mode) 32768 colors
Display: • Type • Resolution • Color	(Landscape mode), Five user defined keypad function buttons with five user defined LED indicators 5.7" TFT Graphical type with LED Backlight 320 (W) x 240 (H) pixel (Landscape Mode) 240 (W) x 320 (H) pixel (Portrait Mode)
Type Resolution Color	5.7" TFT Graphical type with LED Backlight 320 (W) x 240 (H) pixel (Landscape Mode) 240 (W) x 320 (H) pixel (Portrait Mode)
Resolution Color	with LED Backlight 320 (W) x 240 (H) pixel (Landscape Mode) 240 (W) x 320 (H) pixel (Portrait Mode)
• Color	240 (W) x 320 (H) pixel (Portrait Mode)
	32768 colors
Display Brightness (Reference)	270 nits (typ)
• Viewing Area Size	4.57" (W) x 3.44" (H) [116.2 mm x 87.4 mm]
Active Area Size	4.54" (W) x 3.40" (H) [115.2 mm x 86.4 mm]
 Contrast / Brightness 	Adjusted from the panel's built-in configuration setup menu
• Viewing Angle (Landscape Mode)	3, 9 o'clock axis -> 80 degrees 6 o'clock axis -> 65 degrees 12 o'clock axis -> 80 degrees
Backlight:	
• Туре	LED
• Color	White
User Replaceable	No
Touch Screen:	
•Туре	Analog resistive, single touch*
Operation	82 gram force [0.8 N] maximum
• Life	Minimum of 1,000,000 cycles
Features:	
User Memory	6MB
Number of Screens	Up to 999 – limited by project memory usage
• Beep (Internal)	Yes
Keypad Function Buttons	Five user defined function key buttons with the ability to customize label with an overlay. Minimum of 500,000 cycles
Keypad Function Button LEDs	Each function key button includes a red LED that can be user programmed.
Programming Port	USB 2.0 Type B
Serial Communications	RJ12 serial communications port (RS-232) 15-pin D-sub serial communications port (RS-232, RS-485 / 422).
Ethernet Communications	10/100 Base-T (Automatic Negotiation) with EA-ECOM Module
Screen Objects	
• Functional Devices	shbutton, Switch, Indicator Button, Indicator Light, Graphic Indicator Light, Numeric Display, Numeric Entry, Inc/Dec Value, ar Graph, Bitmap Button, Static Bitmap, Dynamic Bitmap, Recipe Button, Static Text, Lookup Text, Dynamic Text, Screen Change Pushbutton, Screen Selector, Adjust Contrast, Function, Key Configuration Object, Real Time Graphics Line Graph, Analog Meter.
Static Shapes	Lines, Rectangles, Circles and Frames
Displayable Fonts	Fixed fonts: 4x6, 6x6, 6x6B, 6x8, 8x16, 8x32, 8x64, 16x16, 16x32, 16x64, 32x16, 32x32, 32x64, and Windows fonts
, ,	a single touch. If it is touched at multiple points at the same time, an unexpected object may be activated.

C-more Micro <u>EA3-T6CL</u> Panel Specifications


EA3-T6CL Specifications (cont'd)		
Part Number:	EA3-T6CL	
Electrical:		
• Input Power	10.2 - 26.4 VDC; Class 2 or SELV (Safety Extra-Low Voltage) or Limited Energy Circuit power supply 5VDC USB B-Port to PC	
Power Consumption	7.5 W (External power supply) 2.0 W (USB)	
Maximum Inrush Current	13A for 800µs	
 Acceptable External Power Drop Duration 	Maximum 1ms	
Environmental:		
Operating Temperature	0 to 50 °C (32 to 122 °F); Maximum surrounding air temperature rating: 50 °C (122 °F) IEC 60068-2-14 (Test Nb, Thermal Shock)	
Storage Temperature	-20 to +60 °C (-4 to +140 °F) IEC 60068-2-1 (Test Ab, Cold) IEC 60068-2-2 (Test Bb, Dry Heat) IEC 60068-2-14 (Test Na, Thermal Shock)	
Humidity	5–95% RH (non-condensing)	
Environmental Air	For use in Pollution Degree 2 environment, no corrosive gases permitted	
Housing Material	ABS Plastic	
 Gasket Material 	Silicone Rubber	
Overlay Sheet Material	PET	
Vibration	IIEC60068-2-6 (Test Fc)	
• Shock	IEC60068-2-27 (Test Ea)	
• Altitude	Up to 2000m (6562ft)	
• Noise Immunity	(EN61131-2) EN61000-4-2 (ESD), EN61000-4-3 (RFI) EN61000-4-4 (FTB) EN61000-4-5 (Serge) EN61000-4-6 (Conducted) EN61000-4-8 (Power frequency magnetic field immunity)	
	(Local Test) RFI, (145MHz, 440Mhz 10W @ 10cm) Impulse 1000V @ 1μs pulse	
• Enclosure	NEMA 250 type 4/4X indoor use only UL50 type 4X indoor use only IP-65 indoor use only (not tested by UL) (When mounted correctly)	
Agency Approvals	CE (EN61131-2), UL508, CUL Canadian C22.2 No. 142-M95, UL E157382, RoHS (2011/65/EU) To obtain the most current agency approval information, see the Agency Approval Checklist section on the specific part number's web page	
Physical:		
 Enclosure Mounting Thickness Range 	0.04" – 0.2" [1 – 5 mm]	
Mounting Clip Screw Torque Range	21 – 28 oz∙in [0.15 – 0.20 Nm]	
• Weight	21.1 oz. (600g)	

1-800-633-0405 For the latest prices, please ch **C-more Micro EA3 Series PLC Drivers**

Serial - port1 or port2	Serial - port2 only	Ethernet*
AutomationDirect Productivity Series	Allen-Bradley DF1 Half Duplex	AutomationDirect Productivity Series Ethernet
AutomationDirect Do-more / BRX**	Allen-Bradley DF1 Full Duplex	AutomationDirect Do-more / BRX Ethernet
AutomationDirect CLICK	Allen-Bradley PLC5 DF1	AutomationDirect CLICK Ethernet
AutomationDirect K-sequence	Allen-Bradley DH485	AutomationDirect ECOM Ethernet
AutomationDirect DirectNET	GE SNPX (90/30, 90/70, Micro 90, VersaMax Micro)	Modbus TCP/IP
AutomationDirect Modbus (master only)	Mitsubishi FX	Allen-Bradley EtherNet/IP(Client) SLC5/05
Modicon Modbus RTU (master only)	Mitsubishi Q & QnA	Allen-Bradley EtherNet/IP(Client) ENI Adapter
Entivity Modbus RTU (master only)	Omron Host Link (C200 Adapter, C500)	Allen-Bradley EtherNet/IP(Client) MicroLogix 1100/1400
	Omron FINS Serial (CJ1, CS1)	Allen-Bradley EtherNet/IP (Client) Control/CompactLogix (SLC Mapping only)
	Siemens PPI (S7-200 CPU)	
	AutomationDirect SOLO Temperature Controller	
	AutomationDirect GS Drives	
* Ethernet port is built in to <u>EA3-S3ML</u> a Ethernet communications require exte ** BX-P-SER2-RJ12 is required	nd <u>EA3-T4CL</u> . <u>EA3-T6CL</u> requires the optional <u>EA-ECOI</u> rnal power supply.	<u>M</u> module for Ethernet.

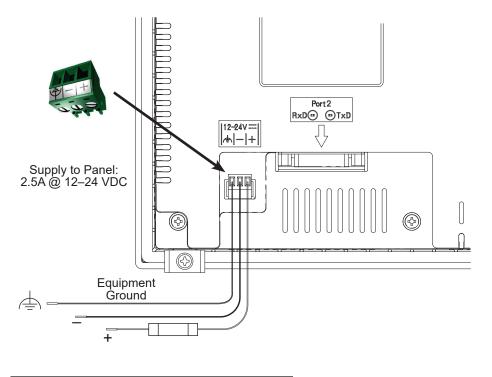
C-more Micro EA3 Series Power Connection Wiring EA3-S3ML-RN and EA3-S3ML-R

- <u>EA3-S3ML-RN</u> and <u>EA3-S3ML-R</u> **C-more** Micro panels are powered during programming from the PC through the USB to RS-232 Programming Cable Assembly, <u>EA-MG-PGM-CBL</u>.
- During operation, <u>EA3-S3ML-RN</u> and <u>EA3-S3ML-R</u> *C-more* Micro panels can be powered from most AutomationDirect PLC's RJ12 serial communications ports by using the <u>DV-1000CBL</u> communications cable.



EA3-S3ML, EA3-T4CL and EA3-T6CL

EA3-S3ML, EA3-T4CL and EA3-T6CL C-more Micro EA3 series panels are powered by a Class 2, 2.5 Amp @ 12-24 VDC power source in normal operation.





WARNING: USING A DIFFERENTIAL POWER SUPPLY AND CONNECTION THE USB TO A PC CAN DAMAGE BOTH THE PANEL AND THE PC.

C-more Micro EA3 Series PLC Connections **Cabling requirements Communication Ports**

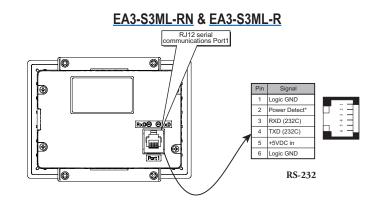
The table below decribes the EA3 series cabling options available for most AutomationDirect PLCs.

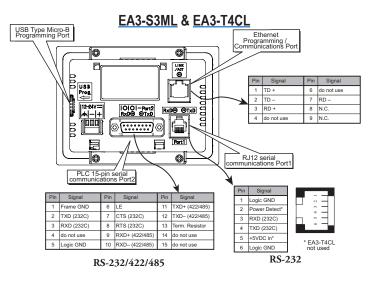
EA3 Series Cabling Options				
Part Number	Port1 RJ12 (RS-232)	Port2 15-pin (RS-232) See PLC List A	Port2 15-pin (RS-232) See PLC List B	
<u>EA3-S3ML</u>		EA-2CBL	<u>EA-2CBL-1</u>	
<u>EA3-S3ML-R</u>	DV-1000CBL*	N/A	N/A	
<u>EA3-S3ML-RN</u>				
<u>EA3-T4CL</u>	DV-1000CBL,	EA-2CBL	EA-2CBL-1	
<u>EA3-T6CL</u>	D0-CBL	EA-20BL	EA-20BL-1	
PLC List A	Productivity Series, Do-more / BRX**, CLICK, DL05, DL105, DL205, D3-350, D4-450 phone jack			
PLC List B	D2-250, D250-1, D2-260, DL06 VGA connector			
*Cable can provide +5VDC for panel power ** <u>BX-P-SER2-RJ12</u> is required				

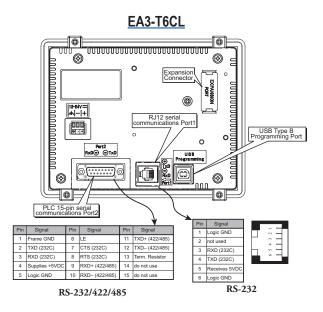
Drivers for your Controller

- AutomationDirect Productivity Series serial / Ethernet*
- AutomationDirect Do-more / BRX serial / Ethernet*
- AutomationDirect CLICK (Modbus(master only))- serial / Ethernet*
- DirectLOGIC K-sequence, DirectLOGIC DirectNET, DirectLOGIC Modbus (master only) (Koyo Addressing) DirectLOGIC ECOM Ethernet*
- Modbus RTU (master only) Modbus TCP/IP*
- Allen-Bradley DF1 Full Duplex, Allen-Bradley DF1 Half Duplex, Allen-Bradley PLC5 DF1, AB DH485, Allen-Bradley EtherNet/ IP (Client) SLC5/05, NET-ENI, MicroLogix 1100/1400*, Control/ CompactLogix (SLC mapping only)
- Omron Host Link (C200 Adapter, C500) Omron FINS serial (CJ1, CS1)
- GE SNPX (90/30, 90/70, Micro 90, VersaMax Micro)
- Mitsubishi Melsec FX
- Siemens PPI
- Entivity Modbus RTU (master only)
- AutomatiionDirect GS Drives
- AutomationDirect SOLO Temperature Controllers
- Mitsubishi Q/QnA

* Ethernet port is built in to EA3-S3ML and EA3-T4CL and EA3-T6CL require the optional EA-ECOM module for Ethernet.



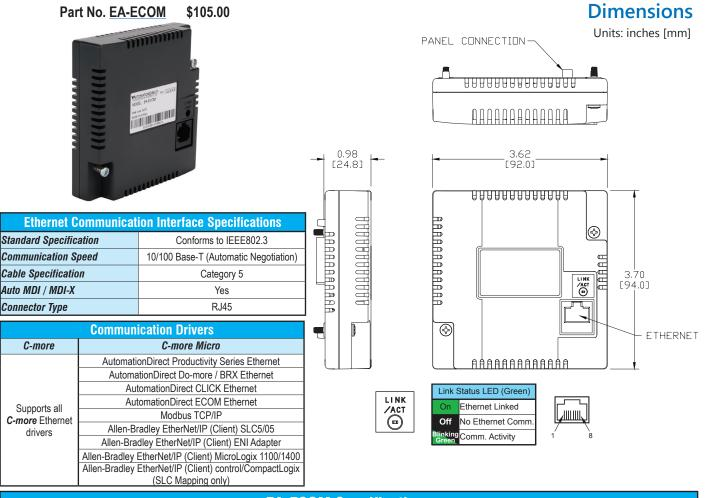




Communication Expansion Module

EA-ECOM Ethernet Communication Module

The <u>EA-ECOM</u> communication module is compatible with EA3 series *C-more* Micro 6-inch, 8-inch and 10-inch panels and most *C-more* panels. It adds an Ethernet (RJ45) port for programming and PLC communications at 10/100 Mbps. *C-more* Micro Software and firmware version 4.0 or later is required. *C-more* Software and firmware version 6.50 or later is required.



EA-ECOM Specifications			
Part Number	<u>EA-ECOM</u>		
Operating Temperature	0 to 50 °C (32 to 122 °F) Maximum surrounding air temperature rating: 50 °C		
Storage Temperature	–20 to +60 °C (–4 to +140 °F)		
Humidity	5–95% RH (non-condensing)		
Environmental Air	For use in pollution degree 2 environment		
Vibration	IEC60068-2-6 (Test Fc), 5-9 Hz: 3.5 mm amplitude, 9-150 Hz: 1.0G, sweeping, at a rate of 1 octave/min. (±10%), 10 sweep cycles per axis on each of 3 mutually perpendicular axes		
Shock	IEC60068-2-27 (Test Ea), 15 G peak, 11ms duration, three shocks in each direction per axis, on 3 mutually perpendicular axes (total of 18 shocks)		
Noise Immunity	NEMA ICS3-304 RFI, (145 MHz, 440 MHz 10 W @ 10 cm) Impulse 1000 V @ 1 μs pulse		
Emission	EN55011 Class A (Radiated RF emission)		
Enclosure (panel door installation)	NEMA 250 type 4/4X indoor use only UL50 type 4X indoor use only IP-65 indoor use only (When mounted correctly)		
Agency Approvals	CE (EN61131-2), UL508, CUL Canadian C22.2 To obtain the most current agency approval information, see the Agency Approval Checklist section on the specific part number's web page		
Mounting Torque	50 oz·in [0.35 N·m]		
Weight	0.23 lb [105g]		

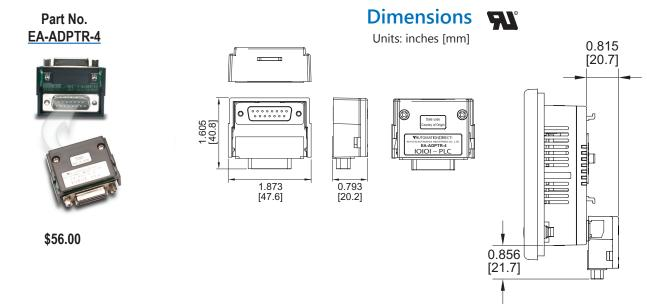
www.automationdirect.com

C-more Micro EA3 Panel Accessories

D-SUB 15-pin 90-degree Communication Port Adapter

The <u>EA-ADPTR-4</u> adapter plugs into the 15-pin serial port on the rear of **C-more** Micro EA3 Series 3-inch*, 4-inch and 6-inch panels to allow a controller communication cable to be plugged in at a 90 degree angle to reduce panel depth requirements. 15-pin straight through pin-out. UL Recognized.

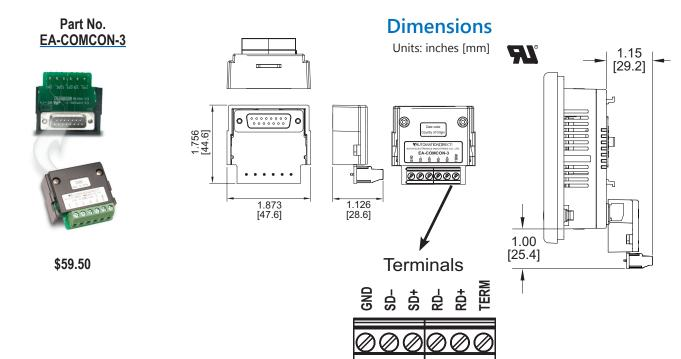
* EA3-S3ML-RN and EA3-S3ML-R are not equipped with a 15-pin serial port.



D-SUB 15-pin to Terminal Block Adapter

The <u>EA-COMCON-3</u> adapter plugs into the 15-pin serial port on the rear of **C-more** Micro EA3 Series 3-inch*, 4-inch and 6-inch panels to allow wire terminal connections for an RS-422/RS-485/DH485 PLC communication cable. UL Recognized.

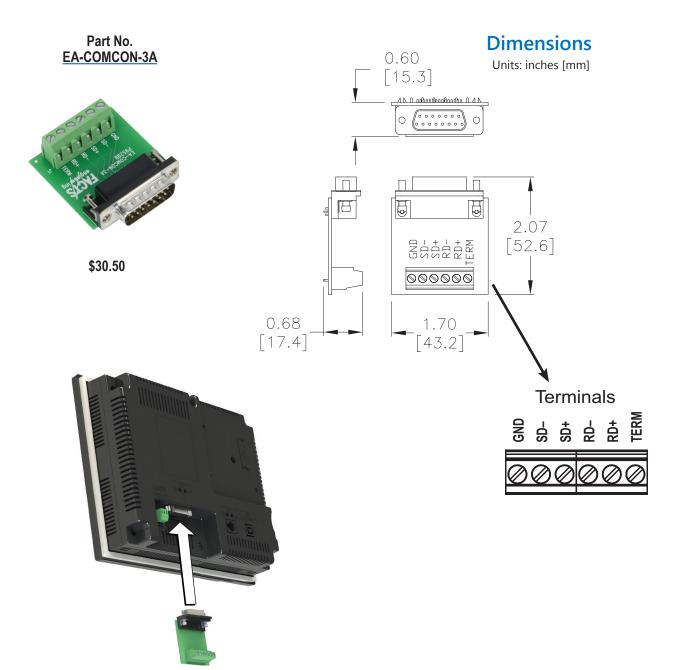
* EA3-S3ML-RN and EA3-S3ML-R are not equipped with a 15-pin serial port.



C-more Micro EA3 Panel Accessories

D-SUB 15-pin to Terminal Block Adapter

The <u>EA-COMCON-3A</u> adapter plugs into the 15-pin serial port on the rear of **C-more** Micro EA3 Series 8-inch and 10-inch panels to allow wire terminal connections for an RS-422/RS-485/DH485 PLC communication cable.



C-more Micro EA3 Panel Accessories

Clear Screen Overlay

Optional clear screen overlay used to protect *C-more* Micro displays from minor scratches and wear. <u>EA-MG-COV-CL</u> contains 5 clear screen overlays. All other packages contain 3 clear screen overlays.



Part No. <u>EA-MG-COV-CL</u> \$51.00

Part No. <u>EA-4-COV3</u> \$49.00

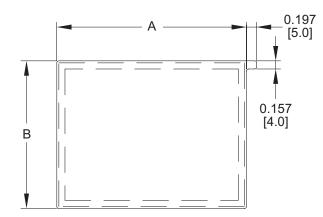
Part No. <u>EA-6-COV2</u> \$53.50

Part No. <u>EA-8-COV2</u> \$57.00

Part No. <u>EA-10-COV2</u> \$63.50

Dimensions

Units: inches [mm]



Part Number	Dimensions - inch [mm]		
Fart Number	Α	В	
EA-MG-COV-CL	3.13 [79.4]	1.75 [44.4]	
EA-4-COV3	4.15 [105.5]	2.52 [64.0]	
EA-6-COV2	4.91 [124.8]	3.80 [96.4]	
EA-8-COV2	7.32 [185.8]	5.44 [138.2]	
<u>EA-10-COV2</u>	8.91 [226.2]	6.61 [168.0]	

C-more Micro 3-inch and 4-inch EA3 Panel Replacement Parts

Replacement parts at a glance:

Part Number	Description	Price
EA-MG-S3ML-BRK	C-more Micro panel mounting brackets, replacement. Package of 2. For use with C-more Micro 3in and EA3- T4CL HMIs.	\$25.00
EA-MG-DC-CON	C-more Micro DC 3-terminal power connector, replacement. Package of 5. For use with all C-more Micro 4in, 6in, 8in and 10in panels, and power adapters EA-MG-P1 and EA-MG-SP1.	\$20.50
EA-MG-S3ML-GSK	C-more Micro panel mounting gasket, replacement. For use with C-more Micro EA1 series 3in HMIs.	\$17.50
<u>EA-4-GSK</u>	C-more Micro panel mounting gasket, replacement. For use with C-more Micro EA3-T4CL 4in HMIs.	\$11.50
EA-MG-S3ML-FKL	C-more Micro function key label insert, replacement. Package of 10. For use with C-more Micro 3in HMIs. (5) blank labels and (5) landscape F1-F5 label included.	\$32.00

Panel Mounting Clips Part No. <u>EA-MG-S3ML-BRK</u>



3" Panel Gasket Part No. <u>EA-MG-S3ML-GSK</u>



EA3-T4CL Panel Gasket Part No. EA-4-GSK

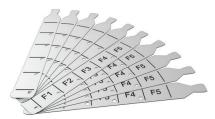


DC Power Connector Part No. <u>EA-MG-DC-CON</u>



(pk of 5)

3" Panel Function Keys Label Inserts Part No. EA-MG-S3ML-FKL



(pk of 10 - 5 blank, 5 F1-F5)

C-more Micro 6-inch EA3 Panel Replacement Parts

Replacement parts at a glance:

Part Number	Description	Price
<u>EA-MG-BZ2-BRK</u>	C-more Micro panel mounting brackets, replacement. Package of 8. For use with C-more Micro 4in and 6in panels, all 6in bezels, and 3in bezel EA-MG-BZ2.	\$26.00
EA-MG-DC-CON	C-more Micro DC 3-terminal power connector, replacement. Package of 5. For use with all C-more Micro 4in, 6in, 8in and 10in panels, and power adapters EA-MG-P1 and EA-MG-SP1.	\$20.50
EA-MG6-S6ML-GSK	C-more Micro panel mounting gasket, replacement. For use with C-more Micro 6in panels.	\$17.50
EA-MG6-S6ML-FKL	C-more Micro function key label insert, replacement. Package of 5. For use with C-more Micro 6in HMIs. (3) blank labels, (1) portrait F1-F5 label and (1) landscape F1-F5 label included.	\$38.50

Panel Mounting Clips Part No. EA-MG-BZ2-BRK



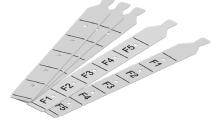
(pk of 8)

DC Power Connector Part No. <u>EA-MG-DC-CON</u>



(pk of 5)

Function Keys Label Inserts Part No. <u>EA-MG6-S6ML-FKL</u>



(pk of 5; 3 blank, 1 F1-F5 for landscape, 1 F1-F5 for portrait)


Panel Gasket Part No. <u>EA-MG6-S6ML-GSK</u>



C-more Micro 8-inch and 10-inch EA3 Panel Replacement Parts

Replacement parts at a glance:

Part Number	Description	Price
<u>EA3-BRK</u>	C-more Micro panel mounting brackets, replacement. Package of 8. For use with C-more Micro EA3 series touch panels.	\$41.50
EA-MG-DC-CON	C-more Micro DC 3-terminal power connector, replacement. Package of 5. For use with all C-more Micro 4in, 6in, 8in and 10in panels, and power adapters EA-MG-P1 and EA-MG-SP1.	\$20.50
<u>EA3-8-GSK</u>	C-more Micro panel mounting gasket, replacement. For use with C-more Micro EA3-T8CL 8in touch panel.	\$36.00
<u>EA3-10-GSK</u>	C-more Micro panel mounting gasket, replacement. For use with C-more Micro EA3-T10CL 10in touch panel.	\$40.00
EA3-MG-8-FKL	C-more Micro function key label insert, replacement. Package of 5. For use with C-more Micro EA3-T8CL HMI. (3) blank labels, (1) portrait F1-F7 label and (1) landscape F1-F7 label included.	Retired



Panel Gasket Part No. <u>EA3-10-GSK</u>



Panel Gasket Part No. <u>EA3-8-GSK</u>



C-more Micro Communication Cables and Cable Kits

Ochle	Cohlo	
Cable	Cable Part Number	Price
Description Cables for direct connect to panel's serial Port1	Fart Nulliper	
(Panel powered from PLC's serial port.)		
Networking cable, RS-232 (RJ12 6P6C) to RS-232 (RJ12 6P6C), shielded,		
12ft cable length. For use with CLICK, DL05, D2-240, D4-450 and	D0-CBL	\$47.50
Productivity3000 PLCs.		
DirectLOGIC DL06 connector, 15-pin D-sub HD15 male to RJ12 female. For use with DL06 CPUs and DL205 D2-250, D2-250-1, D2-260 and D2-262	FA-15HD	\$21.00
CPUs.		ψ21.00
DirectLOGIC universal cable kit, for use with all DirectLOGIC PLCs with		A=4 00
RS-232 ports.	FA-CABKIT	\$71.00
Cables used with serial Port2		
AutomationDirect communication cable, 15-pin male D-sub to 6-pin RJ12,		
shielded, 9.8ft/3m cable length. For use with <i>C-more</i> or <i>C-more</i> Micro panel	EA-2CBL	\$37.00
and AutomationDirect PLCs with RJ12 ports.		
AutomationDirect communication cable, 15-pin male D-sub to 15-pin D-sub HD15 male, shielded, 3m/9.8ft cable length. For use with <i>C-more</i> or <i>C-more</i>		¢20 00
Micro panel and a DL06, D2-250(-1), D2-260 or D2-262 (bottom port) CPU.	EA-20DL-1	\$38.00
AutomationDirect communication cable, 15-pin male D-sub to 4-pin RJ11,		
shielded, 3m/9.8ft cable length. For use with C-more or C-more Micro panel	EA-3CBL	Retired
and a D3-340 CPU top or bottom port.		
AutomationDirect communication cable, 15-pin male D-sub to 15-pin male		*•••
D-sub, shielded, 3m/9.8ft cable length. For use with <i>C-more</i> or <i>C-more</i>	EA-4CBL-1	\$37.00
Micro panel and a DL405 (top port) CPU. AutomationDirect communication cable, 15-pin male D-sub to 25-pin male		
D-sub, shielded, 3m/9.8ft cable length. For use with <i>C-more</i> or <i>C-more</i>		
Micro panel and a D2-DCM, D3-232-DCU, D3-350 (bottom port) or DL405	EA-4CBL-2	\$38.50
(bottom port) CPU.		
AutomationDirect communication cable, 15-pin male D-sub to 8-pin male		
mini DIN, shielded, 3m/9.8ft cable length. For use with <i>C-more</i> or <i>C-more</i>	EA-MLOGIX-CBL	\$57.00
Micro panel and an Allen-Bradley Micrologix CPU. AutomationDirect communication cable, 15-pin male D-sub to 9-pin female		
D-sub, shielded, 3m/9.8ft cable length. For use with <i>C-more</i> or <i>C-more</i>		
Micro panel and an Allen-Bradley SLC 5/03, 5/04 or 5/05 CPU with DF-1	EA-SLC-232-CBL	\$37.00
port.		
AutomationDirect communication cable, 15-pin male D-sub to 25-pin male		
D-sub, 3m/9.8ft cable length. For use with C-more or C-more Micro panel	EA-PLC5-232-CBL	Retired
and an Allen-Bradley PLC-5 CPU with a DF1 port.		
AutomationDirect communication cable, 15-pin male D-sub to 6-pin RJ45, shielded, 3m/9.8ft cable length. For use with <i>C-more</i> or <i>C-more</i> Micro panel	EA-DH485-CBL	\$36.50
and an Allen-Bradley SLC 5/01, 5/02 or 5/03 CPU with a DH485 port cable.		ψ00.00
AutomationDirect communication cable, 15-pin male D-sub to 15-pin male		
D-sub, shielded, 3m/9.8ft cable length. For use with C-more or C-more	EA-90-30-CBL	\$37.00
Micro and GE Fanuc Series 90/30 or 90/70 serial port.		
AutomationDirect communication cable, 15-pin male D-sub to 25-pin male		¢04.00
D-sub, 3m/9.8ft cable length. For use with <i>C-more</i> or <i>C-more</i> Micro panel and a Mitsubishi FX Series CPU.	EA-MITSU-CBL	\$31.00
AutomationDirect communication cable, 15-pin male D-sub to 8-pin male		
mini DIN, shielded, 3m/9.8ft cable length. For use with <i>C</i>-more or <i>C</i>-more	EA-MITSU-CBL-1	\$37.00
Micro panel and a Mitsubishi FX Series CPU.		
AutomationDirect communication cable, 15-pin male D-sub to 25-pin male		
D-sub, shielded, 3m/9.8ft cable length. For use with C-more or C-more	EA-OMRON-CBL	\$37.00
Micro panel and an Omron C200 or C500 CPU.		41.0.00
Note: Adding the optional <u>EA-ECOM</u> module allows communication via a (EA3 series only).	an Ethernet connec	uon









EA-MITSU-CBL





EA-OMRON-CBL

www.automationdirect.com

tCMM-47

1-800-633-0405

C-more Micro Programming Software

FREE software!

C-more Micro Programming Software

is a spin-off of its powerful sibling

Touch Panel. It offers very high end

configuration time. Simply drag and drop the objects from the object list

(right side of screen) onto the screen

PLC tags and click on the objects you

wish to use. Use the built-in simulator

ever downloading your project! The

time saving benefits of the *C-more*

Micro configuration software could

easily pay for the panel. Check out

www.CmoreMicro.com to download a

Thumbnail

Helps keep track of

project

preview

pane

features designed to reduce your

C-more Micro Programming Software can be downloaded at no charge or a USB version may be purchased by ordering EA-MG-PGMSW. The software requires a USB port or Ethernet connection* on your PC to connect to the *C-more* Micro panel. Software Help Files are included in the download. This software programs all the *C-more* Micro panels (does not program the C-more 6-inch through 15-inch touch panels).





Note: This software is used to program *C-more* Micro panels only.



C-more

free version

Note: The Ethernet port is built in to EA3-S3ML and EA3-T4CL and EA3-T6CL requires the optional EA-ECOM module for Ethernet.

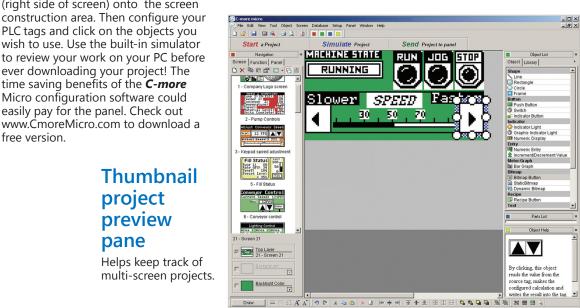
Part Number	Panel Software / Firmware Version Required	
EA3-S3ML-RN	4.30 or later	
EA3-S3ML-R		
EA3-S3ML	- 4.20 or later	
EA3-T4CL		
EA3-T6CL	3.6 or later	

Built-in project simulator

- Runs your project on your PC
- Test all of your screens before downloading
- Time savings pays for the panel
- Simulate function keys and keypad bezel

Built-in user object/ screen libraries

Save time by re-using your custom objects and screens.



Scrolling object selection window

Lets you find the object you want fast. Just drag and drop it on the screen.

PC requirements

Following are the minimum system requirements for running *C-more* Micro Programming Software, EA-MG-PGMSW, on a PC:

- Windows® Operating System (See automationdirect.com for specific operating system requirements.)
- 150 MB free hard-disk space
- USB port for installing software from the USB, or internet access to download free programming software
- USB port to use with the correct Programming Cable Assembly for project transfer from the programming software to the panel

Scrolling help window

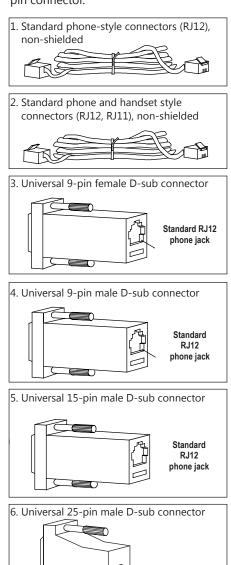
Gives you helpful information on each object

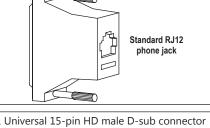
www.automationdirect.com

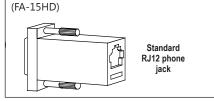
FA-CABKIT Universal Cable Kit

1.

The table lists various devices that can be connected quickly with the universal cable kit. To determine which parts you need to use, simply use the table to find the connection you wish to make. Then match each device required for that connection with its part number. Snap the pieces together and you're ready to communicate. The following seven parts are included in the Universal Cable Kit. These parts are not sold separately, except for the <u>FA-15HD</u> high density 15pin connector.







7

Universal cable kit

Items included in the universal cable kit

Device Description

- 7 ft. standard cable, 6P6C to 6P6C phone type
- 2. 6 ft. adapter cable, 6P6C to 4P4C phone type
- 3. AT connector 9-pin female to 6P6C connector
- 4. (ASCII BASIC module) 9-pin male connector to 6P6C connector
- 5. DL405 15-pin male connector to 6P6C connector
- 6. DL405 CPU and DCM 25-pin male connector to 6P6C connector
- 7. DL06, D2-250(-1) and D2-260 CPUs 15-pin HD male connector to 6P6C connector

Common connection examples

DL05, DL06, DL105, DL205, D3-350 and (D4-450 port 2) CPU connections

	connections ection desired	Devices required		
1.	DL05/06/105/205/DL350/D4-450 to AT type computer 9-pin	1,3		
2.	CPU to DV-1000	1		
3.	CPU to DL205 or DL405 DCM	1,6		
4.	CPU to DL340 CPU	2		
5.	CPU to ABM (DL205 only)	1,4		
	, D2-250(-1), D2-260 CPU port 2 connections	Devices required		
1.	DL06/250(-1)/260 port 2 to AT type computer 9-pin	1,3,7		
2.	DL06/250(-1)/260 port 2 to DV-1000	1,3,7		
	5 D3-232-DCU connections	_/0//		
	ection desired	Devices required		
1.	DCU to AT type computer 9-pin	1,6,3		
2.	DCU to DL405 series DCM (requires 2 kits)	1,6,6		
3.	DCU to DL340 CPU	2,6		
4.	DCU to ABM	1,6,4		
DL30	5 CPU connections			
Conne	ection desired	Devices required		
1.	DL340 CPU to AT type computer 9-pin	2,3		
2.	DL340 CPU to DL405 series CPU/DCM	2,6		
3.	DL340 CPU to DL240 CPU	2		
4.	DL340 to ABM	2,4		
5.	DL340 CPU to DCU CPU	2,6		
	5 CPU (15-pin) top port connections			
Conne	ction desired	Devices required		
1.	DL405 CPU to AT type computer 9-pin	1,5,3		
2.	DL405 CPU to DV-1000	1,5		
DL405 CPU (25-pin) bottom port connections Connection desired Devices required				
1.	DL405 CPU to AT type computer 9-pin	1,6,3		
2.	DL405 CPU to DL405 series DCM (requires 2 kits)	1,6,6		
3.	DL405 CPU to DL340 CPU	2,6		
4.	DL405 CPU to ABM	1,6,4		