1-800-633-0405 frame[®] Aluminum T-Slotted Rail


40 Series Metric T-Slotted Aluminum Rail

SureFrame[™] T-slotted aluminum rails are extruded exclusively for AutomationDirect, with features, quality, and performance you expect. SureFrame T-slotted rails are compatible with other popular brands.

- Cut to length in 0.01 cm increments
- Minimum cut length: 15.24 cm
- Maximum cut length: 228.0 cm
- Cut accuracy: +/- 0.015 cm [0.15mm]
- Corrosion and UV resistant



Properties					
Material Aluminum 6063-T6					
Finish Clear or Black Anodize					
Hardness	Webster Model B 11-12				
Straightness	0.0125 inch/ft [1.042 mm/m]				
Twist	0.25°/ft [0.25°/305mm]				



			40	Series (metrie	C)			
	Slot Size	Core Hole Ø 6.8		Series (mm)	لألكم	R Drop Lo	improves strength a	op Lock feature connection and vibration e
Part Number	Part Image	Price per cm	Profile Size	Weight Class	Weight Ibs/ft [kg/m]	Moment of Inertia Lx (in ⁴ [cm ⁴])	Moment of Inertia Ly (in ⁴ [cm ⁴])	Drawing Link
<u>40-4040C</u>		\$0.30				0.324	0.324 [13.478]	PDF
<u>40-4040B</u>	AN A	\$0.40	10 10	Standard	1.624 [2.417]	[13.478]		PDF
<u>40-4040CL</u>		\$0.24	40 x 40mm			0.219	0.219	PDF
<u>40-4040BL</u>	FAI	\$0.31		Light	1.170 [1.741]	[9.110]	[9.110]	PDF

Extruded T-slotted rails have a thru Core Hole feature that can be used to attach various components to the end of the profile using:

- Self-tapping / thread-forming screws (no tapping needed)
- A tap to thread the core hole for a threaded fastener





Core Hole

4 Places

Please Note: Prices on aluminum are closely tied to the market price. This allows us to offer the best savings possible if conditions are favorable; however, it also means that our prices may increase if market conditions warrant.

<u>Sure</u> frame[®] Aluminum T-Slotted Rail

40 Series Metric T-Slotted Aluminum Rail

SureFrame[™] T-slotted aluminum rails are extruded exclusively for AutomationDirect, with features, quality, and performance you expect. SureFrame T-slotted rails are compatible with other popular brands.

- ${\scriptstyle \bullet}$ Cut to length in 0.01 cm increments
- Minimum cut length: 15.24 cm
- Maximum cut length: 228.0 cm
- Cut accuracy: +/- 0.015 cm [0.15mm]
- Corrosion and UV resistant



Properties					
Material	Aluminum 6063-T6				
Finish	Clear or Black Anodize				
Hardness	Webster Model B 11-12				
Straightness	0.0125 inch/ft [1.042 mm/m]				
Twist	0.25°/ft [0.25°/305mm]				



			40 Series	s (metric) - Co	ntinued			
	Slot Size	R Drop Lo	improves strength a	op Lock feature connection and vibration e				
Part Number	Part Image	Price per cm	Profile Size	Weight Class	Weight Ibs/ft [kg/m]	Moment of Inertia Lx (in ⁴ [cm ⁴])	Moment of Inertia Ly (in ⁴ [cm ⁴])	Drawing Link
<u>40-4080C</u>	SEC E	\$0.54		Standard	2 025 14 2521	.0621	2.846	PDF
<u>40-4080B</u>	E E	\$0.69	- Standard 2.925 [4.3		2.923 [4.333]	[25.834]	[118.477]	PDF
<u>40-4080CL</u>	Sec.	\$0.47		2.482 [3.694]	0.495	1.760	PDF	
<u>40-4080BL</u>	E CAS	\$0.59		Light	2.462 [3.694]	[20.592]	[73.258]	PDF
<u>40-8080C</u>	A A	\$0.78	80 x 80mm	Standard	4 004 10 0741	4.073	4.073	PDF
<u>40-8080B</u>	E THE	\$0.95		Standard	4.281 [6.371]	[169.520]	[169.520]	PDF

Extruded T-slotted rails have a thru Core Hole feature that can be used to attach various components to the end of the profile using:

- Self-tapping / thread-forming screws (no tapping needed)
- A tap to thread the core hole for a threaded fastener



Please Note: Prices on aluminum are closely tied to the market price. This allows us to offer the best savings possible if conditions are favorable; however, it also means that our prices may increase if market conditions warrant.



Deflection Calculations

Using the calculations below, find your approximate deflection* for a specific extrusion. See table below for variations.

As always when calculating, use diligence and work only in either imperial or metric units at one time.

- "E" = Modulus of Elasticity
- "F" = Force
- "I" = Moment of Inertia
- "L" = Length
- "W" = Weight

*for reference only

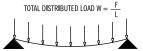
Supported Loads



CONCENTRATED LOAD AT CENTER (simply supported)

F

UNIFORMLY DISTRIBUTED LOAD (simply supported)



MAX DEFLECTION = $\frac{5}{84}$ $\frac{WL^4}{EI}$

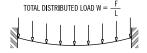
CONCENTRATED LOAD AT CENTER (between fixed supports)

F

MAX DEFLECTION =
$$\frac{FL^3}{192 EI}$$

MAX DEFLECTION = $\frac{FL^3}{48 EI}$

UNIFORMLY DISTRIBUTED LOAD (between fixed supports)





Aluminum 6063-T6 Properties							
Yield Strength 29,007 psi [200 MPa]							
Tensile Strength	33,359 psi [230 MPa]						
Modulus of Elasticity	10,000,000 psi [68.9 GPa]						

Cantilever Loads

CONCENTRATED LOAD AT CENTER (simply supported)



UNIFORMLY DISTRIBUTED LOAD (simply supported)

TOTAL DISTRIBUTED LOAD W =
$$\frac{F}{L}$$

MAX DEFLECTION = $\frac{WL^4}{8 EI}$

T-Slot Nuts

- Designed to fit into the T-slot cavity of extruded aluminum rails.
- Hammer nuts provide safe electrostatic discharging (ESD) connection.
- No machining required.
- Material: zinc plated steel

Material: zinc plated steel											
	T-Slot Nuts Selection										
Part Image	Nut Type	Installation	Holds Position Without Screw	ESD Connection							
00	Double Economy T-Nut			No							
0	Economy T-Nut										
(Tag)	Hammer Nut		No	Yes							
a	Slide-In Nut										
a rak	Roll-In Nut with Leaf Spring		No.	No							
and the second	Roll-In Nut with Spring Loaded Ball		Yes								



40 Series T-Slot Nuts									
Fits Slot Size									
Part Number	Part Image	Price	Nut Type	Thread Size	Pack Quantity	Drawing Link			
<u>161126</u>	10	\$8.25	Hammer Nut			PDF			
<u>162996</u>	-2ª	\$17.50	Roll-In Nut	10-32 UNF		PDF			
<u>162903</u>	•	\$9.50	Slide-In Nut		10	PDF			
<u>151097</u>	1200	\$9.50	Hammer Nut			PDF			
<u>151098</u>	a la	\$20.00	Roll-In Nut	1/4-20 UNC		PDF			
<u>162997</u>	and the second	\$17.50	Non-ill Nut			PDF			

T-Slot Nuts - Continued

		40 \$	Series T-Slot Nuts	- Continued						
Fits Slot Size										
Part Number	Part Image	Price	Nut Type	Thread Size	Pack Quantity	Drawing Link				
<u>162904</u>	121	\$9.50	Slide-In Nut	1/4-20 UNC		PDF				
<u>151099</u>	The second se	\$20.00	Roll-In Nut	5/16-18 UNC		PDF				
<u>162998</u>	1910	\$17.50	Kui-ili Nul	57 10-10 UNC		PDF				
<u>161129</u>	dè	\$8.00	Hammer Nut	- M4-0.7		PDF				
<u>162999</u>	and the	\$17.50	Roll-In Nut	IVI4-0. <i>1</i>		PDF				
<u>161130</u>	ne.	\$8.00	Hammer Nut	_	10	PDF				
<u>161120</u>	10	\$16.75	Roll-In Nut	M5-0.8		PDF				
<u>163000</u>	-	\$17.50	Kon-in Nut			PDF				
<u>151214</u>		\$9.00	Hammer Nut			PDF				
<u>162884</u>	a	\$9.75	Slide-In Nut	- M6-1.0		PDF				
<u>151215</u>	10	\$19.00	Roll-In Nut	1.0		PDF				
<u>163001</u>	no a	\$17.50	i von-itt i vut			<u>PDF</u>				

T-Slot Nuts - Continued

	40 Series T-Slot Nuts - Continued									
	Fits	Slot Size	40 Series (mm) 40 x40 40x80 8							
Part Number	Part Image	Price	Nut Type	Thread Size	Pack Quantity	Drawing Link				
<u>151213</u>	0	\$6.00	Economy T-Nut		10	PDF				
<u>148802</u>	2 3	\$5.50	Double Economy T-Nut		4	PDF				
<u>162885</u>	0	\$9.75	Slide-In Nut	M8-1.25		PDF				
<u>151216</u>	200	\$19.00	Roll-In Nut		10	PDF				
<u>163002</u>	a a	\$17.50	i von-itt Nut			PDF				

Fasteners

- Choose from 4 Head types in numerous lengths
- Hex socket head
- Select desired T-Slot nut style with corresponding thread size.
- Material: Black zinc plated or bright zinc plated steel, prevents corrosion better than typical black oxide coatings



			4	0 Series F	asteners			
	Fits	Slot Size		40 Series (mm)				
Part Number	Part Image	Price	Thread	Screw Length	Head Type	Color	Pack Quantity	Drawing Link
<u>162994</u>	(h)	\$8.00	#8-32 UNF	3/8 in	Button head socket cap screw			<u>PDF</u>
<u>161073</u>	Own	\$7.75	#0-52 011	1/2 in	Flat head socket cap screw			<u>PDF</u>
<u>162993</u>		\$7.50		3/8 in	Button head socket cap screw			<u>PDF</u>
<u>162995</u>	1 may	\$7.75		1/2 in	Socket head cap screw			<u>PDF</u>
<u>161046</u>	6	\$4.75	#10-32 UNF	1/2 11		Flat black		<u>PDF</u>
<u>161047</u>	0	\$5.00		5/8 in	Button head socket cap screw			<u>PDF</u>
<u>161048</u>	~	\$5.75		3/4 in				<u>PDF</u>
<u>161074</u>	0	\$6.25			Flat head socket cap screw		10	<u>PDF</u>
<u>151040</u>	0,	\$4.25		1/2 in	1/2 in Button head socket cap screw			<u>PDF</u>
<u>151041</u>	Ø.	\$5.25	-		Flanged button head socket cap screw	Gloss black		PDF
<u>161049</u>	0	\$4.75	1/4-20 UNC	9/16 in	Button head socket cap screw			<u>PDF</u>
<u>161075</u>	Com	\$6.25			Flat head socket cap screw	Flat black		<u>PDF</u>
<u>161050</u>		\$4.75		5/8 in	Button head socket cap screw			<u>PDF</u>
<u>161087</u>		\$4.00			Socket head cap screw			<u>PDF</u>

Fasteners - Continued

			40 Serie	es Fastene	ers - Continued			
	Fits	Slot Size		40 Series (mm)				
Part Number	Part Image	Price	Thread	Screw Length	Head Type	Color	Pack Quantity	Drawing Link
<u>161051</u>		\$4.75	- 1/4-20 UNC	3/4 in				PDF
<u>161052</u>	~	\$5.25	174 20 0110	1in	Button head socket cap screw	Flat black		<u>PDF</u>
<u>151100</u>	4	\$5.25		5/8 in				<u>PDF</u>
<u>151101</u>	Ø,	\$6.00		11/16 in	Flanged button head socket cap screw	Gloss black		<u>PDF</u>
<u>161053</u>	0	\$6.00	5/16-18 UNC	1/2 in		Flat black	10	<u>PDF</u>
<u>161054</u>		\$6.50		3/4 in	Button head socket cap screw			<u>PDF</u>
<u>161055</u>	7	\$7.50		1in				<u>PDF</u>
<u>161088</u>	3	\$2.25	-	8mm		-		PDF
<u>161089</u>		\$2.50	M4-0.7	10mm	Socket head cap screw			PDF
<u>161056</u>	Se la compañía de la comp	\$1.00	WI4-0.7		Button head socket cap screw			<u>PDF</u>
<u>161076</u>	Contraction of the second	\$1.50		12mm	Flat head socket cap screw			<u>PDF</u>
<u>161057</u>	5	\$1.25		10mm	Button head socket cap screw	Bright zinc		<u>PDF</u>
<u>161090</u>		\$2.50	MEDO	IUMM	Socket head cap screw			<u>PDF</u>
<u>161077</u>	Com	\$1.75	M5-0.8	12mm	Flat head socket cap screw			<u>PDF</u>
<u>161091</u>		\$2.75		ı∠mm	Socket head cap screw			PDF

Fasteners - Continued

			40 Serie	es Fastene	ers - Continued			
	Fits	Slot Size		40 Series (mm)	80x80			
Part Number	Part Image	Price	Thread	Screw Length	Head Type	Color	Pack Quantity	Drawing Link
<u>161058</u>	2	\$1.75	M5-0.8	12mm	Button head socket cap screw			<u>PDF</u>
<u>161092</u>		\$2.75		10mm	Socket head cap screw			<u>PDF</u>
<u>161078</u>	<u>e</u>	\$2.25			Flat head socket cap screw			<u>PDF</u>
<u>161059</u>	2	\$2.00		12mm	Button head socket cap screw		10	<u>PDF</u>
<u>161093</u>		\$2.75			Socket head cap screw	Bright zinc		<u>PDF</u>
<u>161079</u>	De	\$2.50		14mm	Flat head socket cap screw			<u>PDF</u>
<u>161060</u>	E	\$2.25			Button head socket cap screw			<u>PDF</u>
<u>161094</u>	2	\$3.00	- M6-1.0		Socket head cap screw			<u>PDF</u>
<u>161080</u>	0	\$2.50	100-1.0		Flat head socket cap screw			<u>PDF</u>
<u>161061</u>		\$2.50		16mm	Button head socket cap screw			<u>PDF</u>
<u>161095</u>	2	\$3.00			Socket head cap screw			<u>PDF</u>
<u>161062</u>		\$3.00		10	Button head socket cap screw			<u>PDF</u>
<u>161096</u>		\$3.25		18mm	Socket head cap screw			<u>PDF</u>
<u>161081</u>		\$2.75		20mm	Flat head socket cap screw			<u>PDF</u>
<u>161063</u>		\$3.00		2011111	Button head socket cap screw			<u>PDF</u>

Fasteners - Continued

	40 Series Fasteners - Continued											
	Fits	Slot Size	1	40 Series (mm)								
Part Number	Part Image	Price	Thread	Screw Length	Head Type	Color	Pack Quantity	Drawing Link				
<u>161097</u>		\$3.25	- M6-1.0	20mm	Socket head cap screw			<u>PDF</u>				
<u>161064</u>	8	\$3.25	WO-1.0	25mm	Button head socket cap screw			PDF				
<u>161082</u>	0	\$4.75			Flat head socket cap screw			<u>PDF</u>				
<u>161065</u>	×	\$4.25		12mm	Button head socket cap screw			<u>PDF</u>				
<u>161098</u>		\$4.75			Socket head cap screw			<u>PDF</u>				
<u>161066</u>	3	\$4.50			Button head socket cap screw	Bright zinc	10	<u>PDF</u>				
<u>161083</u>		\$5.00		14mm	Flat head socket cap screw			<u>PDF</u>				
<u>161099</u>	25	\$5.00			Socket head cap screw			<u>PDF</u>				
<u>161084</u>		\$5.50	M8-1.25		Flat head socket cap screw			<u>PDF</u>				
<u>161100</u>	and and a	\$5.50			Socket head cap screw			<u>PDF</u>				
<u>161067</u>	8	\$4.75		16mm	Button head socket cap screw			<u>PDF</u>				
<u>151183</u>	6.	\$4.75			Surren near souver rah strew	Gloss black		<u>PDF</u>				
<u>151184</u>	0	\$5.50			Flanged button head socket cap screw	GIUSS DIACK		<u>PDF</u>				
<u>161085</u>		\$5.50		18mm	Flat head socket cap screw			<u>PDF</u>				
<u>161068</u>	(Same)	\$5.25		1011111	Button head socket cap screw	Bright zinc		<u>PDF</u>				

Fasteners - Continued

	40 Series Fasteners - Continued												
	Fits Slot Size 40 Series (mm) 40 Se												
Part Number	Part Image	Price	Thread	Screw Length	Head Type	Color	Pack Quantity	Drawing Link					
<u>161101</u>	0	\$5.50		18mm	Socket head cap screw			PDF					
<u>151241</u>	(Second	\$4.50		20mm	Button head socket cap screw			PDF					
<u>161102</u>		\$5.75			Socket head cap screw			PDF					
<u>161086</u>		\$7.00	M8-1.25	0.5	Flat head socket cap screw	Bright zinc	10	PDF					
<u>161069</u>		\$5.25		25mm				PDF					
<u>161070</u>	5	\$8.00		40mm	Button head socket cap screw			PDF					
<u>118287</u>		\$2.50		25mm	Hammer head screw and flange nut	-	1	PDF					
		40	Series So	elf Formin	g / Tapping Screws								
	Fits	40 Series	40 5 40x	Series (mm)		Works with Alum 0.256" - 0.276" [{		liameter					
Part Number	Part Image	Price	Thread	Screw Length	Head Type	Color	Pack Quantity	Drawing Link					
<u>161105</u>	0	\$17.00		05	Self-Tapping Screw Button head socket cap			PDF					
<u>161106</u>	e	\$9.25	S7	25mm	Self-Tapping Screw Flanged button head socket cap T-40 Torx	Bright zinc	10	PDF					
<u>161107</u>	0	\$17.00		40mm	Self-Tapping Screw Button head socket cap			PDF					

Self Forming / Tapping Screw Installation

1.1.1

1-800-633-0405 For the latest **FATH**[®] **T-Slotted Rail Accessories**

Connecting Components

- Connects two or three T-slot rails together
- Recommended ADC Fastener based on part feature, slot Depth and core hole
- Material: varies by part

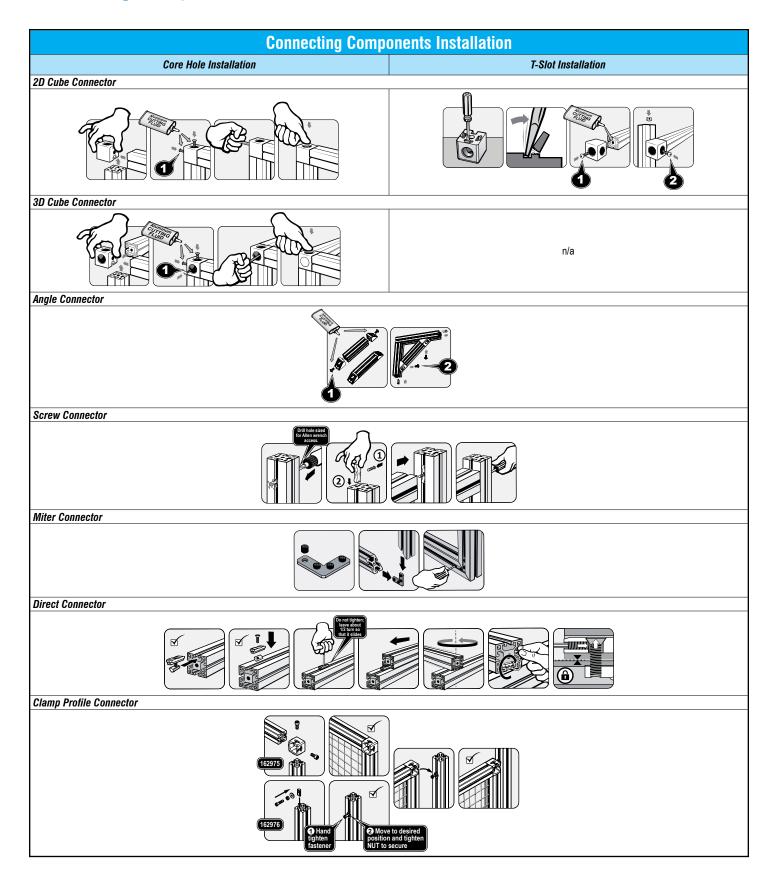
			40 Series (Connectin	g Compon	ients			
	Fits	Slot Size		Series (mm)	50×80				
						Recommen Fastener (ADC	ded Screw Part Number)		
Part Number	Part Image	Price	Description	Fits Profile	Material	Core Hole Attachment	*T-Slot Attachment	Pack Quantity	Drawing Link
<u>148958</u>	00	\$10.00	_ 2d Cube				404005		PDF
<u>166369</u>		\$12.00	Connector	40 x 40mm			<u>161085</u>	1	PDF
<u>148959</u>		\$11.50	3d Cube				<u>n/a</u>		PDF
<u>166370</u>		\$13.00	Connector		Die-cast aluminum	Fasteners Included (<u>161105</u>)			PDF
<u>151217</u>	141	\$13.50					Fasteners Included		<u>PDF</u>
<u>166371</u>	101	\$16.00					(<u>161067</u> and <u>151216</u>)		<u>PDF</u>
<u>151218</u>	1.7.1	\$13.50	Angle Connector	10.00			Fasteners Included		<u>PDF</u>
<u>166372</u>	10101	\$16.50		40 x 80mm			(<u>161068</u> and <u>151216</u>)		PDF
*T-Slot Nut 3 also	required.		·		·	·	·	·	

1-800-633-0405 For the latest

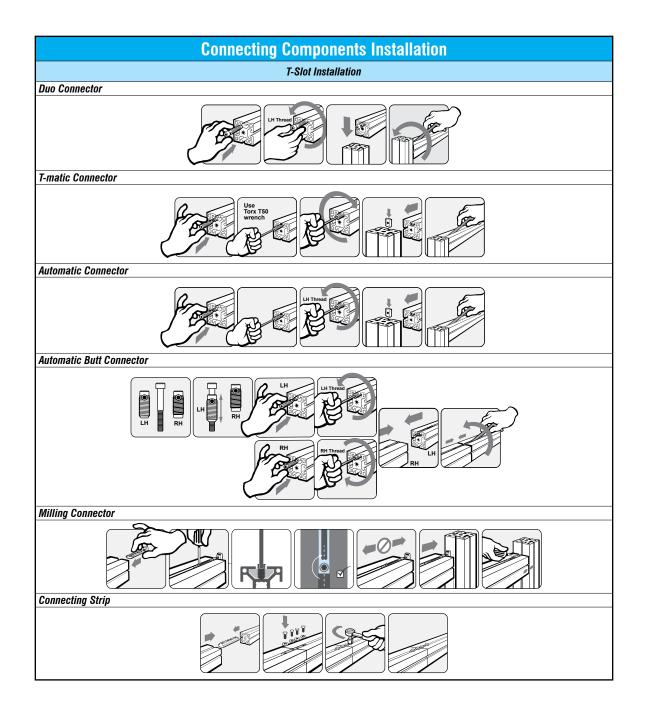
Connecting Components - Continued

		40 Se	eries Conne	cting Com	ponents -	Continue	d		
	Fits	Slot Size		40 Series (mm 40 x40 40 x80					
Part Number	Part Image	Price	Description	Fits Profile	Material	Recomme Fastener (ADU Core Hole Attachment	nded Screw C Part Number) *T-Slot Attachment 2	Pack Quantity	Drawing Link
<u>151102</u>		\$23.50	Duo Connector		Steel				PDF
<u>151103</u>	1 a	\$96.00	T-Matic Connector		Zinc plated steel			10	PDF
<u>151104</u>		\$59.00	Automatic Connector		Steel	n/a	n/a		PDF
<u>151105</u>		\$9.50	Automatic Butt Connector						PDF
<u>151106</u>	and the second	\$8.50	Milling Connector		Zinc plated				PDF
<u>151109</u>	0-0-0-0	\$15.50	Connecting Strip	All 40 Series	steel				PDF
<u>162891</u>		\$13.00	Direct Connector		Steel		Fasteners included	1	PDF
<u>162961</u>	(2) (2) (2) (2) (2) (2) (2) (2) (2) (2)	\$11.50	Miter Connector		Steel	n/a	M8-1.25 x 8mm set screw (4) included		PDF
<u>162975</u>	7.1	\$21.00	Clamp Profile Connector works with <u>162976</u>		Die-cast zinc	(2) included with kit	n/a		PDF
<u>162976</u>		\$5.50	Mounting Element works with <u>162975</u>		Steel	n/a	Fasteners included		PDF
<u>163009</u>	10	\$13.25	Screw Connector		Zinc plated steel	Designer's choice	n/a	10	PDF
*T-Slot Nut also rec	quired.			<u> </u>	1	1	1	1	l

Connecting Components - Continued



Connecting Components - Continued



1-800-633-0405 For the latest

Joining Plates

- Connects two or more T-slot rails together.
- Recommended ADC Fastener based on part feature and slot depth.
- Material: Anodized aluminum

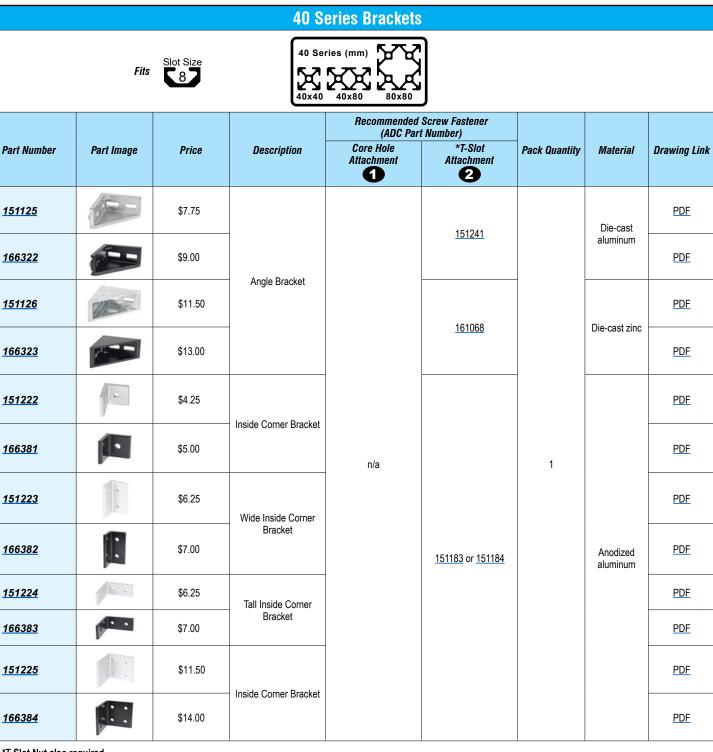
		40	0 Series Joinin	g Plates				
	Fits	Slot Size						
Part Number	Part Image	Price	Description	Recommended Screw Fastener *T-Slot Attachment (ADC Part Number)	Pack Quantity	Drawing Link		
<u>148850</u>	12.2	\$5.75				PDF		
<u>166373</u>		\$7.00				PDF		
<u>162986</u>	222	\$8.00				PDF		
<u>166374</u>	1955	\$11.00	Straight Flat Plate			PDF		
<u>148856</u>	2223	\$12.00				PDF		
<u>166375</u>	The second	\$14.00				PDF		
<u>148853</u>		\$11.50	- Square Flat Plate	<u>151183</u> or <u>151184</u>	1	PDF		
<u>166376</u>		\$14.00	Square rial riale			PDF		
<u>148858</u>	C	\$12.00	Rectangular Flat Plate			PDF		
<u>166377</u>		\$15.00				PDF		
<u>151219</u>		\$14.50				PDF		
<u>166378</u>	· · ·	\$17.00	- Flat Plate			PDF		
*T-Slot Nut also requ	uired.	<u> </u>	J			1		

Joining Plates - Continued

		40 Se	eries Joining Pl	ates - Cont'd		
	Fits	Slot Size	40 Series (mm) 40x40 40x80	50 x 80		
Part Number	Part Image	Price	Description	Recommended Screw Fastener *T-Slot Attachment (ADC Part Number)	Pack Quantity	Drawing Link
<u>151220</u>	• • •	\$16.50	T Shanad Flat Dista			PDF
<u>166379</u>		\$21.00	 T-Shaped Flat Plate 	<u>151183</u> or <u>151184</u>	1	PDF
<u>151221</u>		\$27.50	T-Shaped Flat Plate			PDF
<u>166380</u>		\$34.00	1-Shapeu Flat Flate			<u>PDF</u>
*T-Slot Nut also requ	ired.					

Brackets

- Connects two T-slot rails together at a 90° angle
- Recommended ADC Fastener based on part feature and slot depth
- Material: varies by part

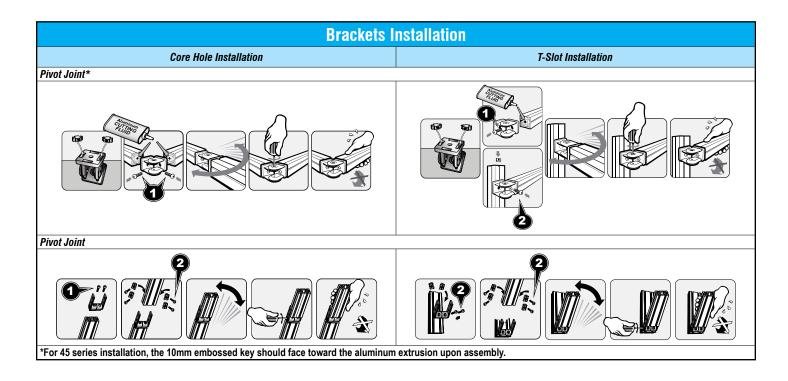


Brackets - Continued

			40 Series	Brackets - C	ont'd				
	Fits	Slot Size	40 Ser	$ \begin{array}{c} 40 \text{ Series (mm)} \\ 40 \text{ Adv} \\ 40$					
				Recommended (ADC Par	Screw Fastener t Number)				
Part Number	Part Image	Price	Description	Core Hole Attachment	*T-Slot Attachment 2	Pack Quantity	Material	Drawing Link	
<u>151226</u>	e	\$3.75	Gusseted Inside					<u>PDF</u>	
<u>166385</u>		\$4.00	Corner Bracket					PDF	
<u>151227</u>	C CL	\$9.00	Tall Gusseted Inside		<u>151183</u> or <u>151184</u>			PDF	
<u>166386</u>	20	\$11.00	Corner Bracket			1		PDF	
<u>148911</u>	2 6	\$6.75	Wide Gusseted Inside	n/a				PDF	
<u>166387</u>	0	\$8.00	Corner Bracket					PDF	
<u>151228</u>	10 10 1 10 1	\$14.50	Gusseted Inside					PDF	
<u>166388</u>		\$17.00	Corner Bracket					PDF	
<u>151229</u>	S.C.	\$29.50	- Pivot Joint					PDF	
<u>166389</u>	b ol	\$36.00	- Wordowite	<u>161105</u>	<u>161066</u>		Die-cast zinc	PDF	
<u>151230</u>		\$39.50	Pivot Joint With	101100				PDF	
<u>166390</u>	bi c.	\$47.00	Locking Handle					PDF	
*T-Slot Nut also r	equired.		·			·			

Brackets - Continued

	40 Series Brackets - Continued												
	Fits Slot Size												
Part Number	Part Image	Price	Description		Screw Fastener t Number) *T-Slot Attachment 2	Pack Quantity	Material	Drawing Link					
<u>163015</u>	L.L.	\$31.25	1-Slot Pivot Joint	161105	161068	1	Die-cast zinc/die-cast aluminum/ nylon	PDF					
<u>163018</u>	F	\$41.00	2-Slot Pivot Joint	<u>161105</u>	101000			PDF					
*T-Slot Nut also re	equired.		1		1			1					



For the latest prices, please check AutomationDirect.com.

1-800-633-0405 **FATH®** T-Slotted Rail Accessories

Bases

- Recommended ADC Fastener based on part features and extrusion core hole
- Material: varies by part





40 Series Bases												
	Fits	Slot Siz	e		40 Series (mm) 40 X 40 X 80 X 80 X 80 X 80 X 80 X 80 X							
Part Number	Part Image	Price	Diameter	Description	Fits	Load Rating kg [lb]	(ADC Par Core Hole Attachment	Screw Fastener t Number) *T-Slot Attachment	Pack Quantity	Material	Drawing Link	
<u>151232</u>		\$16.50		M12-1.75	40 x 80mm		<u>161105</u> (2) included with kit	2			PDF	
<u>151233</u>		\$23.00	-	Transport/Base Plate	80 x 80mm		<u>161105</u> (4) included with kit				PDF	
<u>162948</u>		\$20.00	-	M16-2.0	40 x 80mm	n/a	<u>161105</u> (2) included with kit		1	Die-cast zinc	PDF	
<u>162949</u>		\$25.00	-	Transport/Base Plate	— 80 x 80mm		<u>161105</u>				PDF	
<u>162950</u>	2 C	\$25.00	n/a	M20-2.5 Transport/Base Plate			(4) included with kit				PDF	
<u>151231</u>	8	\$4.50		M12-1.75 x 66mm Swivel Foot Threaded Rod with 15mm ball	Transport/Base Plate <u>151232</u> or <u>151233</u>	770 [1698]**		n/a			PDF	
<u>162938</u>	95	\$6.50		M16-2.0 x 100mm Swivel Foot Threaded Rod with 15mm ball	Transport/Base Plate <u>162948</u> or <u>162949</u>	1450 [3197]					PDF	
<u>162939</u>	35	\$11.00		M20-2.5 x 150mm Swivel Foot Threaded Rod with 15mm ball	Transport/Base Plate <u>162950</u>	2430 [5357]	n/a				PDF	
<u>151068</u>	6	\$4.00	1.57 in	Swivel Base		900 [1984]				Nylon	PDF	
<u>151071</u>	8	\$9.50	[39.0 mm]	With Anti-Slip Plate	Threaded Rod	3000 [6614]				Die-cast zinc	PDF	

Threaded rod load rating = 210kg [463lb] Swivel base load rating = 3000kg [6614lb] Swivel foot assembly load rating = 210kg [463lb]

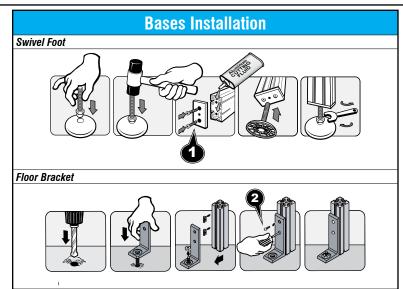
Bases - Continued

				40 Seri	ies Bases	- Continu	ued				
	Fits	Slot S	_	40 40 405	Series (mm)	50×80					
Part Number	Part Image	Price	Diameter	Description	Fits	Load Rating kg [lb]	Recommended (ADC Part Core Hole Attachment	Screw Fastener t Number) *T-Slot Attachment 2	Pack Quantity	Material	Drawing Link
<u>151069</u>		\$6.00	3.11 in								PDF
<u>151070</u>		\$6.00	[79.0 mm]) Swivel Base With Anti-Slip Plate	Any 15mm ball Threaded Rod	900 [1984]				Nylon	PDF
<u>151255</u>		\$10.00									PDF
<u>151256</u>		\$10.00	3.90 in					n/a			PDF
<u>151257</u>	~	\$24.00	[99.0 mm]			3500 [7716]		n/a	1	Die-cast	PDF
<u>151258</u>		\$24.00								zinc	PDF
<u>162933</u>	•	\$12.50	See 2D	Extended Swivel	Any 15mm ball	1000 [2204]				Nylon	PDF
<u>162934</u>	0.	\$27.00	drawing	Base	Threaded Rod	3000 [6613]				Die-cast zinc	PDF
Example: Threaded rod I Swivel base lo	o required. a swivel foot asse oad rating = 210k ad rating = 3000k sembly load rating	g [463lb] g [6614lb]	e part with the lowest	load rating, typi	cally the threa	aded rod.		·		

FATH T-Slotted Rail Accessories

Bases - Continued

	40 Series Bases - Continued												
	Fits	Slot S		40 5 40x	Series (mm) 40 40x80								
Part Number	Part Image	Price	Diameter	Description	Fits	Load Rating kg [lb]		Screw Fastener t Number) *T-Slot Attachment 2	Pack Quantity	Material	Drawing Link		
<u>162889</u>	A	\$24.50			40 x 40mm,						PDF		
<u>166391</u>	A	\$33.00		Foot Console	40 x 80mm			<u>161068</u>	1	Die-cast aluminum	PDF		
<u>162890</u>	Л	\$25.50	n/a			n/a	n/a				PDF		
<u>166392</u>	Д	\$35.00			40 x 80mm, 80 x 80mm						<u>PDF</u>		
<u>162960</u>		\$47.00		Support Bracket				M8-1.25 x 30mm (not sold by ADC)			<u>PDF</u>		
<u>162958</u>		\$11.50		Floor Bracket	All 40 Series			<u>161068</u>		Anodized aluminum	<u>PDF</u>		
*T-Slot Nut also	o required.												

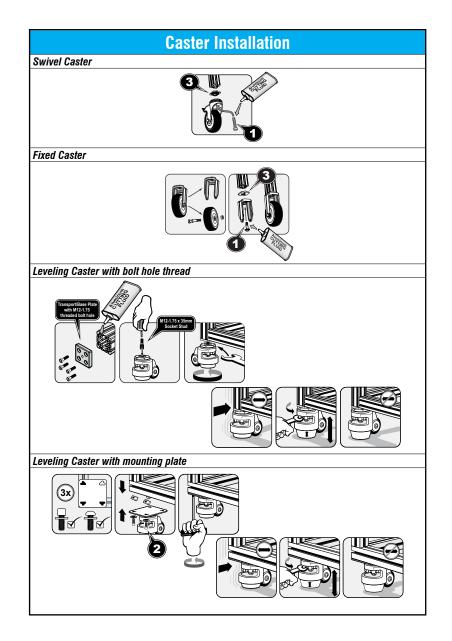


Casters

- Recommended ADC Fastener based on part feature and core hole
- Material: varies by part

				40 Series	Casters					
	Fits	Slot Size		40 Series (mm)						
Part Number	Part Image	Price	Description	Requires	Load Rating kg [lb]		Screw Fastener t Number) *T-Slot Attachment 2	Pack Quantity	Material	Drawing Link
<u>151134</u>	J	\$47.00	Swivel Caster (requires Swivel Caster Adapter Plate <u>151136)</u>	n/a	122 [269]	<u>161107</u>			Thermoplastic polyurethane/	PDF
<u>151135</u>	5	\$40.50	Fixed Caster (requires Fixed Fixed Caster Adapter Plate <u>161040)</u>	iva	122 [203]	<u>161106</u>	n/a		nylon/steel	PDF
<u>151136</u>	۲	\$4.50	Swivel Caster Adapter Plate	Requires Swivel Caster <u>151134)</u>	n/a			1	Steel	<u>PDF</u>
<u>161040</u>	.0, ,0,	\$3.50	3 Fixed Fixed Caster Adapter Plate	Requires Fixed Caster <u>151135</u>	11/a				Die-cast zinc	PDF
<u>151137</u>	J	\$62.00	Swivel Caster	n/a	122 [269]		<u>161053</u>		Thermoplastic polyurethane/	PDF
<u>151138</u>	3	\$49.00	Fixed Caster	ina	122 [200]				nylon/steel	PDF
<u>163010</u>		\$40.00		Transport / Base Plate with	250 [551]	n/a	n/a			PDF
<u>163011</u>		\$52.00	Leveling Caster	M12-1.75 threaded hole	500 [1102]		11/a		Die-cast aluminum/	PDF
<u>163012</u>	3	\$41.00	Levening Caster	n/a	250 [551]		161060		steel/nylon/ rubber	PDF
<u>163013</u>		\$56.00		n/a	500 [1102]		<u>161060</u>			PDF
*T-Slot Nut also	required		1	1	1	1	1	1	1	

Casters - Continued



Hinges

- Recommended ADC Fastener based on part feature and slot depth
- Material: varies by part



			40 Ser	ies Hinges					
Fits Slot Size 40 Series (mm) $40 \times 40 \times 80$ 80×80									
Part Number	Part Image	Price	Description	Recommended Screw Fastener *T-Slot Attachment (ADC Part Number)	Pack Quantity	Material	Drawing Link		
<u>151139</u>		\$7.25	Left-Hand Detachable Combination Hinge				PDF		
<u>151140</u>		\$7.25	Right-Hand Detachable Combination Hinge			Fiberglass reinforced plastic	<u>PDF</u>		
<u>151141</u>		\$7.25	Non-Detachable Combination Hinge				<u>PDF</u>		
<u>151142</u>		\$12.50	Non-Detachable Combination Hinge With Locking Lever	<u>161080</u>	1		PDF		
<u>151143</u>	a a a	\$18.00	Left-Hand Detachable Combination Hinge				PDF		
<u>151144</u>	E E	\$18.00	Right-Hand Detachable Combination Hinge			Die-cast aluminum	PDF		
<u>151145</u>	B L B	\$18.00	Non-Detachable Combination Hinge				PDF		
*T-Slot Nut also requi	red				1				

Panel and Door Elements

- Recommended ADC Fastener based on part feature and slot depth
- Material: varies by part



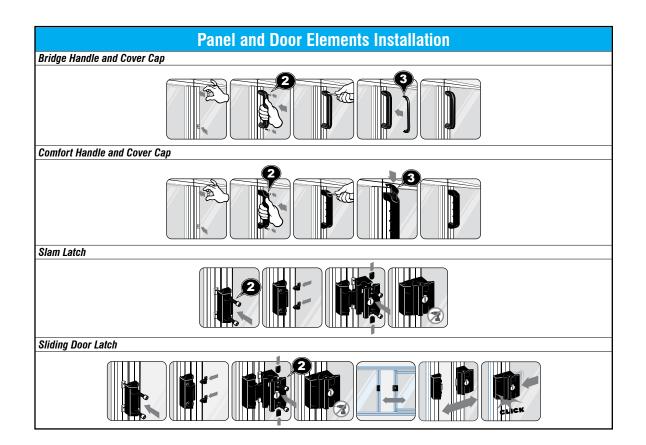
		4	0 Series Panel	and Door	Elements			
	Fits	Slot Size	40 Series					
Part Number	Part Image	Price	Description		Screw Fastener t Number) *T-Slot Attachment 2	Pack Quantity	Material	Drawing Link
<u>151146</u>	~	\$6.00			<u>161063</u>			PDF
<u>151147</u>	~	\$6.00	 Bridge Handle 		<u>161067</u>		Fiberglass reinforced plastic	PDF
<u>151148</u>	\smile	\$6.25	Cover Cap 3		n/a	1		PDF
<u>151149</u>	-	\$6.50	Comfort Handle	n/a	<u>161068</u>			PDF
<u>151150</u>	~~	\$2.25	Cover Cap 3		n/a			PDF
<u>151151</u>	-	\$12.50	Comfort Handle		<u>161054</u>			<u>PDF</u>
<u>151152</u>	~~~	\$3.00	Cover Cap 3		n/a			PDF
<u>151153</u>	0	\$33.50	Machine Handle		<u>161099</u>			PDF
<u>151154</u>	-	\$47.00	Compact Slam Latch					PDF
<u>151155</u>		\$58.00	Compact Sliding Door Latch		<u>161061</u>		Die-cast aluminum	PDF
<u>162971</u>		\$33.00	Sliding Door Guide	Fasteners included	n/a		Die-cast aluminum/nylon	PDF
<u>151156</u>	6	\$37.00	Emergency Opener	n/a	<u>161060</u>		Fiberglass reinforced plastic	PDF
*T-Slot Nut also requ	ired							

FATH T-Slotted Rail Accessories

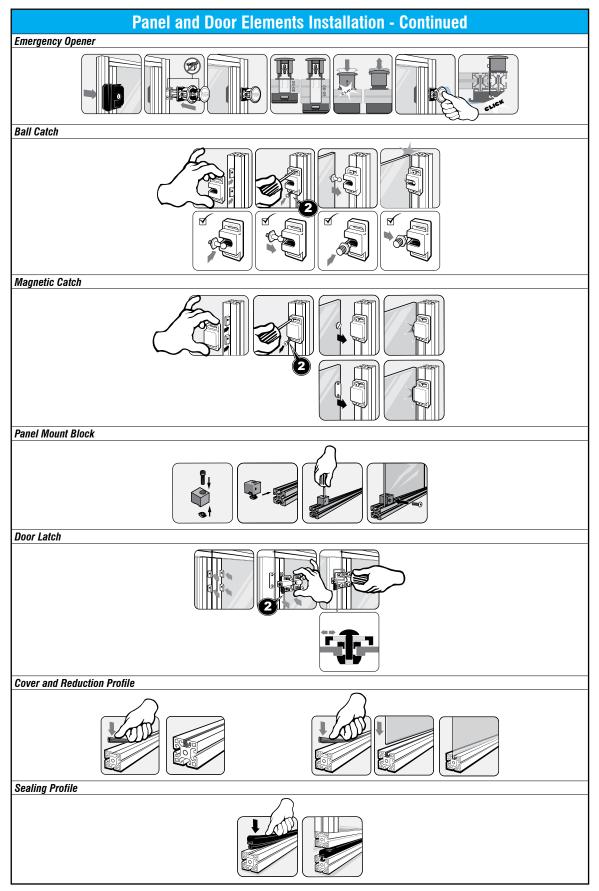
			es Panel and D)oor Eleme	nts - Conti	nued		
	Fits	Slot Size	40 Series					
Part Number	Part Image	Price	Description		Screw Fastener t Number) *T-Slot Attachment 2	Pack Quantity	Material	Drawing Link
<u>151157</u>		\$7.25	Ball Catch		<u>161063</u>		Fiberglass reinforced plastic	PDF
<u>151158</u>	11 11 M	\$14.50	Double Ball Catch		<u>161076</u>		Brass	<u>PDF</u>
<u>151159</u>		\$23.00	Door Latch	_	<u>161061</u>		Die-cast zinc	PDF
<u>162963</u>		\$8.50	Magnetic Catch	n/a	<u>161063</u>		Nylon/steel	PDF
<u>162913</u>	2	\$5.00	- Panel Holder		161068	1	Anodized aluminum	PDF
<u>162918</u>	•	\$6.00					aluminum	<u>PDF</u>
<u>162924</u>	6 e	\$5.75	- Panel Mount Block		Fasteners		Lacquered aluminum	<u>PDF</u>
<u>162925</u>		\$5.75			included		Powder-coated aluminum	PDF
<u>162928</u>		\$525.00	Sealing Profile		n/a		Nitrile rubber	<u>PDF</u>
<u>162977</u>	þþ	\$8.50	Hanger		<u>161059</u>	1	Die-cast zinc	PDF
<u>162978</u>		\$3.00	- Panel Uni-Block		n/a	10	Nylon	PDF
<u>162979</u>		\$3.00			I//d		туюн	PDF
*T-Slot Nut also req	uired							

FATH T-Slotted Rail Accessories

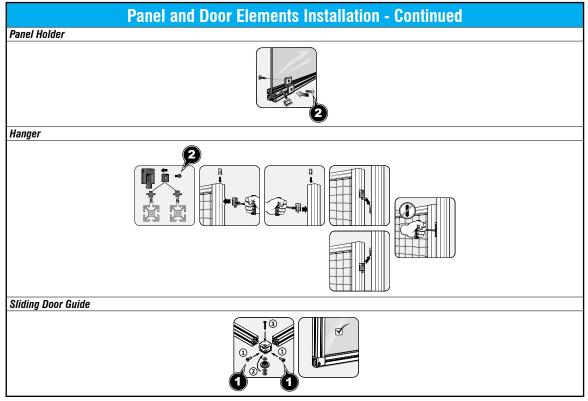
		40 Seri	es Panel and D	oor Eleme	nts - Contii	nued			
	Fits	Slot Size	40 Series (mm) 40 x 80 40 x 80 40 x 80 40 x 80 40 x 80 40 x 80						
Part Number	Part Image	Price	Description		Screw Fastener t Number) *T-Slot Attachment	Pack Quantity	Material	Drawing Link	
<u>151160</u>		\$58.00	Sealing Strip			2	PVC/TPE	PDF	
<u>151163</u>		\$25.00	0		n/a	1	Nitrile rubber	<u>PDF</u>	
<u>151165</u>		\$91.00	- Cover Profile			05		PDF	
<u>151164</u>		\$115.00	Cover And Reduction Profile			25	Polypropylene	PDF	
*T-Slot Nut also req	uired		1		1		1	1	



1-800-633-0405 FATH[®] T-Slotted Rail Accessories



FATH T-Slotted Rail Accessories



-

Adjust side screws for optimum sliding

a2

performance

1-800-633-0405 For the latest **FATH® T-Slotted Rail Accessories**

Slides and Rollers

Linear Bearings

- No Shimming required!
- Verified fit with SureFrame 15 & 40 Series
- Static Load rating (Co) up to 4,000 N (900 lbf)
- Single and Double Flange Styles
- Available in Black or Silver
- Optional Brake Assemblies

Note: Not all Slot size 8 profiles are made the same, so it is important to confirm that the "a2" dimension of the profile is 3.0-4.5mm for adequate engagement and ultimate slide performance.

umensit	on of the profile is	510-41511	in for adequat			-	and Rolle	K 29			
	Fits	Slot S			40 5	Series (mm					
Part Number	Part Image	Price	Description	Fits	Pack Quantity	Static (Co) N[lbf]	Loa Reverse Static (-Co) N[lbf]	ad Ratings Roll Moment (Mr) N-m[lbf-ft]	Yaw Moment (My) N-m[lbf-ft]	Material	Drawing Link
<u>166393</u>	X	\$63.00	3-slot, double flange,			1000	500	40	150		PDF
<u>166394</u>	V	\$63.00	short linear bearing	40 x 40mm,		[225]	[112]	[29]	[111]		PDF
<u>166395</u>	No. 1	\$126.00	3-slot, double flange,	40 x 80mm				80	200		PDF
<u>166396</u>		\$130.00	long linear			2000	1000	[59]	[147]		PDF
<u>166397</u>	a ford	\$80.00	4-slot, double flange,	- 40 x 80mm,		[450]	[225]	50	150		PDF
<u>166398</u>		\$84.00	short linear bearing					[37]	[111]	Aluminum/	PDF
<u>166399</u>	and and a second second	\$157.00	4-slot, double flange,	80 x 80mm	1	4000	2000	100	200	die-cast zinc/ polyoxymethylene (POM)	<u>PDF</u>
<u>166400</u>		\$168.00	long linear bearing			[889]	[450]	[74]	[147]		PDF
<u>166401</u>		\$60.00	3-slot, single flange,			1000	500	40	150		PDF
<u>166402</u>		\$63.00	short linear bearing	40 x 40mm,		[225]	[112]	[29]	[111]		PDF
<u>166403</u>	A STATE	\$120.00	3-slot, single	80 x 80mm			1000	00	200		PDF
<u>166404</u>		\$126.00	flange, long linear bearing			2000 [450]	1000 [225]	80 [59]	200 [147]		PDF

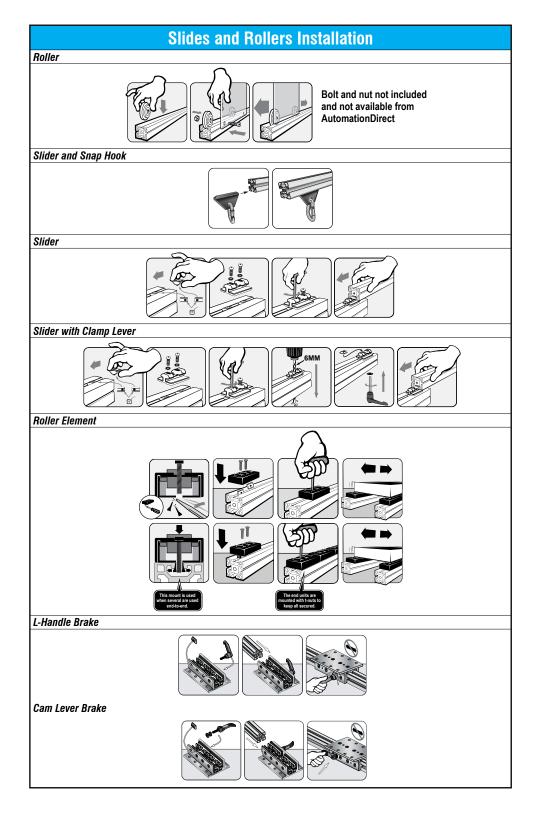
1-800-633-0405 For the latest

Slides and Rollers - Continued



			40 Series Slides	and Roll	ers - Co	ont'd			
	Fits	Slot Size	XX						
Part Number	Part Image	Price	Description	Fits	Pack Quantity	Recommended Screw Fastener T-Slot Attachment	Material	Drawing Link	
<u>166349</u>	-	\$45.00	Cam Lever Brake	All 40 Series		n/a	Plastic/steel	<u>PDF</u>	
<u>166350</u>	5	\$28.00	L-Handle Brake	Bearings		liva	F IdSUUSIEEI	<u>PDF</u>	
<u>151168</u>	Notice and	\$18.00	Slider			Forther on included	Rubber/plastic/ steel	<u>PDF</u>	
<u>151169</u>	Canada Tara I	\$36.00	Slider With Clamp Lever	n/a		Fasteners included		<u>PDF</u>	
<u>148974</u>	0	\$9.50	Roller			1		Nylon	<u>PDF</u>
<u>151166</u>		\$4.50	Slider			n/a	Glass-filled nylon	<u>PDF</u>	
<u>151089</u>		\$4.50	Snap Hook	Slider <u>151166</u>			Zinc plated steel	<u>PDF</u>	
<u>163020</u>	June	\$14.50	Roller Element With Guide	All 40 Series		Fasteners included	Thermoplastic polyurethane/	<u>PDF</u>	
<u>163021</u>	Delet	\$14.50	Roller Element Without Guide				nylon/steel	<u>PDF</u>	

Slides and Rollers - Continued



Monitor Mounts

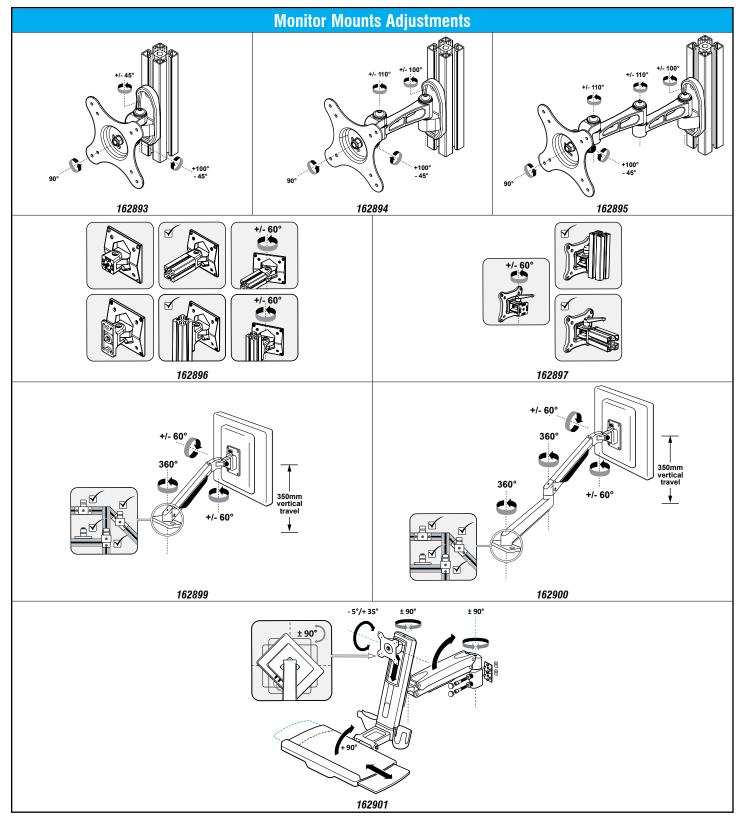




			40 Series Monitor N	lounts			
Durable steel	ware included for several	Fits Slot S	Size	ጜጜ	• VESA Mounting Sta Ø 100 X 100rm Ø 75 X 75mm Ø 4X M4-0.7 Threade •	• Indurd d Holes •	
Part Number	Part Image	Price	Description	Load Rating kg [lb]	Pack Quantity	Installation Instructions Link	Drawing Link
<u>162893</u>	By	\$42.00				PDF	<u>PDF</u>
<u>162894</u>	F X	\$50.00	Swivel Monitor Mount			PDF	<u>PDF</u>
<u>162895</u>		\$58.00		15 [33.1] -	1	PDF	PDF
<u>162896</u>	H	\$92.00	Monitor Mounting Joint			PDF	PDF
<u>162897</u>	E	\$92.00	Monitor Holder			PDF	PDF
<u>162899</u>	i i i i i i i i i i i i i i i i i i i	\$325.00	4-Axis Mounting Support			PDF	PDF
<u>162900</u>		\$394.00	5-Axis Mounting Support	10 [22.0]		PDF	PDF
<u>162901</u>		\$630.00	4-Axis Workstation	8 [17.6]		PDF	PDF

FATH T-Slotted Rail Accessories

Monitor Mounts - Continued

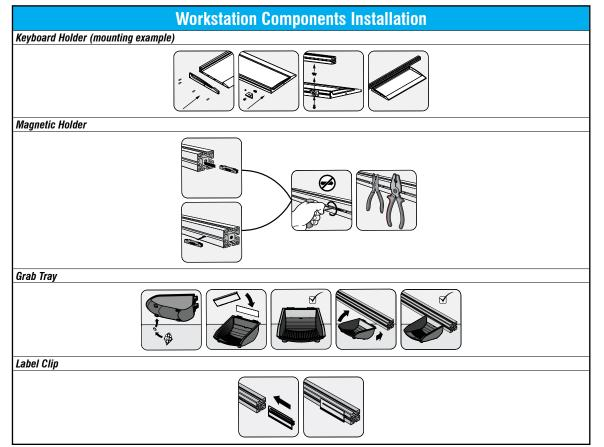


FATH T-Slotted Rail Accessories

Workstation Components



			40 Series Workstation Comp	onents			
	Fits	Slot Size	40 Series (mm) 40x40 40x80 80x80				
Part Number	Part Image	Price	Description	Load Rating kg [lb]	Pack Quantity	Material	Drawing Link
<u>162902</u>		\$185.00	Keyboard Holder (requires mounting solution, designer's choice)			Aluminum/nylon	<u>PDF</u>
<u>162906</u>		\$8.00	Magnetic Holder			Nylon/steel	PDF
<u>162909</u>		\$5.50	Top Angle Clamp	n/a	1	Nylon/steel	PDF
<u>162964</u>		\$9.00	Grab Tray			Nylon	<u>PDF</u>
<u>162965</u>		\$2.00	Label Clip			PVC	PDF

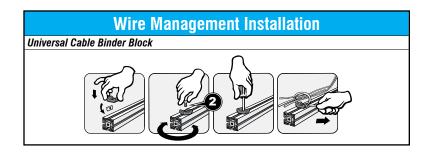


1-800-633-0405 For the latest

Wire Management



			40 Series Wire I	Vlanage	ement		
	Fits	Slot Size	40 Series (mm) 40x40 40x80				
Part Number	Part Image	Price	Description	Pack Quantity	Recommended Screw Fastener *T-Slot Attachment 2 (ADC Part Number)	Material	Drawing Link
<u>151162</u>		\$93.00	Conduit Cover 2000mm long	2		Polypropylene	PDF
<u>151174</u>		\$15.50	Cross Cable Binding Block	10	n/a	Nylon	<u>PDF</u>
<u>151175</u>	9	\$64.00	Hook And Loop			Glass-filled nylon/ polypropylene	<u>PDF</u>
<u>151176</u>	~	\$38.50	Clip Cable Binder With Hammer			Nylon/rubber	<u>PDF</u>
<u>151177</u>	Fr	\$28.50	Ground Connector	1	Fasteners included	Glass-filled nylon/ copper/steel	PDF
<u>151178</u>	AND THE REAL	\$4.00	Grounding Terminal			Steel/brass	<u>PDF</u>
<u>162982</u>	•	\$7.50	Universal Cable Binder Block	10	<u>161058</u>	Nylon	PDF
*T-Slot Nut also requir	ed						



1-800-633-0405 **FATH® T-Slotted Rail Accessories**

Miscellaneous Accessories



			40 Series Mis	scellan	eous Aco	essories			
	Fits	Slot Size	40 Seria 40 x40	es (mm) 40x80	57 2 80×80				
Part Number	Part Image	Price	Description	Requires	Fits Profile	Recommended Screw Fastener *T-Slot Attachment 2 (ADC Part Number)	Pack Quantity	Material	Drawing Link
<u>151234</u>		\$16.50			40 x 40mm				PDF
<u>151235</u>		\$20.50	End Cap		40 x 80mm		10	Glass-filled nylon	PDF
<u>151236</u>		\$32.00			80 x 80mm	n/a			<u>PDF</u>
<u>151091</u>		\$6.00	Step Dumper	n/a	All 40 Series			Rubber/zinc- plated steel	<u>PDF</u>
<u>151170</u>		\$9.00	Stop Bumper		All 40 Series		1		<u>PDF</u>
<u>162973</u>		\$3.25	Sensor Mounting Block for 8mm proximity sensor			BHCS M4-0.7 x 25mm			PDF
<u>162974</u>		\$3.25	Sensor Mounting Block for 12mm proximity sensor			(not sold by ADC)			PDF
<u>162929</u>		\$252.00	Side Protection Profile		All 40 Series		5		PDF
<u>162930</u>	(III)	\$284.00	Corner Protection Profile					Thermoplastic	<u>PDF</u>
<u>162931</u>		\$28.00	Cover Cap for Side	<u>162929</u> or <u>162930</u>		n/a	10	rubber	<u>PDF</u>
<u>162932</u>		\$21.00	Cover Cap for Corner	<u>162930</u>					<u>PDF</u>
*T-Slot Nut also re	equired					1	1		

1-800-633-0405 For the latest

Miscellaneous Accessories - Continued

	Workstation Components Installation
Sensor Mounting Block	
Side Protection Profile	
Corner Protection Profile	
Payor Pan for Sida	
Cover Cap for Side	\frown
Cover Cap for Corner	