1-800-633-0405 frame[®] Aluminum T-Slotted Rail

30 Series Metric T-Slotted Aluminum Rail

SureFrame[™] T-slotted aluminum rails are extruded exclusively for AutomationDirect, with features, quality, and performance you expect. SureFrame T-slotted rails are compatible with other popular brands.

- Cut to length in 0.01 cm increments
- Minimum cut length: 15.24 cm
- Maximum cut length: 228.0 cm
- Cut accuracy: +/- 0.015 cm [0.15mm]
- Corrosion and UV resistant



Properties					
Material	Aluminum 6063-T6				
Finish	Clear Anodize				
Hardness	Webster Model B 11-12				
Straightness	0.0125 inch/ft [1.042 mm/m]				
Twist	0.25°/ft [0.25°/305mm]				



	30 Series (metric)									
	Slot Size	Core Hole Ø 7.3	^{3 mm}	30 Series (mm) 30 x 30 x 60 60 x 60			T -Slot Drop Lock feature improves connection strength and vibration resistance			
Part Number	Part Image	Price per cm	Profile Size	Weight Class	Weight Ibs/ft [kg/m]	Moment of Inertia Lx (in ⁴ [cm ⁴])	Moment of Inertia Ly (in ⁴ [cm ⁴])	Drawing Link		
<u>30-3030C</u>		\$0.13	30 x 30mm		0.605 [0.900]	0.068 [2.829]	0.068 [2.829]	<u>PDF</u>		
<u>30-3060C</u>		\$0.21	30 x 60mm	Standard	1.058 [1.574]	0.130 [5.408]	0.473 [19.677]	<u>PDF</u>		
<u>30-6060C</u>	a ce	\$0.31	60 x 60mm		1.681 [2.502]	0.871 [36.234]	0.871 [36.234]	PDF		

Extruded T-slotted rails have a thru Core Hole feature that can be used to attach various components to the end of the profile using:

• Self-tapping / thread-forming screws (no tapping needed)

• A tap to thread the core hole for a threaded fastener



4 Places

Please Note: Prices on aluminum are closely tied to the market price. This allows us to offer the best savings possible if conditions are favorable; however, it also means that our prices may increase if market conditions warrant.

29,007 psi [200 MPa]

33,359 psi [230 MPa]

10,000,000 psi [68.9 GPa]



Deflection Calculations

Using the calculations below, find your approximate deflection* for a specific extrusion. See table below for variations.

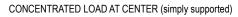
As always when calculating, use diligence and work only in either imperial or metric units at one time.

- "E" = Modulus of Elasticity
- "F" = Force
- "I" = Moment of Inertia
- "L" = Length
- "W" = Weight

*for reference only

Supported Loads





F J

UNIFORMLY DISTRIBUTED LOAD (simply supported)

CONCENTRATED LOAD AT CENTER (between fixed supports)

F

MAX DEFLECTION =
$$\frac{FL^3}{192 EI}$$

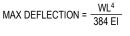
5 <u>WL</u>⁴ 84 El

MAX DEFLECTION = $\frac{FL^3}{48 EI}$

MAX DEFLECTION =

UNIFORMLY DISTRIBUTED LOAD (between fixed supports)





Yield Strength

Tensile Strength

Modulus of Elasticity

CONCENTRATED LOAD AT CENTER (simply supported)



Aluminum 6063-T6 Properties

UNIFORMLY DISTRIBUTED LOAD (simply supported)

TOTAL DISTRIBUTED LOAD W =
$$\frac{F}{L}$$

MAX DEFLECTION = $\frac{WL^4}{8 \text{ El}}$

T-Slot Nuts

- Designed to fit into the T-slot cavity of extruded aluminum rails.
- Hammer nuts provide safe electrostatic discharging (ESD) connection.
- No machining required.
- Material: zinc plated steel

• Material: zinc plated steel								
	T-8	Slot Nuts Select	ion					
Part Image	Nut Type	Installation	Holds Position Without Screw	ESD Connection				
2 2	Double Economy T-Nut			No				
0	Economy T-Nut							
	Hammer Nut		No					
a	Slide-In Nut							
TOT	Roll-In Nut with Leaf Spring		No.	No				
and the	Roll-In Nut with Spring Loaded Ball		Yes					



	30 Series T-Slot Nuts								
	Fits	Slot Size	30 Series (mm) 30x30 30x60						
Part Number	Part Image	Price	Nut Type	Thread Size	Pack Quantity	Drawing Link			
<u>161126</u>	10	\$8.25		10-32 UNF	10	PDF			
<u>151097</u>		\$9.50	Hammer Nut	1/4-20 UNC		PDF			
<u>161127</u>	1¢	\$8.00	-			PDF			
<u>161116</u>	TRA	\$16.75	Roll-In Nut	- M4-0.7		PDF			
<u>161128</u>	10.	\$8.00	Hammer Nut	115.0.0		PDF			
<u>161117</u>	TRA	\$16.75	Roll-In Nut	- M5-0.8		PDF			

T-Slot Nuts - Continued

	30 Series T-Slot Nuts - Continued									
Fits Slot Size 30 Series (mm) 50 $50 \times 60 \times 60$										
Part Number	Part Image	Price	Nut Type	Thread Size	Pack Quantity	Drawing Link				
<u>151179</u>	0	\$6.50	Economy T-Nut		10	PDF				
<u>151180</u>	2 2	\$5.25	Double Economy T-Nut		4	PDF				
<u>151181</u>		\$9.00	Hammer Nut	M6-1.0		PDF				
<u>161118</u>	-10	\$16.75	Poll In Nut		10	PDF				
<u>151182</u>	TON	\$19.00	Roll-In Nut	M8-1.25		PDF				

Fasteners

Choose from 4 Head types in numerous lengths

- Hex socket head
- Select desired T-Slot nut style with corresponding thread size.
- Material: Black zinc plated or bright zinc plated steel, prevents corrosion better than typical black oxide coatings



			3	O Series F	asteners					
	Fits Slot Size									
Part Number	Part Image	Price	Thread	Screw Length	Head Type	Color	Pack Quantity	Drawing Link		
<u>162994</u>	e	\$8.00	#8-32 UNF	3/8 in	Button head socket cap screw			PDF		
<u>161073</u>	Com	\$7.75		1/2 in	Flat head socket cap screw			<u>PDF</u>		
<u>162993</u>	G	\$7.50		3/8 in	Button head socket cap screw			PDF		
<u>162995</u>		\$7.75	#10-32 UNF	1/2 in	Socket head cap screw	Flat black	10	PDF		
<u>161046</u>		\$4.75		1/2 111	- Button head socket cap screw			PDF		
<u>161047</u>	~	\$5.00		5/8 in				<u>PDF</u>		
<u>161048</u>	~	\$5.75		3/4 in				PDF		
<u>161074</u>	0	\$6.25			Flat head socket cap screw			PDF		
<u>151040</u>	•	\$4.25		1/2 in	Button head socket cap screw			PDF		
<u>151041</u>	Ø.	\$5.25			Flanged button head socket cap screw	Gloss black		PDF		
<u>161049</u>	0	\$4.75	1/4-20 UNC	9/16 in	Button head socket cap screw			PDF		
<u>161075</u>	Can .	\$6.25			Flat head socket cap screw	Flat black		PDF		
<u>161050</u>		\$4.75		5/8 in	Button head socket cap screw	- Flat black		PDF		
<u>161087</u>		\$4.00			Socket head cap screw			PDF		

			30 Serie	es Fastene	ers - Continued			
	Fits	Slot Size		30 Series (mm)				
Part Number	Part Image	Price	Thread	Screw Length	Head Type	Color	Pack Quantity	Drawing Link
<u>161051</u>	(hanno)	\$4.75	- 1/4-20 UNC	3/4 in	Button head socket cap screw	Flat black		PDF
<u>161052</u>		\$5.25	1/4-20 0110	1in				<u>PDF</u>
<u>161088</u>	0	\$2.25		8mm	0			<u>PDF</u>
<u>161089</u>		\$2.50		10	Socket head cap screw		10	<u>PDF</u>
<u>161056</u>	2	\$1.00	M4-0.7	10mm	Button head socket cap screw	Bright zinc		PDF
<u>161076</u>	(Stanning	\$1.50		12mm	Flat head socket cap screw			PDF
<u>161057</u>	2	\$1.25			Button head socket cap screw			PDF
<u>161090</u>	0	\$2.50		10mm	Socket head cap screw			PDF
<u>161077</u>	e la composition de la composi	\$1.75	M5-0.8		Flat head socket cap screw			<u>PDF</u>
<u>161091</u>		\$2.75		12mm	Socket head cap screw			<u>PDF</u>
<u>161058</u>	23	\$1.75			Button head socket cap screw			<u>PDF</u>
<u>161092</u>		\$2.75		10mm	Socket head cap screw			PDF
<u>161078</u>	<u>e</u>	\$2.25			Flat head socket cap screw			<u>PDF</u>
<u>161059</u>	2	\$2.00	- M6-1.0	12mm	Button head socket cap screw			<u>PDF</u>
<u>161093</u>	Si and	\$2.75			Socket head cap screw			<u>PDF</u>

			30 Seri	es Fastene	ers - Continued					
	Fits Slot Size 30 Series (mm) 30 Se									
Part Number	Part Image	Price	Thread	Screw Length	Head Type	Color	Pack Quantity	Drawing Link		
<u>161079</u>		\$2.50			Flat head socket cap screw			<u>PDF</u>		
<u>161060</u>	E	\$2.25		14mm	Button head socket cap screw			<u>PDF</u>		
<u>161094</u>	e la	\$3.00			Socket head cap screw			<u>PDF</u>		
<u>161080</u>		\$2.50			Flat head socket cap screw			<u>PDF</u>		
<u>161061</u>	8	\$2.50		16mm	Button head socket cap screw			<u>PDF</u>		
<u>161095</u>	e la	\$3.00	M6-1.0		Socket head cap screw			<u>PDF</u>		
<u>161062</u>		\$3.00		18mm	Button head socket cap screw			<u>PDF</u>		
<u>161096</u>	0	\$3.25			Socket head cap screw	Bright zinc	10	<u>PDF</u>		
<u>161081</u>		\$2.75			Flat head socket cap screw			<u>PDF</u>		
<u>161063</u>		\$3.00		20mm	Button head socket cap screw			<u>PDF</u>		
<u>161097</u>		\$3.25			Socket head cap screw			<u>PDF</u>		
<u>161064</u>	Se la construcción de la constru	\$3.25		25mm	Button head socket cap screw			<u>PDF</u>		
<u>161082</u>	0	\$4.75			Flat head socket cap screw			<u>PDF</u>		
<u>161065</u>	8	\$4.25	M8-1.25	12mm	Button head socket cap screw			<u>PDF</u>		
<u>161098</u>	e)	\$4.75			Socket head cap screw			<u>PDF</u>		

			30 Seri	es Fastene	ers - Continued					
	Fits Slot Size									
Part Number	Part Image	Price	Thread	Screw Length	Head Type	Color	Pack Quantity	Drawing Link		
<u>161066</u>	E	\$4.50			Button head socket cap screw			PDF		
<u>161083</u>		\$5.00		14mm	Flat head socket cap screw		10	<u>PDF</u>		
<u>161099</u>	2	\$5.00		-	Socket head cap screw	Pricht -inc		<u>PDF</u>		
<u>161084</u>		\$5.50			Flat head socket cap screw	- Bright zinc		<u>PDF</u>		
<u>161100</u>	- Co	\$5.50		16mm	Socket head cap screw			<u>PDF</u>		
<u>161067</u>	Pro la construction de la constr	\$4.75			Button head socket cap screw			<u>PDF</u>		
<u>151183</u>	6	\$4.75	M8-1.25					<u>PDF</u>		
<u>151184</u>	6	\$5.50			Flanged button head socket cap screw			<u>PDF</u>		
<u>161085</u>		\$5.50			Flat head socket cap screw			<u>PDF</u>		
<u>161068</u>	See	\$5.25		18mm	Button head socket cap screw			<u>PDF</u>		
<u>161101</u>	0	\$5.50			Socket head cap screw	Bright zinc		<u>PDF</u>		
<u>151241</u>	5	\$4.50		20mm	Button head socket cap screw			<u>PDF</u>		
<u>161102</u>	0	\$5.75		2011111	Socket head cap screw			<u>PDF</u>		

	30 Series Fasteners - Continued									
Fits Slot Size										
Part Number	Part Image	Price	Thread	Screw Length	Head Type	Color	Pack Quantity	Drawing Link		
<u>161086</u>		\$7.00		25mm -	Flat head socket cap screw	- Bright zinc	10	<u>PDF</u>		
<u>161069</u>	P	\$5.25	M8-1.25					<u>PDF</u>		
<u>161070</u>		\$8.00		40mm	Button head socket cap screw			PDF		

	30 Series Self Forming / Tapping Screws									
30 Series Fits Core Hole 30 Series (mm) 30 Series (m					:52	Works with Aluminum with hole diameter 0.276" - 0.295" [7.0 - 7.5 mm]				
Part Number	Part Image	Price	Thread	Screw Length	Head Type	Color	Pack Quantity	Drawing Link		
<u>161108</u>	3	\$9.25	60	25mm -	Self-Tapping Screw Flanged button head socket cap T-40 Torx	- Bright zinc	10	PDF		
<u>161109</u>		\$8.75	S8		Self-Tapping Screw Flat head socket cap			PDF		

Self Forming / Tapping Screw Installation	

10101 - 63

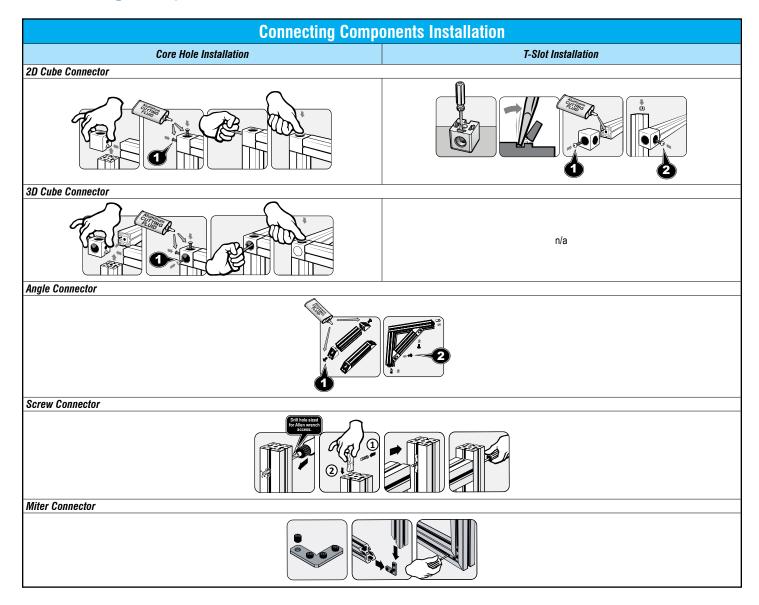
1-800-633-0405 For the latest **FATH**[®] **T-Slotted Rail Accessories**

Connecting Components

- Connects two or three T-slot rails together
- Recommended ADC Fastener based on part feature, slot Depth and core hole
- Material: varies by part

30 Series Connecting Components												
Slot Size 30 Series (mm) Solution Solution Solution Solution Box Box Box Box Box Box Box Box Box Box												
							nded Screw C Part Number)					
Part Number	Part Image	Price	Description	Fits Profile	Material	Core Hole Attachment	*T-Slot Attachment	Pack Quantity	Drawing Link			
<u>151185</u>		\$9.50	2d Cube Connector	30 x 30mm		Fasteners Included (<u>161085</u>)	<u>161083</u>		PDF			
<u>151186</u>		\$10.50	3d Cube Connector	30 x 60mm 60 x 60mm	Die-cast aluminum	<u>161085</u>	n/a		PDF			
<u>151187</u>	101	\$6.00		30 x 30mm		<u>151241</u> Requires manually		1	<u>PDF</u>			
<u>151188</u>	10201	\$10.00	Angle Connector	30 x 60mm		tapping core hole to M8-1.25 x 20 DP	<u>161066</u>		<u>PDF</u>			
<u>162961</u>	(A) (A)	\$11.50	Miter Connector	30 x 30mm 30 x 60mm	Steel	n/a	M8-1.25 x 8mm set screw (4) included	1	PDF			
<u>163008</u>	P	\$10.75	Screw Connector	60 x 60mm	Zinc plated steel	Designer's choice	n/a	10	PDF			
*T-Slot Nut also requir	ed.		11		1	1	1	1				

Connecting Components - Continued



1-800-633-0405 For the latest **FATH**[®] **T-Slotted Rail Accessories**

Joining Plates

- Connects two or more T-slot rails together.
- Recommended ADC Fastener based on part feature and slot depth.
- Material: Anodized aluminum

		3(O Series Joinin	ig Plates		
	Fits	Slot Size	30 Series (mm) 30x30 30x60			
Part Number	Part Image	Price	Description	Recommended Screw Fastener - T-Slot Hole Attachment (ADC Part Number)	Pack Quantity	Drawing Link
<u>151189</u>	2.2	\$4.50				PDF
<u>162985</u>	222	\$8.00	Straight Flat Plate			PDF
<u>151190</u>		\$5.50				PDF
<u>151191</u>		\$5.50	Square Flat Plate			<u>PDF</u>
<u>151192</u>	10000	\$9.50	Rectangular Flat Plate	<u>161059</u>	1	<u>PDF</u>
<u>151193</u>		\$9.50	Flat Plate			PDF
<u>151194</u>	• • • •	\$10.00				PDF
<u>162988</u>		\$18.00	T-Shaped Flat Plate			PDF

Brackets

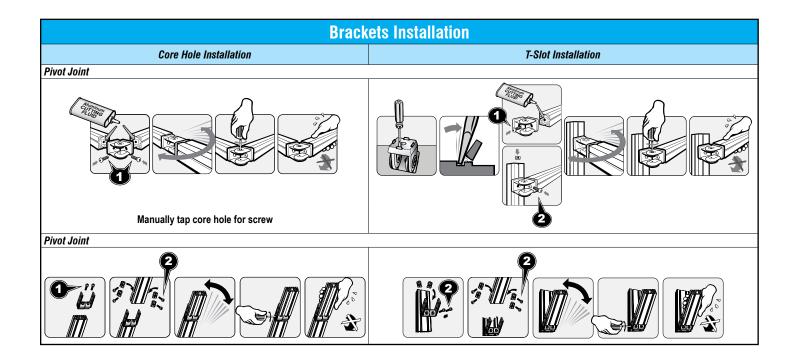
- Connects two T-slot rails together at a 90° angle
- Recommended ADC Fastener based on part feature and slot depth
- Material: varies by part





Part Number 151195 151196 151197 151198 162989	Fits Part Image	Slot Size 8 Price \$4.25 \$5.25	30 Ser 30 Ser	ries (mm) 30x60 60x60 Recommended S (ADC Part Core Hole Attachment	Number) *T-Slot Attachment	 Pack Quantity	Motorial	
151195 151196 151197 151198	Part Image	\$4.25		(ADC Part) Core Hole Attac <u>h</u> ment	Number) *T-Slot Attachment	Pack Quantity	Motorial	
151195 151196 151197 151198	Part Image	\$4.25		Core Hole Attachment	*T-Slot Attachment	Pack Quantity	Motorial	
<u>151196</u> <u>151197</u> <u>151198</u>			Inside Corner Bracket		2	,	Material	Drawing Link
<u>151197</u> <u>151198</u>		\$5.25						PDF
<u>151198</u>			Wide Inside Corner Bracket					PDF
	17	\$5.75	Tall Inside Corner Bracket				Anodized	PDF
162989		\$11.00	Inside Corner Bracket		404050			<u>PDF</u>
	10	\$2.25	Gusseted Inside Corner Bracket	n/a	<u>161059</u>		aluminum	PDF
<u>162990</u>	00	\$4.75	Tall Gusseted Inside Corner Bracket					<u>PDF</u>
<u>162991</u>		\$4.75	Wide Gusseted Inside Corner Bracket					<u>PDF</u>
<u>162992</u>	200	\$8.00	Gusseted Inside Corner Bracket			1		<u>PDF</u>
<u>151199</u>	6	\$28.50	Pivot Joint	<u>161102</u> Requires manually	164000			<u>PDF</u>
<u>151200</u>		\$38.50	Pivot Joint With Locking Handle	tapping core hole to M8-1.25 x 20mm DP	<u>161099</u>		Die-cast zinc	PDF
<u>163014</u>		\$27.50	1-Slot Pivot Joint	Not possible	<u>161092</u>		Die-cast zinc/die-cast	PDF
<u>163017</u>	1	\$36.50	2-Slot Pivot Joint	NUL PUSSIDIE	<u>101037</u>		aluminum/ nylon	PDF

Brackets - Continued



1-800-633-0405 For the latest prices, please check AutomationDirect.com.

Bases

- Recommended ADC Fastener based on part feature and core hole
- Material: varies by part





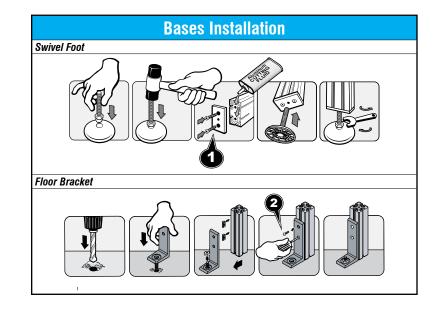
	30 Series Bases												
	Fits	Slot Size		30 Series (30x30 30		گر م ر ۳							
Part Number	Part Image	Price	Description	Fits	Load Rating	(ADC Par Core Hole	Screw Fastener t Number) ***T-Slot	Pack Quantity	Material	Drawing Link			
					kg [lb]	Attachment	Attachment 2						
<u>162940</u>		\$11.50	M8-1.25 Transport/ Base Plate							PDF			
<u>162941</u>		\$11.50	M10-1.5 Transport/ Base Plate	30 x 60mm		<u>161102</u> ** (2) included with kit				PDF			
<u>162942</u>	- 0-	\$11.50	M12-1.75 Transport/ Base Plate							<u>PDF</u>			
<u>162943</u>	0 = 0	\$17.50	M8-1.25 Transport/ Base Plate						<u>PDF</u>				
<u>162944</u>	1 = 1	\$17.75	M10-1.5 Transport/ Base Plate		n/a				Die-cast zinc	PDF			
<u>162945</u>		\$20.00	M12-1.75 Transport/ Base Plate	60 x 60mm		<u>161102</u> ** (4) included with kit	n/a	1		PDF			
<u>162946</u>	100	\$20.00	M14-2.0 Transport/ Base Plate							<u>PDF</u>			
<u>162947</u>	100	\$20.00	M16-2.0 Transport/ Base Plate	-						PDF			
<u>151201</u>	B.	\$3.75	M8-1.25 x 40mm Swivel Foot Threaded Rod with 15mm ball	Requires Transport / Base Plate <u>162940</u> or <u>162943</u>	350 [772]*					PDF			
<u>151202</u>	8	\$4.00	M10-1.5 x 45mm Swivel Foot Threaded Rod with 15 mm ball	Requires Transport / Base Plate <u>162941</u> or <u>162944</u>	470 [1036]*	n/a			Zinc plated steel	PDF			
<u>162938</u>	95	\$6.50	M16-2.0 x 100mm Swivel Foot Threaded Rod with 15mm ball	Requires Transport / Base Plate <u>162947</u>	1450 [3197]					PDF			
Load rating of Example: Threaded rod Swivel base lo Swivel foot as **Requires tap	Based on installation with Transport / Base Plate oad rating of a swivel foot assembly is based on the part with the lowest load rating, typically the threaded rod.												

FATH T-Slotted Rail Accessories

Bases - Continued

				30 Serie	es Bases -	continue	ed				
	Fits	Slot S		30 S/ 30x30	eries (mm) 30×60	50×60					
						Load Rating	Recommended (ADC Part				
Part Number	Part Image	Price	Diameter	Description	Description Fits		Core Hole Attachment	***T-Slot Attachment	Pack Quantity	Material	Drawing Link
<u>151068</u>	6	\$4.00	1.57 in			900 [1984]				Nylon	PDF
<u>151071</u>	0	\$9.50	[39.0 mm]								PDF
<u>151072</u>	•	\$17.00		Swivel Base With Anti-	3000 [6614]				Die-cast zinc	<u>PDF</u>	
<u>151073</u>		\$17.00	3.11 in	Slip Plate		Any 15mm ball		n/a	1		<u>PDF</u>
<u>151069</u>		\$6.00	[79.0 mm]		Any 15mm ball Threaded Rod	900 [1984]	2/2			Nylon	PDF
<u>151070</u>		\$6.00					n/a				PDF
<u>162933</u>	•	\$12.50	see 2D	Extended Swivel Base		1000 [2204]				Nylon	PDF
<u>162934</u>	•	\$27.00	drawing			3000 [6613]				Die-cast zinc	<u>PDF</u>
<u>162956</u>		\$11.00	n/a	Floor Bracket	30 x 30mm, 30 x 60mm, 60 x 60mm	n/a		<u>161066</u>		Anodized aluminum	PDF
Load rating of Example: Threaded rod Swivel base lo Swivel foot as **Requires tap	Based on installation with Transport / Base Plate oad rating of a swivel foot assembly is based on the part with the lowest load rating, typically the threaded rod.										

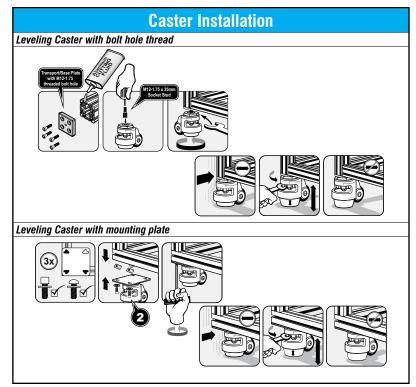
Bases - Continued



Casters

- Recommended ADC Fastener based on part feature and attachment type
- Material: varies by part

				30 Series	Casters						
	Fits	Slot Size		30 Series (mm 30x30 30x60							
							Screw Fastener t Number)				
Part Number	Part Image	Price	Description	Requires	Load Rating kg [lb]	Core Hole Attachment	*T-Slot Attachment	Pack Quantity	Material	Drawing Link	
<u>163010</u>		\$40.00		250 [551] Transport / Base Plate with M12-1.75 threaded hole 500 [1102] 250 [551]		- 1-			PDF		
<u>163011</u>		\$52.00			500 [1102]		n/a	1	Die-cast aluminum/	PDF	
<u>163012</u>		\$41.00	Leveling Caster		250 [551]	n/a	404050		steel/nylon/ rubber	PDF	
<u>163013</u>		\$56.00		n/a	500 [1102]		<u>161059</u>			PDF	
*T-Slot Nut also	-Slot Nut also required.										



Hinges

- Recommended ADC Fastener based on part feature and slot depth
- Material: varies by part



					-		
			30 Ser	ies Hinges			
	Fits	Slot Size	30 Series				
Part Number	Part Image	Price	Description	Recommended Screw Fastener *T-Slot Attachment (ADC Part Number)	Pack Quantity	Material	Drawing Link
<u>151203</u>		\$6.25	Left-Hand Detachable Combination Hinge				PDF
<u>151204</u>		\$6.50	Right-Hand Detachable Combination Hinge			Fiberglass	PDF
<u>151205</u>		\$6.50	Non-Detachable Combination Hinge		1	reinforced plastic	PDF
<u>151206</u>		\$11.50	Non-Detachable Combination Hinge With Locking Lever	<u>161079</u>			<u>PDF</u>
<u>151207</u>	3/4	\$16.50	Left-Hand Detachable Combination Hinge				PDF
<u>151208</u>	EF E	\$16.50	Right-Hand Detachable Combination Hinge			Die-cast aluminum	PDF
<u>151209</u>	all a	\$16.50	Non-Detachable Combination Hinge				PDF
*T-Slot Nut also requi	red				I	· · · · · · · · · · · · · · · · · · ·	

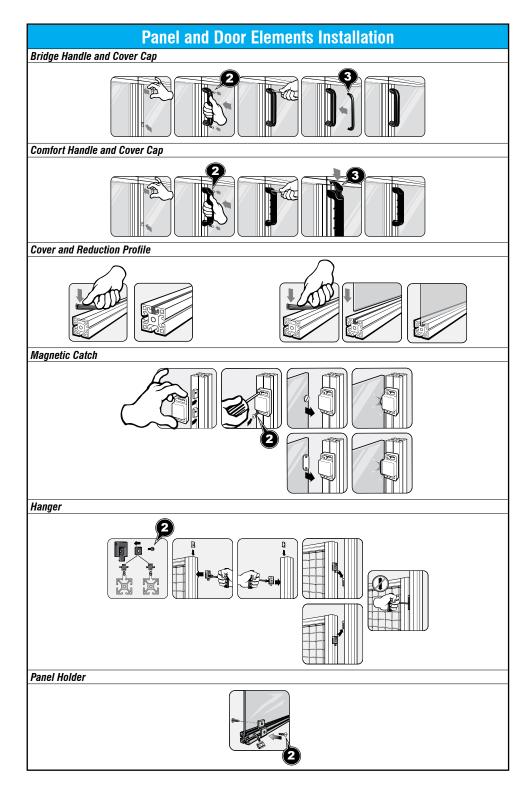
Panel and Door Elements

- Recommended ADC Fastener based on part feature and slot depth
- Material: varies by part



		3	0 Series Panel	and Door Elements						
	Fits	Slot Size	30 Series							
Part Number	Part Image	Price	Description	Recommended Screw Fastener *T-Slot Attachment 2 (ADC Part Number)	Pack Quantity	Material	Drawing Link			
<u>151146</u>	5	\$6.00	Bridge Hendle	<u>161061</u>			PDF			
<u>151147</u>	~	\$6.00	 Bridge Handle 	<u>161065</u>			PDF			
<u>151148</u>		\$6.25	Cover Cap 3	n/a			PDF			
<u>151149</u>	-	\$6.50	Comfort Handle	<u>151183</u>		Fiberglass reinforced plastic	PDF			
<u>151085</u>	~	\$4.50	Comfort Handle	<u>161095</u>			PDF			
<u>151086</u>	~	\$4.00	Cover Cap 3	n/a		Brass	PDF			
<u>151157</u>		\$7.25	Ball Catch	<u>151162</u>			PDF			
<u>151158</u>	11-11-1	\$14.50	Double Ball Catch	FHCS M4-0.7 x 10mm**	1		PDF			
<u>162963</u>		\$8.50	Magnetic Catch	<u>161062</u>		Nylon/steel	PDF			
<u>162912</u>	-	\$4.50	- Panel Holder	404000		Anodized	PDF			
<u>162917</u>		\$5.75		<u>161066</u>		aluminum	PDF			
<u>162977</u>	þþ	\$8.50	Hanger	<u>161059</u>		Die-cast zinc	PDF			
<u>151210</u>		\$150.00	Cover And Reduction Profile	n/a	25	Thermoplastic elastomer	PDF			
	*T-Slot Nut also required ** Recommended fastener not available from AutomationDirect.com									

Panel and Door Elements - Continued

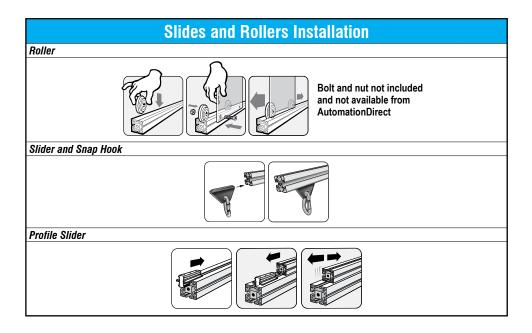


FATH T-Slotted Rail Accessories

Slides and Rollers



			30 Series Slid	es and Rollers								
	Slot Size Fits Slot Size 20 20 30 Series (mm) 20 20 20											
Part Number	Part Image	Price	Description	Fits	Pack Quantity	Material	Drawing Link					
<u>148974</u>		\$9.50	Roller	All 30 Series		Nylon	PDF					
<u>151211</u>		\$4.50	Slider			Glass-filled nylon	<u>PDF</u>					
<u>151089</u>	0	\$4.50	Snap Hook	Slider <u>151211</u>	1	Zinc plated steel	PDF					
<u>162968</u>		\$7.50	Profile Slider Center Slot	All 30 Series		Polyoxymethylene (POM)	PDF					

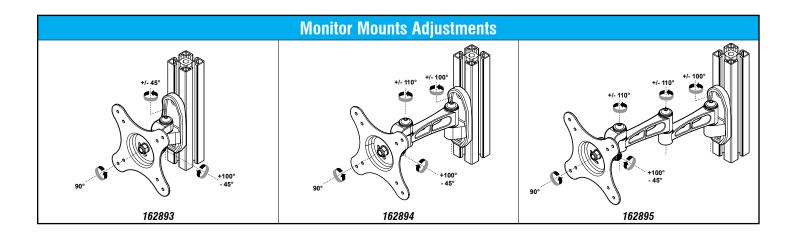


1-800-633-0405 For the latest

Monitor Mounts



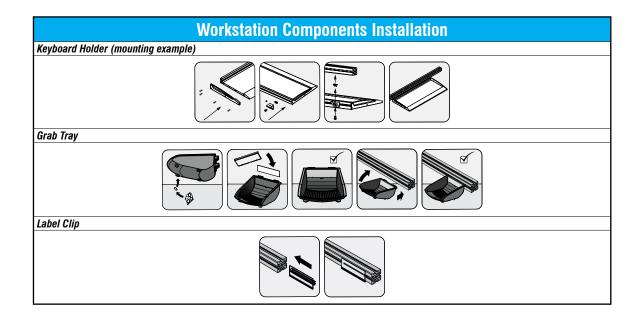
		3	O Series Monitor Mou	ints			
 Fits monitors with VESA mounting standard Durable steel construction Powder coat finish Mounting hardware included for several mounting locations 		Fits Slot Size	$ \begin{array}{c} 30 \text{ Series (mm)} \\ 60 \text{ Series (mm)} \\ 6$	♥ VESA Mounting Stan g100 X100m g175 XT5m g4X M4-0.7 Threaded ●	aded Holes		
Part Number	Part Image	Price	Description	Load Rating kg [lb]	Pack Quantity	Installation Instructions Link	Drawing Link
<u>162893</u>	ex.	\$42.00				PDF	<u>PDF</u>
<u>162894</u>	F	\$50.00	Swivel Monitor Mount	15 [33.1]	1	PDF	<u>PDF</u>
<u>162895</u>	p-1-0	\$58.00				PDF	<u>PDF</u>



FATH T-Slotted Rail Accessories

Workstation Components

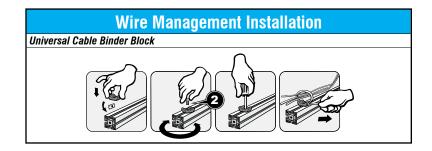
		30	Series Workstation Comp	onents			
		Fits Slot Siz					
Part Number	Part Image	Price	Description	Load Rating kg [lb]	Pack Quantity	Material	Drawing Link
<u>162902</u>		\$185.00	Keyboard Holder			Aluminum/nylon	PDF
<u>162964</u>		\$9.00	Grab Tray	n/a	1	Nylon	PDF
<u>162965</u>		\$2.00	Label Clip			PVC	<u>PDF</u>



Wire Management



		3	0 Series Wire Mana	gemen	t				
Fits Slot Size									
Part Number	Part Image	Price	Description	Pack Quantity	Recommended Screw Fastener *T-Slot Attachment 2 (ADC Part Number)	Material	Drawing Link		
<u>162982</u>	Þ	\$7.50	Universal Cable Binder Block	10	<u>161057</u>	Nylon	<u>PDF</u>		
<u>162983</u>		\$15.75	Cable Binder Block		n/a	,	<u>PDF</u>		
*T-Slot Nut also required									



1-800-633-0405 **FATH**[®] **T-Slotted Rail Accessories**

Miscellaneous Accessories



30 Series Miscellaneous Accessories								
Fits Slot Size								
Part Number	Part Image	Price	Description	Fits Profile	Recommended Screw Fastener *T-Slot Attachment (ADC Part Number)	Pack Quantity	Material	Drawing Link
<u>151212</u>		\$9.25	End Cap	30 x 30mm	n/a	10	Glass-filled nylon	PDF
<u>151170</u>	0	\$9.00	Stop Bumper			1	Rubber/zinc-plated steel	PDF
<u>162973</u>		\$3.25	Sensor Mounting Block for 8mm diameter sensors	All 30 Series	BHCS M4-0.7 x 20mm (not sold by ADC)		Nylon	PDF
<u>162974</u>	P	\$3.25	Sensor Mounting Block for 12mm diameter sensors					PDF
*T-Slot Nut also required								