

frame® Aluminum T-Slotted Rail

30 Series Metric T-Slotted Aluminum Rail

SureFrame™ T-slotted aluminum rails are extruded exclusively for AutomationDirect, with features, quality, and performance you expect. SureFrame T-slotted rails are compatible with other popular brands.

- Cut to length in 0.01 cm increments
- Minimum cut length: 15.24 cm
- Maximum cut length: 228.0 cm
- Cut accuracy: +/- 0.015 cm [0.15mm]
- Corrosion and UV resistant



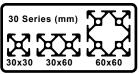
Properties							
Material	Aluminum 6063-T6						
Finish	Clear Anodize						
Hardness	Webster Model B 11-12						
Straightness	0.0125 inch/ft [1.042 mm/m]						
Twist	0.25°/ft [0.25°/305mm]						



30 Series (metric)



Core Hole Ø 7.3 mm





T-Slot Drop Lock feature improves connection strength and vibration resistance

Part Number	Part Image	Price per cm	Profile Size	Weight Class	Weight lbs/ft [kg/m]	Moment of Inertia Lx (in ⁴ [cm ⁴])	Moment of Inertia Ly (in ⁴ [cm ⁴])	Drawing Link
<u>30-3030C</u>		\$0.11	30 x 30mm		0.605 [0.900]	0.068 [2.829]	0.068 [2.829]	<u>PDF</u>
30-3060C	Con Contract of the Contract o	\$0.18	30 x 60mm	Standard	1.058 [1.574]	0.130 [5.408]	0.473 [19.677]	PDF
30-6060C	3 6	\$0.27	60 x 60mm		1.681 [2.502]	0.871 [36.234]	0.871 [36.234]	PDF

Extruded T-slotted rails have a thru Core Hole feature that can be used to attach various components to the end of the profile using:

- Self-tapping / thread-forming screws (no tapping needed)
- A tap to thread the core hole for a threaded fastener







Please Note: Prices on aluminum are closely tied to the market price. This allows us to offer the best savings possible if conditions are favorable; however, it also means that our prices may increase if market conditions warrant.

www.automationdirect.com

Aluminum T-Slotted Rail

29,007 psi [200 MPa]

33,359 psi [230 MPa]

10,000,000 psi [68.9 GPa]

Aluminum 6063-T6 Properties



frame® Aluminum T-Slotted Rail

Deflection Calculations

Using the calculations below, find your approximate deflection* for a specific extrusion. See table below for variations.

As always when calculating, use diligence and work only in either imperial or metric units at one time.

"E" = Modulus of Elasticity

"F" = Force

"I" = Moment of Inertia

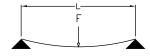
"L" = Length

"W" = Weight

*for reference only

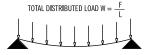
Supported Loads

CONCENTRATED LOAD AT CENTER (simply supported)



MAX DEFLECTION =
$$\frac{FL^3}{48 EI}$$

UNIFORMLY DISTRIBUTED LOAD (simply supported)



$$MAX DEFLECTION = \frac{5}{84} \frac{WL^4}{EI}$$

CONCENTRATED LOAD AT CENTER (between fixed supports)



MAX DEFLECTION =
$$\frac{FL^3}{192 EI}$$

UNIFORMLY DISTRIBUTED LOAD (between fixed supports)



$$MAX DEFLECTION = \frac{WL^4}{384 EI}$$

Cantilever Loads

CONCENTRATED LOAD AT CENTER (simply supported)

Yield Strength

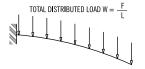
Tensile Strength

Modulus of Elasticity



MAX DEFLECTION =
$$\frac{FL^3}{3 EI}$$

UNIFORMLY DISTRIBUTED LOAD (simply supported)



$$MAX DEFLECTION = \frac{WL^4}{8 EI}$$

T-Slot Nuts

- Designed to fit into the T-slot cavity of extruded aluminum rails.
- Hammer nuts provide safe electrostatic discharging (ESD) connection.
- No machining required.
- · Material: zinc plated steel

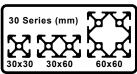
	T-8	Slot Nuts Selecti	ion	
Part Image	Nut Type	Installation	Holds Position Without Screw	ESD Connection
CC	Double Economy T-Nut			No
0	Economy T-Nut			110
	Hammer Nut		No	Yes
	Slide-In Nut			
	Roll-In Nut with Leaf Spring		Voc	No
	Roll-In Nut with Spring Loaded Ball		Yes	



30 Series T-Slot Nuts

Fits





Part Number	Part Image	Price	Nut Type	Thread Size	Pack Quantity	Drawing Link		
<u>161126</u>		\$8.25		10-32 UNF		PDF		
<u>151097</u>		\$9.50	Hammer Nut	1/4-20 UNC		PDF		
<u>161127</u>	10	\$8.00		M4-0.7	10	<u>PDF</u>		
<u>161116</u>		\$16.75	Roll-In Nut			PDF		
<u>161128</u>	10	\$8.00	Hammer Nut	M5 0 0		PDF		
161117	TO STORE STO	\$16.75	Roll-In Nut	M5-0.8		PDF		

T-Slot Nuts - Continued

	30 Series T-Slot Nuts - Continued								
Fits Slot Size 30 Series (mm) 30x30 30x60 60x60									
Part Number	Part Image	Price	Nut Type	Thread Size	Pack Quantity	Drawing Link			
<u>151179</u>	0	\$6.50	Economy T-Nut		10	<u>PDF</u>			
<u>151180</u>	00	\$5.25	Double Economy T-Nut		4	<u>PDF</u>			
<u>151181</u>		\$9.00	Hammer Nut	M6-1.0		<u>PDF</u>			
161118	TO STORE STO	\$16.75	Roll-In Nut		10	<u>PDF</u>			
<u>151182</u>	TO STORE STO	\$19.00	Noil-III Nut	M8-1.25		<u>PDF</u>			

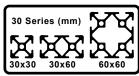
Fasteners

- Choose from 4 Head types in numerous lengths
- Hex socket head
- Select desired T-Slot nut style with corresponding thread size.
- Material: Black zinc plated or bright zinc plated steel, prevents corrosion better than typical black oxide coatings



30 Series Fasteners

Fits 8



Part Number	Part Image	Price	Thread	Screw Length	Head Type	Color	Pack Quantity	Drawing Link
<u>162994</u>	8	\$8.00	#8-32 UNF	3/8 in	Button head socket cap screw			<u>PDF</u>
<u>161073</u>	Omm	\$7.75	#0-32 ONI	1/2 in	Flat head socket cap screw			PDF
<u>162993</u>	(Ann	\$7.50		3/8 in	Button head socket cap screw			PDF
<u>162995</u>	-	\$7.75		1/0 in	Socket head cap screw			PDF
<u>161046</u>		\$4.75	#10-32 UNF	1/2 in		Flat black		PDF
<u>161047</u>	4	\$5.00		5/8 in	Button head socket cap screw			PDF
<u>161048</u>		\$5.75		3/4 in				PDF
161074	O _b	\$6.25			Flat head socket cap screw		10	PDF
<u>151040</u>	0	\$4.25		1/2 in	Button head socket cap screw		_	PDF
<u>151041</u>	0	\$5.25			Flanged button head socket cap screw	Gloss black		PDF
<u>161049</u>	0	\$4.50	1/4-20 UNC	9/16 in	Button head socket cap screw			PDF
<u>161075</u>	Que !	\$6.25			Flat head socket cap screw	Flatblad		PDF
<u>161050</u>	4	\$4.75		5/8 in	Button head socket cap screw	Flat black	,	PDF
<u>161087</u>	0	\$4.00			Socket head cap screw			PDF

Fasteners - Continued

30 Series Fasteners - Continued

	30x30 30x60 60x60							
Part Number	Part Image	Price	Thread	Screw Length	Head Type	Color	Pack Quantity	Drawing Link
<u>161051</u>	-	\$4.75	1/4-20 UNC	3/4 in	Button head socket cap screw	Flat black		PDF
<u>161052</u>		\$5.25	1/4-20 0140	1in	Button ricad societ cap solew	r lat black		<u>PDF</u>
<u>161088</u>	0)	\$2.25		8mm	Cooleat bood can accoun			<u>PDF</u>
<u>161089</u>		\$2.50		10mm	Socket head cap screw			<u>PDF</u>
<u>161056</u>	2	\$1.00	M4-0.7	TOTHIN	Button head socket cap screw			<u>PDF</u>
<u>161076</u>	O Emmy	\$1.50		12mm	Flat head socket cap screw			PDF
<u>161057</u>	2	\$1.25		10mm	Button head socket cap screw			PDF
<u>161090</u>	0	\$2.50		Tomin	Socket head cap screw	Bright zinc	10	PDF
161077	9	\$1.75	M5-0.8	12mm	Flat head socket cap screw			PDF
<u>161091</u>		\$2.50			Socket head cap screw			PDF
<u>161058</u>		\$1.75			Button head socket cap screw			PDF
<u>161092</u>	8)	\$2.50		10mm	Socket head cap screw			PDF
<u>161078</u>		\$2.25	MG 4.0		Flat head socket cap screw			PDF
<u>161059</u>	2	\$2.00	M6-1.0	12mm	Button head socket cap screw			PDF
<u>161093</u>		\$2.75			Socket head cap screw			PDF

Fasteners - Continued

			30 Seri	es Fastene	ers - Continued			
	Fits	Slot Size		30 Series (mm)	60×60			
Part Number	Part Image	Price	Thread	Screw Length	Head Type	Color	Pack Quantity	Drawing Link
<u>161079</u>	0	\$2.50			Flat head socket cap screw			PDF
<u>161060</u>	8	\$2.25		14mm	Button head socket cap screw			PDF
<u>161094</u>		\$2.75			Socket head cap screw			PDF
<u>161080</u>		\$2.50			Flat head socket cap screw			PDF
<u>161061</u>		\$2.50		16mm	Button head socket cap screw			PDF
<u>161095</u>	0	\$2.75	- M6-1.0		Socket head cap screw			PDF
<u>161062</u>		\$2.75	IVIO-1.0	18mm -	Button head socket cap screw			PDF
<u>161096</u>	0	\$3.00		1011111	Socket head cap screw	Bright zinc	10	PDF
<u>161081</u>	0	\$2.50			Flat head socket cap screw			PDF
<u>161063</u>		\$2.75		20mm	Button head socket cap screw			PDF
<u>161097</u>		\$3.25			Socket head cap screw			PDF
<u>161064</u>	8	\$3.25		25mm	Button head socket cap screw			PDF
<u>161082</u>	0	\$4.75			Flat head socket cap screw			PDF
<u>161065</u>	8	\$4.25	M8-1.25	12mm	Button head socket cap screw			PDF
<u>161098</u>	0	\$4.75			Socket head cap screw			PDF

161102

FATH® T-Slotted Rail Accessories

Fasteners - Continued

			30 Seri	es Fastene	ers - Continued			
	Fits Slot Size 30 Series (mm) 30 Series (mm) 60x60							
Part Number	Part Image	Price	Thread	Screw Length	Head Type	Color	Pack Quantity	Drawing Link
<u>161066</u>	8	\$4.50			Button head socket cap screw			<u>PDF</u>
<u>161083</u>		\$5.00		14mm	Flat head socket cap screw			PDF
<u>161099</u>	2	\$5.00			Socket head cap screw	Driekt via s		<u>PDF</u>
<u>161084</u>		\$5.50			Flat head socket cap screw	Bright zinc		PDF
<u>161100</u>	9	\$5.50			Socket head cap screw		10	PDF
<u>161067</u>	8	\$4.50		16mm	Dutton hand pool of one occur.			<u>PDF</u>
<u>151183</u>	6	\$4.75	M8-1.25		Button head socket cap screw			<u>PDF</u>
<u>151184</u>	6	\$5.50			Flanged button head socket cap screw	Gloss black		<u>PDF</u>
<u>161085</u>		\$5.50			Flat head socket cap screw			PDF
<u>161068</u>	8	\$5.00		18mm	Button head socket cap screw			<u>PDF</u>
<u>161101</u>	0	\$5.50			Socket head cap screw	Bright zinc		PDF
<u>151241</u>	3	\$4.50			Button head socket cap screw			PDF

www.automationdirect.com Aluminum T-Slotted Rail

\$5.75

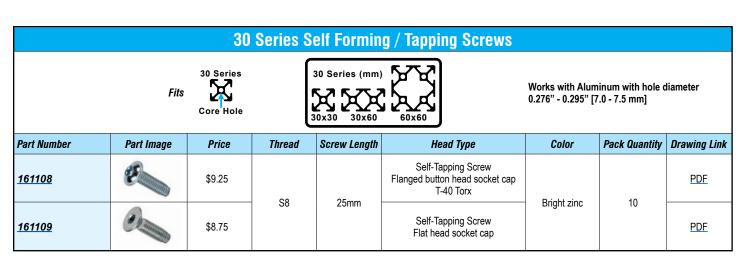
20mm

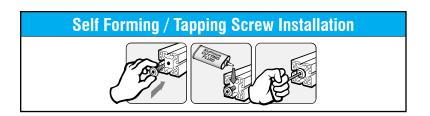
Socket head cap screw

PDF

Fasteners - Continued

	30 Series Fasteners - Continued							
Fits Slot Size 30 Series (mm) 30 Series (mm) 30 Series (mm) 60x60								
Part Number	Part Image	Price	Thread	Thread Screw Length Head Type Color Pack Quantity Dra				Drawing Link
<u>161086</u>		\$7.00		25mm	Flat head socket cap screw	Bright zinc	10	<u>PDF</u>
<u>161069</u>		\$5.25	M8-1.25	25(1)(1)				PDF
<u>161070</u>	2	\$8.00		40mm	Button head socket cap screw			PDF



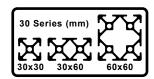


Connecting Components

- Connects two or three T-slot rails together
- Recommended ADC Fastener based on part feature, slot Depth and core hole
- Material: varies by part



30 Series Connecting Components



							nded Screw C Part Number)		
Part Number	Part Image	Price	Description	Fits Profile	Material	Core Hole Attachment	*T-Slot Attachment	Pack Quantity	Drawing Link
<u>151185</u>	68	\$9.50	2d Cube Connector	30 x 30mm - 30 x 60mm 60 x 60mm		Fasteners Included (161085)	<u>161083</u>		<u>PDF</u>
<u>151186</u>		\$10.00	3d Cube Connector				<u>161085</u>	n/a	
<u>151187</u>	101	\$5.75		30 x 30mm		151241 Requires manually tapping core hole to M8-1.25 x 20 DP	<u>161066</u>	1	PDF
<u>151188</u>	10101	\$9.75	Angle Connector	30 x 60mm					<u>PDF</u>
<u>162961</u>	(c	\$11.50	Miter Connector	30 x 30mm 30 x 60mm 60 x 60mm	Steel	n/a	M8-1.25 x 8mm set screw (4) included		PDF
<u>163008</u>	10	\$10.75	Screw Connector		Zinc plated steel	Designer's choice	n/a	10	<u>PDF</u>
*T-Slot Nut also requir	ed.								

Connecting Components - Continued

Connecting Comp	onents Installation						
Core Hole Installation	T-Slot Installation						
2D Cube Connector							
3D Cube Connector							
	n/a						
Angle Connector							
	2						
Screw Connector							
Miter Connector							

Joining Plates

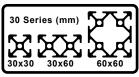
- Connects two or more T-slot rails together.
- Recommended ADC Fastener based on part feature and slot depth.
- Material: Anodized aluminum



30 Series Joining Plates

Fits





	30,30 30,000 00,000											
Part Number	Part Image	Price	Description	Recommended Screw Fastener - T-Slot Hole Attachment (ADC Part Number)	Pack Quantity	Drawing Link						
<u>151189</u>	2.3	\$4.50				PDF						
<u>162985</u>	233	\$8.00	Straight Flat Plate			PDF						
<u>151190</u>	2 2 2 2	\$5.50				PDF						
<u>151191</u>	2.3	\$5.50	Square Flat Plate			<u>PDF</u>						
<u>151192</u>	2.2.3	\$9.50	Rectangular Flat Plate	<u>161059</u>	1	PDF						
<u>151193</u>		\$9.50	Flat Plate			PDF						
<u>151194</u>		\$10.00				PDF						
162988		\$18.00	T-Shaped Flat Plate			PDF						

Brackets

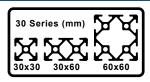
- Connects two T-slot rails together at a 90° angle
- Recommended ADC Fastener based on part feature and slot depth
- Material: varies by part





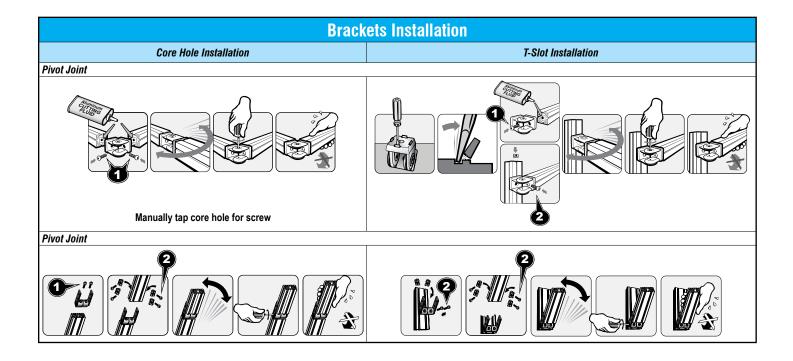
30 Series Brackets





				Recommended (ADC Part				
Part Number	Part Image	Price	Description	Core Hole Attachment	*T-Slot Attachment	Pack Quantity	Material	Drawing Link
<u>151195</u>		\$4.25	Inside Corner Bracket					<u>PDF</u>
<u>151196</u>		\$5.25	Wide Inside Corner Bracket					<u>PDF</u>
<u>151197</u>	To an and the second	\$5.75	Tall Inside Corner Bracket				Anodized aluminum	<u>PDF</u>
<u>151198</u>		\$11.00	Inside Corner Bracket	,	404050			<u>PDF</u>
<u>162989</u>	-	\$2.25	Gusseted Inside Corner Bracket		161059	1		<u>PDF</u>
<u>162990</u>	0.0	\$4.75	Tall Gusseted Inside Corner Bracket					PDF
<u>162991</u>	8	\$4.75	Wide Gusseted Inside Corner Bracket					<u>PDF</u>
<u>162992</u>	000	\$8.00	Gusseted Inside Corner Bracket					<u>PDF</u>
<u>151199</u>		\$28.50	Pivot Joint	<u>161102</u> Requires manually	161099		Die-cast zinc	<u>PDF</u>
<u>151200</u>		\$38.50	Pivot Joint With Locking Handle	tapping core hole to M8-1.25 x 20mm DP	101000		DIO GUST ZITIO	<u>PDF</u>
<u>163014</u>		\$27.50	1-Slot Pivot Joint	- Not possible	161092		Die-cast zinc/die-cast aluminum/ nylon	<u>PDF</u>
<u>163017</u>		\$36.50	2-Slot Pivot Joint		101002			<u>PDF</u>
*T-Slot Nut also re	equired.							

Brackets - Continued



Bases

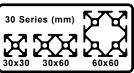
- Recommended ADC Fastener based on part feature and core hole
- Material: varies by part





30 Series Bases





Part Number	Part Image	Price	Description	Fits	Load Rating	(ADC Par	Screw Fastener t Number) ***T-Slot	Pack	Material	Drawing								
		75	2000.,p0		kg [lb]	Core Hole Attachment	Attachment 2	Quantity		Link								
<u>162940</u>		\$11.00	M8-1.25 Transport/ Base Plate							<u>PDF</u>								
<u>162941</u>	0	\$11.00	M10-1.5 Transport/ Base Plate	30 x 60mm		161102** (2) included with kit				<u>PDF</u>								
<u>162942</u>	0	\$11.00	M12-1.75 Transport/ Base Plate								PDF							
<u>162943</u>		\$17.50	M8-1.25 Transport/ Base Plate	60 x 60mm	60 x 60mm						PDF							
<u>162944</u>		\$17.75	M10-1.5 Transport/ Base Plate			60 x 60mm	60 x 60mm	60 x 60mm					n/a				Die-cast zinc	PDF
<u>162945</u>	1000	\$20.00	M12-1.75 Transport/ Base Plate							161102** (4) included with kit	n/a	1		PDF				
<u>162946</u>	0 0 0	\$20.00	M14-2.0 Transport/ Base Plate														PDF	
<u>162947</u>		\$20.00	M16-2.0 Transport/ Base Plate															
<u>151201</u>		\$3.75	M8-1.25 x 40mm Swivel Foot Threaded Rod with 15mm ball	Requires Transport / Base Plate 162940 or 162943	350 [772]*					PDF								
<u>151202</u>	8	\$4.00	M10-1.5 x 45mm Swivel Foot Threaded Rod with 15 mm ball	Requires Transport / Base Plate 162941 or 162944	470 [1036]*	n/a			Zinc plated steel	PDF								
<u>162938</u>	35	\$6.50	M16-2.0 x 100mm Swivel Foot Threaded Rod with 15mm ball	Requires Transport / Base Plate 162947	1450 [3197]					PDF								

*Based on installation with Transport / Base Plate

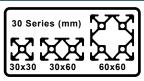
Load rating of a swivel foot assembly is based on the part with the lowest load rating, typically the threaded rod. Example:

Threaded rod load rating = 210kg [463lb]
Swivel base load rating = 3000kg [6614lb]
Swivel foot assembly load rating = 210kg [463lb]

**Requires tapping Core Hole (M8-1.25 x 20mm deep)
***T-Slot Nut also required.

Bases - Continued

30 Series Bases - continued



						Load Dating	Recommended (ADC Part	Number)	Dook		Drawina
Part Number	Part Image	Price	Diameter	Description	Fits	Load Rating kg [lb]	Core Hole Attachment	***T-Slot Attachment	Pack Quantity	Material	Drawing Link
<u>151068</u>		\$4.00	1.57 in	Swivel Base With Anti- Slip Plate		900 [1984]				Nylon	PDF
<u>151071</u>		\$9.50	[39.0 mm]								PDF
<u>151072</u>		\$17.00				3000 [6614]				Die-cast zinc	PDF
<u>151073</u>	000	\$17.00	3.11 in		Any 15mm ball Threaded Rod		n/a	n/a	1		<u>PDF</u>
<u>151069</u>		\$6.00	[79.0 mm]			900 [1984]				Nylon	PDF
<u>151070</u>		\$6.00				300 [1304]				Nylon	<u>PDF</u>
<u>162933</u>		\$12.50	see 2D	Extended Swivel Base		1000 [2204]				Nylon	PDF
<u>162934</u>		\$27.00	drawing	LAIGHUGU SWIYGI BASE		3000 [6613]				Die-cast zinc	PDF
<u>162956</u>		\$11.00	n/a	Floor Bracket	30 x 30mm, 30 x 60mm, 60 x 60mm	n/a		<u>161066</u>		Anodized aluminum	PDF

*Based on installation with Transport / Base Plate

Load rating of a swivel foot assembly is based on the part with the lowest load rating, typically the threaded rod.

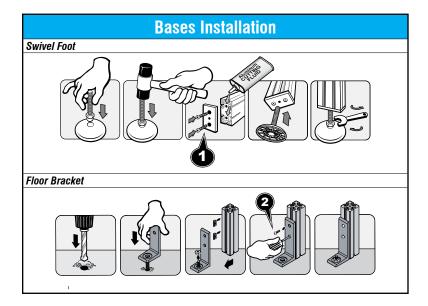
Example:

Threaded rod load rating = 210kg [463lb]

Swivel base load rating = 3000kg [6614lb]
Swivel foot assembly load rating = 210kg [463lb]
**Requires tapping Core Hole (M8-1.25 x 20mm deep)

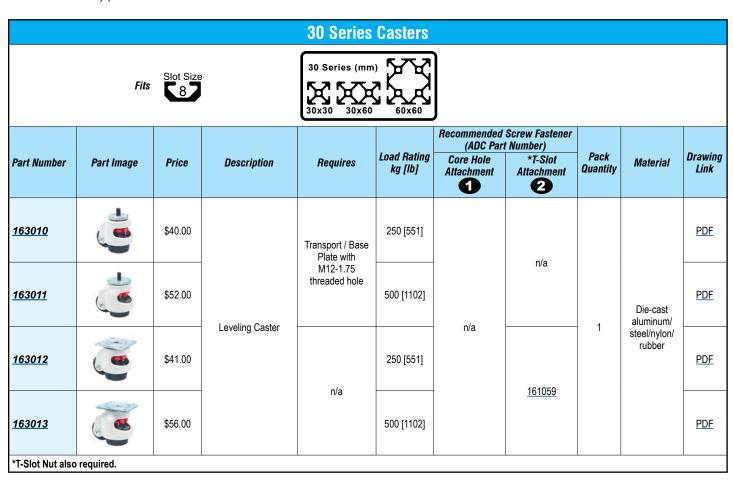
***T-Slot Nut also required.

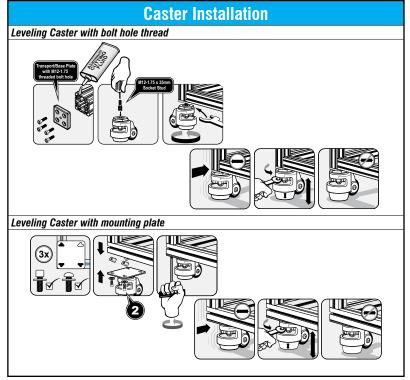
Bases - Continued



Casters

- Recommended ADC Fastener based on part feature and attachment type
- Material: varies by part





Hinges

- Recommended ADC Fastener based on part feature and slot depth
- Material: varies by part



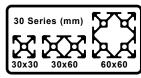




tATR-81

30 Series Hinges

Fits 8



Part Number	Part Image	Price	Description	Recommended Screw Fastener *T-Slot Attachment (ADC Part Number)	Pack Quantity	Material	Drawing Link						
<u>151203</u>		\$6.25	Left-Hand Detachable Combination Hinge				PDF						
<u>151204</u>		\$6.50	Right-Hand Detachable Combination Hinge			Fiberglass reinforced plastic	PDF						
<u>151205</u>		\$6.50	Non-Detachable Combination Hinge				PDF						
<u>151206</u>		\$11.50	Non-Detachable Combination Hinge With Locking Lever	<u>161079</u>	1		<u>PDF</u>						
<u>151207</u>	3 8	\$16.50	Left-Hand Detachable Combination Hinge			Die-cast aluminum	<u>PDF</u>						
<u>151208</u>	THE PERSON NAMED IN COLUMN TWO IS NOT THE PERSON NAMED IN COLUMN TO THE PERSON NAMED IN COLUMN T	\$16.50	Right-Hand Detachable Combination Hinge				<u>PDF</u>						
<u>151209</u>	2 8	\$16.50	Non-Detachable Combination Hinge				PDF						
*T-Slot Nut also req	uired												

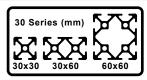
Panel and Door Elements

- Recommended ADC Fastener based on part feature and slot depth
- Material: varies by part



30 Series Panel and Door Elements

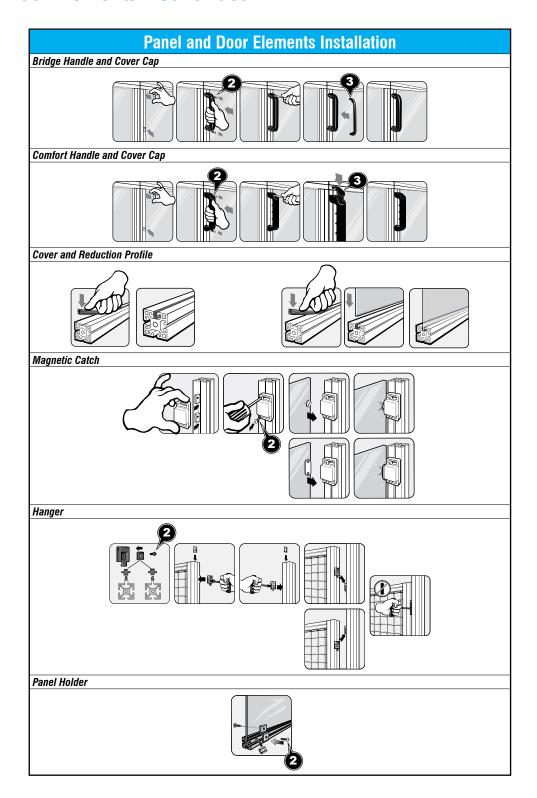




Part Number	Part Image	Price	Description	Recommended Screw Fastener *T-Slot Attachment (ADC Part Number)	Pack Quantity	Material	Drawing Link
<u>151146</u>	-	\$6.00	Did. He de	<u>161061</u>			<u>PDF</u>
<u>151147</u>	~	\$6.00	Bridge Handle Cover Cap 3 Comfort Handle Cover Cap 3 Ball Catch Double Ball Catch Magnetic Catch Panel Holder Hanger Cover And Reduction Profile	<u>161065</u>			PDF
<u>151148</u>		\$6.25	Cover Cap 3	n/a			PDF
<u>151149</u>		\$6.50	Comfort Handle	<u>151183</u>		Fiberglass reinforced plastic	PDF
<u>151085</u>	~	\$4.50	Comfort Handle	<u>161095</u>			<u>PDF</u>
<u>151086</u>	~~	\$4.00	Cover Cap 3	n/a			<u>PDF</u>
<u>151157</u>	# 4D	\$7.25	Ball Catch	<u>151162</u>			<u>PDF</u>
<u>151158</u>	113	\$14.50	Double Ball Catch	FHCS M4-0.7 x 10mm**	1	Brass	PDF
<u>162963</u>		\$8.50	Magnetic Catch	<u>161062</u>		Nylon/steel	<u>PDF</u>
162912		\$4.50	Parallialder	404000		Anodized	PDF
<u>162917</u>		\$5.75	Panel Holder	<u>161066</u>		aluminum	PDF
<u>162977</u>	dd	\$8.50	Hanger	<u>161059</u>		Die-cast zinc	<u>PDF</u>
<u>151210</u>		\$150.00	Cover And Reduction Profile	n/a	25	Thermoplastic elastomer	PDF
*T-Slot Nut also requ	ired	1					

^{**} Recommended fastener not available from AutomationDirect.com

Panel and Door Elements - Continued

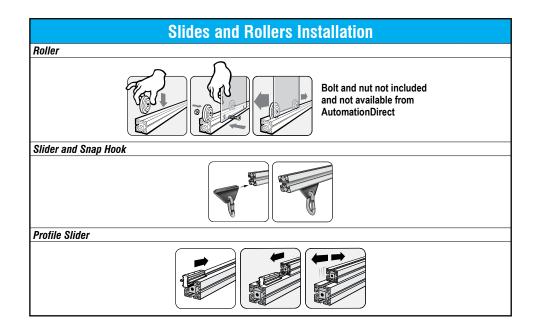


Slides and Rollers





							-
			30 Series Slid	es and Rollers			
	Fits	Slot Size	30 Series (m) 30x30 30x6	322			
Part Number	Part Image	Price	Description	Fits	Pack Quantity	Material	Drawing Link
<u>148974</u>		\$9.50	Roller	. All 30 Series		Nylon	<u>PDF</u>
<u>151211</u>		\$4.50	Slider	7 11 00 001100		Glass-filled nylon	<u>PDF</u>
<u>151089</u>		\$4.50	Snap Hook	Slider <u>151211</u>	1	Zinc plated steel	PDF
162968		\$7.50	Profile Slider Center Slot	All 30 Series		Polyoxymethylene (POM)	PDF



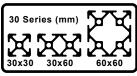
Monitor Mounts



30 Series Monitor Mounts

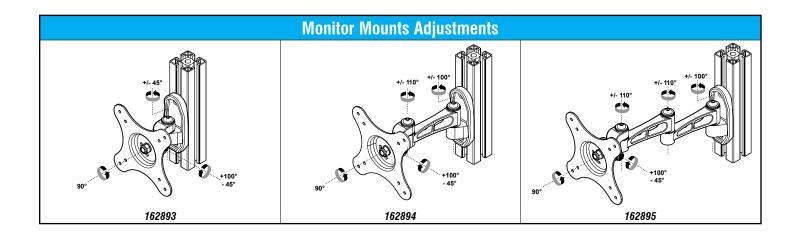
- · Fits monitors with VESA mounting standard
- Durable steel construction
- Powder coat finish
- Mounting hardware included for several mounting locations







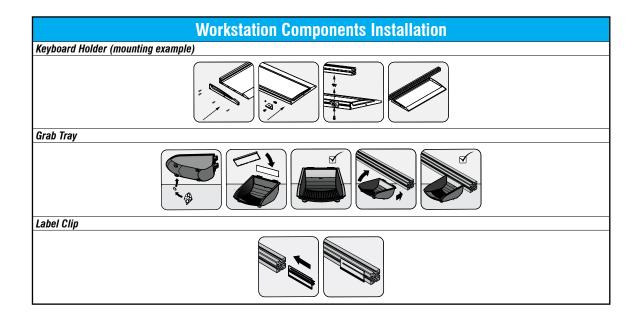
				•			
Part Number	Part Image	Price	Description	Load Rating kg [lb]	Pack Quantity	Installation Instructions Link	Drawing Link
<u>162893</u>		\$42.00				PDF	<u>PDF</u>
<u>162894</u>		\$50.00	Swivel Monitor Mount	15 [33.1]	1	PDF	PDF
<u>162895</u>		\$58.00				PDF	PDF



Workstation Components



30 Series Workstation Components Load Rating Part Number Part Image Price Description Pack Quantity Material **Drawing Link** kg [lb] 162902 \$185.00 Keyboard Holder Aluminum/nylon PDF 162964 \$9.00 Grab Tray n/a Nylon **PDF** 1 Label Clip PVC 162965 \$2.00 PDF

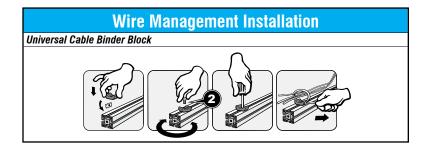


Wire Management





		3	0 Series Wire Mana	gemen				
Fits Slot Size 30 Series (mm) 30 Ser								
Part Number	Part Image	Price	Description	Pack Quantity	Recommended Screw Fastener *T-Slot Attachment (ADC Part Number)	Material	Drawing Link	
162982	4	\$7.50	Universal Cable Binder Block	10	<u>161057</u>	Nylon	<u>PDF</u>	
162983		\$15.75	Cable Binder Block	.0	n/a	,\u00d6	<u>PDF</u>	
*T-Slot Nut also require	ed							

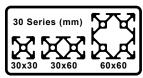


Miscellaneous Accessories



30 Series Miscellaneous Accessories





Part Number	Part Image	Price	Description	Fits Profile	*T-Slot Attachment (ADC Part Number)	Pack Quantity	Material	Drawing Link
<u>151212</u>		\$9.25	End Cap	30 x 30mm		10	Glass-filled nylon	PDF
<u>151170</u>	•	\$9.00	Stop Bumper		- n/a		Rubber/zinc-plated steel	PDF
<u>162973</u>		\$3.25	Sensor Mounting Block for 8mm diameter sensors	All 30 Series	BHCS M4-0.7 x 20mm	1		PDF
<u>162974</u>		\$3.25	Sensor Mounting Block for 12mm diameter sensors		(not sold by ADC)		Nylon	PDF

*T-Slot Nut also required