<u>Sure</u> Aluminum T-Slotted Rail


#### **15 Series Fractional T-Slotted Aluminum Rail**

SureFrame<sup>™</sup> T-slotted aluminum rails are extruded exclusively for AutomationDirect, with features, quality, and performance you expect. SureFrame T-slotted rails are compatible with other popular brands.

- Cut to length in 0.001 inch increments
- Minimum cut length: 6"
- Maximum cut length: 90"
- Cut accuracy: +/- 0.006"
- Corrosion and UV resistant



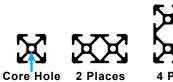
P	Properties					
Material	Aluminum 6063-T6					
Finish	Clear or Black Anodize					
Hardness	Webster Model B 11-12					
Straightness	0.0125 inch/ft [1.042 mm/m]					
Twist	0.25°/ft [0.25°/305mm]					



			1	5 Series (inch)	)			
	Slot Size	Core Hole Ø 0.2		Series (inch)	T-Slot Drop Lock feature improves connection strength and vibration resistance			
Part Number	Part Image	Price per inch	Profile Size	Weight Class	Weight Ibs/ft [kg/m]	Moment of Inertia Lx (in <sup>4</sup> [cm <sup>4</sup> ])	Moment of Inertia Ly (in <sup>4</sup> [cm <sup>4</sup> ])	Drawing Link
<u>1515C</u>		\$0.56		Chandrad	4 404 70 0001	0.260	0.260	<u>PDF</u>
<u>1515B</u>	- AND	\$0.91		Standard	1.404 [2.089]	[10.816]	[10.816]	<u>PDF</u>
<u>1515CL</u>		\$0.45	1.5 x 1.5in		4 000 /4 0071	0.186	0.186	PDF
<u>1515BL</u>	FR	\$0.76		Light	1.093 [1.627]	[7.738]	[7.738]	PDF
<u>1515CUL</u>		\$0.42		Ultra-light	1.029 [1.531]	0.174 [7.238]	0.174 [7.238]	PDF

Extruded T-slotted rails have a thru Core Hole feature that can be used to attach various components to the end of the profile using:

- Self-tapping / thread-forming screws (no tapping needed)
- A tap to thread the core hole for a threaded fastener





Please Note: Prices on aluminum are closely tied to the market price. This allows us to offer the best savings possible if conditions are favorable; however, it also means that our prices may increase if market conditions warrant. **Sure** frame<sup>®</sup> Aluminum T-Slotted Rail

#### **15 Series Fractional T-Slotted Aluminum Rail**

SureFrame<sup>™</sup> T-slotted aluminum rails are extruded exclusively for AutomationDirect, with features, quality, and performance you expect. SureFrame T-slotted rails are compatible with other popular brands.

- Cut to length in 0.001 inch increments
- Minimum cut length: 6"
- Maximum cut length: 90"
- Cut accuracy: +/- 0.006"
- Corrosion and UV resistant



P	Properties						
Material	Aluminum 6063-T6						
Finish	Clear or Black Anodize						
Hardness	Webster Model B 11-12						
Straightness	0.0125 inch/ft [1.042 mm/m]						
Twist	0.25°/ft [0.25°/305mm]						



			15 Seri	es (inch) - Con	ntinued			
	Slot Size	Core Hole Ø 0.2		Series (inch)	<u>لا</u> لك	<b>R</b> Drop Lo	improves strength a	op Lock feature connection and vibration e
Part Number	Part Image	Price per inch	Profile Size	Weight Class	Weight Ibs/ft [kg/m]	Moment of Inertia Lx (in <sup>4</sup> [cm <sup>4</sup> ])	Moment of Inertia Ly (in <sup>4</sup> [cm <sup>4</sup> ])	Drawing Link
<u>1530C</u>	and the second	\$1.01		Standard	0.500/0.550	0.572	2.138 [88.982] 1.430 [59.529]	<u>PDF</u>
<u>1530B</u>	E CE	\$1.53		Standard 2.320 [0.	2.526 [3.759]	[23.795]		<u>PDF</u>
<u>1530CL</u>		\$0.86	1.5 x 3in			0.408 [16.973]		PDF
<u>1530BL</u>	FEC 4	\$1.32		Light	2.093 [3.115]			PDF
<u>3030C</u>		\$1.62	2.2	Olected	4.050 /0.000	3.377	3.377 [140.566]	PDF
<u>3030B</u>		\$2.30	3 x 3in	Standard	4.058 [6.039]	[140.566]		PDF

Extruded T-slotted rails have a thru Core Hole feature that can be used to attach various components to the end of the profile using:

• Self-tapping / thread-forming screws (no tapping needed)

• A tap to thread the core hole for a threaded fastener



Please Note: Prices on aluminum are closely tied to the market price. This allows us to offer the best savings possible if conditions are favorable; however, it also means that our prices may increase if market conditions warrant.



#### **Deflection Calculations**

Using the calculations below, find your approximate deflection\* for a specific extrusion. See table below for variations.

#### As always when calculating, use diligence and work only in either imperial or metric units at one time.

- "E" = Modulus of Elasticity
- "F" = Force
- "I" = Moment of Inertia
- "L" = Length
- "W" = Weight

#### \*for reference only

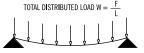
#### Supported Loads



CONCENTRATED LOAD AT CENTER (simply supported)

MAX DEFLECTION =  $\frac{FL^3}{48 EI}$ 

UNIFORMLY DISTRIBUTED LOAD (simply supported)

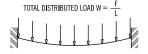


WL<sup>4</sup> 5 MAX DEFLECTION =

CONCENTRATED LOAD AT CENTER (between fixed supports)

MAX DEFLECTION = 
$$\frac{FL^3}{192 EI}$$

UNIFORMLY DISTRIBUTED LOAD (between fixed supports)



MAX DEFLECTION = 
$$\frac{WL^4}{384 EI}$$

Aluminum 606	3-T6 Properties				
Yield Strength 29,007 psi [200 MPa]					
Tensile Strength	33,359 psi [230 MPa]				
Modulus of Elasticity	10,000,000 psi [68.9 GPa]				

CONCENTRATED LOAD AT CENTER (simply supported)



 $WL^4$ 

8 EI

UNIFORMLY DISTRIBUTED LOAD (simply supported)

TOTAL DISTRIBUTED LOAD W = 
$$\frac{1}{L}$$
  
MAX DEFLECTION =  $\frac{1}{L}$ 

#### **T-Slot Nuts**

- Designed to fit into the T-slot cavity of extruded aluminum rails.
- Hammer nuts provide safe electrostatic discharging (ESD) connection.
- No machining required.
- Material: zinc plated steel

Material: zinc plated steel										
	T-Slot Nuts Selection									
Part Image	Nut Type	Holds Position Without Screw	ESD Connection							
00	Double Economy T-Nut			No						
0	Economy T-Nut									
(Tab)	Hammer Nut		No	Yes						
-	Slide-In Nut									
a rat	Roll-In Nut with Leaf Spring		No.	No						
and the	Roll-In Nut with Spring Loaded Ball		Yes							



			15 Series T-Slo	ot Nuts		
	Fits	Slot Size	15 Series (inch) 1.5x1.5 1.5x3	به مح م م م		
Part Number	Part Image	Price	Nut Type	Thread Size	Pack Quantity	Drawing Link
<u>161115</u>		\$17.50	Roll-In Nut	- 8-32 UNF		PDF
<u>161125</u>		\$9.50	Hammer Nut			PDF
<u>161114</u>		\$17.50	Roll-In Nut			PDF
<u>162996</u>	and an	\$17.50	Koli-in Nut		10	PDF
<u>162903</u>	•	\$9.00	Slide-In Nut	- 10-32 UNF		PDF
<u>161126</u>	10	\$8.25	Hammer Nut			PDF

#### **T-Slot Nuts - Continued**

		15	Series T-Slot Nuts	- Continued		
	Fits	Slot Size	15 Series (inch)	<u>به محمد</u> ۲		
Part Number	Part Image	Price	Nut Type	Thread Size	Pack Quantity	Drawing Link
<u>162904</u>	12	\$9.00	Slide-In Nut			PDF
<u>151097</u>	T.T	\$9.50	Hammer Nut	1/4-20 UNC		PDF
<u>162997</u>	and the	\$17.50	Roll-In Nut		. 10	PDF
<u>161123</u>	6	\$5.50	Economy T-Nut	1/4-20 UNC		PDF
<u>151098</u>	The second	\$20.00	Roll-In Nut	1/4-20 0110		PDF
<u>151096</u>	6	\$6.50	Economy T-Nut			PDF
<u>148805</u>	C 0	\$5.50	Double Economy T-Nut		4	PDF
<u>162905</u>	14	\$9.00	Slide-In Nut	5/16-18 UNC		PDF
<u>151099</u>	The second se	\$20.00	Roll-In Nut			PDF
<u>162998</u>	190	\$17.50	Roll-In Nut		10	PDF
<u>161129</u>	(de	\$8.00	Hammer Nut			PDF
<u>161119</u>		\$16.75	Roll-In Nut	M4-0.7		PDF
<u>162999</u>	and the	\$17.50	Non-III NUL			PDF

#### **T-Slot Nuts - Continued**

		15	Series T-Slot Nuts	- Continued		
	Fits	Slot Size	15 Series (inch)	یک چیچ پیچ		
Part Number	Part Image	Price	Nut Type	Thread Size	Pack Quantity	Drawing Link
<u>161130</u>	ne	\$8.00	Hammer Nut			PDF
<u>161120</u>	10	\$16.75	Roll-In Nut	M5-0.8		PDF
<u>163000</u>	-	\$17.50			10	PDF
<u>151214</u>		\$9.00	Hammer Nut			PDF
<u>162884</u>	a	\$9.75	Slide-In Nut	M6-1.0		PDF
<u>151215</u>	10	\$19.00	Roll-In Nut	WIO-1.0		PDF
<u>163001</u>	no a	\$17.50				PDF
<u>162885</u>	C	\$9.75	Slide-In Nut			PDF
<u>151216</u>	200	\$19.00	Roll-In Nut	M8-1.25		PDF
<u>163002</u>	a a	\$17.50	i von-iit ivut			PDF

#### 1-800-633-0405 **FATH<sup>®</sup> T-Slotted Rail Accessories**

#### **Fasteners**

· Choose from 4 Head types in numerous lengths

· Hex socket head

Part Number

<u>162994</u>

<u>161073</u>

162993

162995

161046

<u>161047</u>

<u>161048</u>

<u>161074</u>

<u>151040</u>

151041

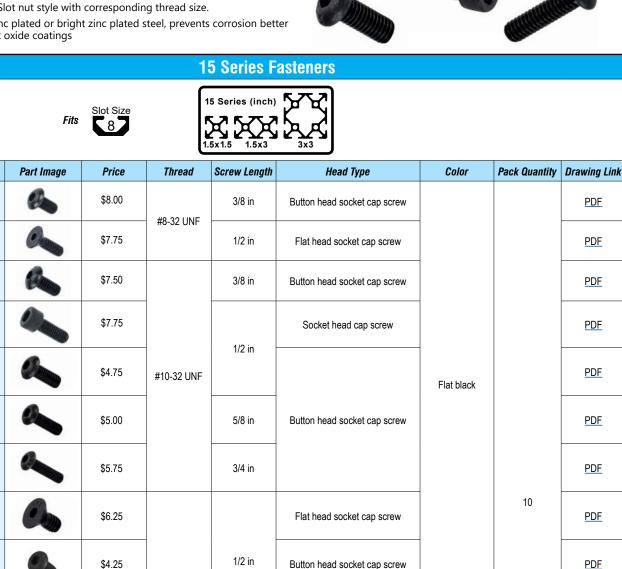
161049

<u>161075</u>

<u>161050</u>

<u>161087</u>

- · Select desired T-Slot nut style with corresponding thread size.
- Material: Black zinc plated or bright zinc plated steel, prevents corrosion better than typical black oxide coatings



Flanged button head socket cap

screw

Button head socket cap screw

Flat head socket cap screw

Button head socket cap screw

Socket head cap screw

9/16 in

5/8 in

1/4-20 UNC

\$5.25

\$4.50

\$6.25

\$4.75

\$4.00

Gloss black

Flat black

PDF

PDF

PDF

PDF

<u>PDF</u>

#### **Fasteners - Continued**

			15 Seri	es Fastene	ers - Continued			
	Fits	Slot Size		5 Series (inch)				
Part Number	Part Image	Price	Thread	Screw Length	Head Type	Color	Pack Quantity	Drawing Link
<u>161051</u>		\$4.75	- 1/4-20 UNC	3/4 in	Button head socket cap screw			PDF
<u>161052</u>		\$5.25	174 20 0110	1in		Flat black		PDF
<u>151100</u>		\$5.25		5/8 in	Button head socket cap screw			<u>PDF</u>
<u>151101</u>	C.	\$6.00	_	11/16 in	Flanged button head socket cap screw	Gloss black		<u>PDF</u>
<u>161053</u>	6	\$5.75	5/16-18 UNC	1/2 in		Flat black	10	PDF
<u>161054</u>	~	\$6.50	_	3/4 in	Button head socket cap screw			<u>PDF</u>
<u>161055</u>	~	\$7.50	_	1in				PDF
<u>161088</u>	0	\$2.25		8mm				PDF
<u>161089</u>		\$2.50		10mm	Socket head cap screw			<u>PDF</u>
<u>161056</u>	2	\$1.00	M4-0.7	TOTIN	Button head socket cap screw			PDF
<u>161076</u>	Comments C	\$1.50	_	12mm	Flat head socket cap screw			PDF
<u>161057</u>	2	\$1.25		40	Button head socket cap screw	Bright zinc		PDF
<u>161090</u>		\$2.50		10mm	Socket head cap screw			PDF
<u>161077</u>	- Demos	\$1.75	- M5-0.8	40	Flat head socket cap screw			PDF
<u>161091</u>	e la	\$2.50		12mm	Socket head cap screw			<u>PDF</u>

#### **Fasteners - Continued**

			15 Seri	es Fastene	ers - Continued			
	Fits	Slot Size		5 Series (inch)				
Part Number	Part Image	Price	Thread	Screw Length	Head Type	Color	Pack Quantity	Drawing Link
<u>161058</u>	2	\$1.75	M5-0.8	12mm	Button head socket cap screw			PDF
<u>161092</u>		\$2.50		10mm	Socket head cap screw			<u>PDF</u>
<u>161078</u>	<u>O</u>	\$2.25			Flat head socket cap screw			<u>PDF</u>
<u>161059</u>	2	\$2.00		12mm	Button head socket cap screw		10	<u>PDF</u>
<u>161093</u>		\$2.75			Socket head cap screw			<u>PDF</u>
<u>161079</u>		\$2.50			Flat head socket cap screw			<u>PDF</u>
<u>161060</u>	E	\$2.25		14mm	Button head socket cap screw			<u>PDF</u>
<u>161094</u>	2	\$2.75	- M6-1.0		Socket head cap screw	Bright zinc		<u>PDF</u>
<u>161080</u>		\$2.50	WIO-1.0		Flat head socket cap screw	-		<u>PDF</u>
<u>161061</u>		\$2.50		16mm	Button head socket cap screw			<u>PDF</u>
<u>161095</u>	e la compañía de la compa	\$2.75			Socket head cap screw			<u>PDF</u>
<u>161062</u>		\$2.75		18mm	Button head socket cap screw			<u>PDF</u>
<u>161096</u>	0	\$3.00		1011111	Socket head cap screw			<u>PDF</u>
<u>161081</u>	0	\$2.50		20mm	Flat head socket cap screw			<u>PDF</u>
<u>161063</u>		\$2.75		2011111	Button head socket cap screw			<u>PDF</u>

#### **Fasteners - Continued**

			15 Seri	es Fastene	ers - Continued			
	Fits	Slot Size		15 Series (inch)				
Part Number	Part Image	Price	Thread	Screw Length	Head Type	Color	Pack Quantity	Drawing Link
<u>161097</u>		\$3.25	- M6-1.0	20mm	Socket head cap screw			PDF
<u>161064</u>	8	\$3.25	WO-1.0	25mm	Button head socket cap screw			PDF
<u>161082</u>	0	\$4.75			Flat head socket cap screw			PDF
<u>161065</u>	R	\$4.25		12mm	Button head socket cap screw			PDF
<u>161098</u>		\$4.75			Socket head cap screw	Bright zinc	10	PDF
<u>161066</u>	S.	\$4.50			Button head socket cap screw			<u>PDF</u>
<u>161083</u>		\$5.00		14mm	Flat head socket cap screw			<u>PDF</u>
<u>161099</u>	2	\$5.00			Socket head cap screw			PDF
<u>161084</u>	0	\$5.50	M8-1.25		Flat head socket cap screw			PDF
<u>161100</u>	and a state	\$5.50			Socket head cap screw			<u>PDF</u>
<u>161067</u>	8	\$4.50		16mm	Putton boad cocket can corour			PDF
<u>151183</u>	6.	\$4.75			Button head socket cap screw			<u>PDF</u>
<u>151184</u>	0	\$5.50			Flanged button head socket cap screw	Gloss black		<u>PDF</u>
<u>161085</u>		\$5.50		18mm	Flat head socket cap screw	Dright -inc		<u>PDF</u>
<u>161068</u>	8	\$5.00		ιοιιιΠ	Button head socket cap screw	Bright zinc		<u>PDF</u>

#### **Fasteners - Continued**

			15 Serie	es Fastene	ers - Continued								
	Fits Slot Size												
Part Number	Part Image	Price	Thread	Screw Length	Head Type	Color	Pack Quantity	Drawing Link					
<u>161101</u>	0	\$5.50		18mm	Socket head cap screw			PDF					
<u>151241</u>	C.	\$4.50		00	Button head socket cap screw			PDF					
<u>161102</u>	0	\$5.75		20mm	Socket head cap screw	Bright zinc	10	PDF					
<u>161086</u>		\$7.00	M8-1.25	05.000	Flat head socket cap screw			PDF					
<u>161069</u>	No.	\$5.25		25mm				PDF					
<u>161070</u>		\$8.00		40mm	Button head socket cap screw			PDF					
<u>118284</u>	(E)	\$2.50	5/16-18 UNC	1in	Hammer head screw and flange nut		1	PDF					

	15 Series Self Forming / Tapping Screws											
Fits 15 Series Core Hole 15 Series (inch) Works with Aluminum with hole diameter 0.256" - 0.276" [6.6 - 7.0 mm]												
Part Number	Part Image	Price	Thread	Screw Length	Head Type	Color	Pack Quantity	Drawing Link				
<u>161105</u>	0	\$17.00		05.00	Self-Tapping Screw Button head socket cap			PDF				
<u>161106</u>	e	\$9.25	S7	25mm	Self-Tapping Screw Flanged button head socket cap T-40 Torx	Bright zinc	10	PDF				
<u>161107</u>	0	\$17.00		40mm	Self-Tapping Screw Button head socket cap			PDF				

Self Forming / Tapping Screw Installation

1.1.1 - 00

#### 1-800-633-0405 For the latest **FATH**<sup>®</sup> **T-Slotted Rail Accessories**

#### **Connecting Components**

- Connects two or three T-slot rails together.
- Recommended ADC Fastener based on part feature, slot depth and core hole.
- Material: varies by part

			<b>15 Series</b>	Connecti	ıg Compon	ents			
	Fits	Slot Size	15 S 1.5x1	ieries (inch)	۲ ۲ ۲ ۲ ۲				
Part Number	Part Image	Price	Description	Fits Profile	Material	Recommen Fastener (ADC Core Hole Attachment	nded Screw Part Number) *T-Slot Attachment 2	Pack Quantity	Drawing Link
<u>148954</u>	00	\$10.00	2d Cube						PDF
<u>166302</u>		\$12.00	Connector						PDF
<u>148957</u>	00	\$11.50	_ 3d Cube			<u>161105</u>	<u>151100</u>		PDF
<u>166303</u>		\$13.00	Connector		Die-cast aluminum			1	PDF
<u>151107</u>	1.1	\$7.50				Fasteners Included	Fasteners Included		PDF
<u>166304</u>	101	\$8.00							PDF
<u>151108</u>	1.7.1	\$11.00	Angle Connector	1.5 x 3in		<u>161105</u>			PDF
<u>166305</u>	10301	\$13.00							PDF
<u>151102</u>		\$23.50	Duo Connector		Steel			10	<u>PDF</u>
<u>151103</u>	A	\$96.00	T-Matic Connector	All 15 Series	Zinc plated steel	n/a	n/a	10	PDF
<u>151104</u>	\$ J. #	\$59.00	Automatic Connector		Steel			1	PDF
T-Slot Nut also required.									

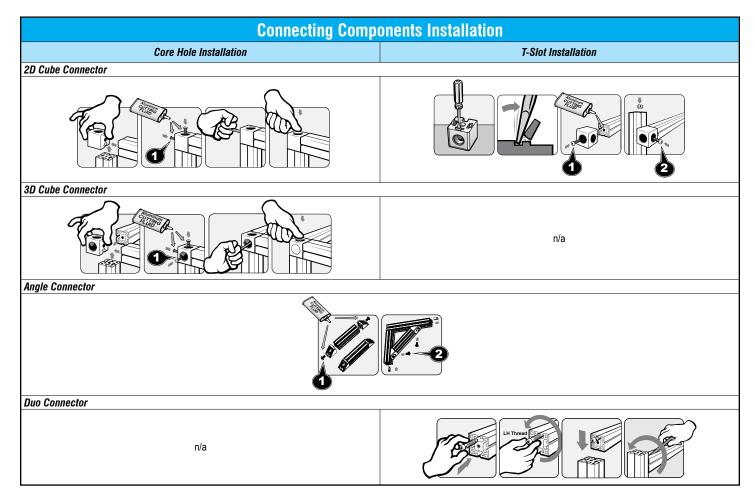
www.automationdirect.com

# 1-800-633-0405 For the latest

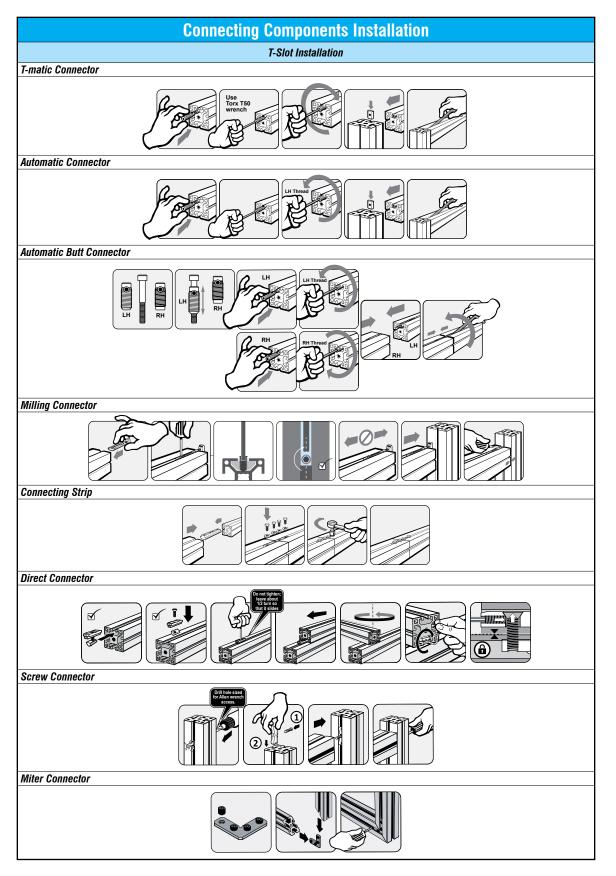
#### **Connecting Components - Continued**

		15 Se	ries Conne	cting Com	ponents -	Continue			
	Fits	Slot Size	15 Se 1.5x1.	ries (inch) 5 1.5x3					
Part Number	Part Image	Price	Description	Fits Profile	Material		nded Screw Part Number) *T-Slot Attachment <b>2</b>	Pack Quantity	Drawing Link
<u>151105</u>		\$9.50	Automatic Butt Connector		Steel				<u>PDF</u>
<u>151106</u>	150 - 1ª	\$8.50	Milling Connector		Zinc plated steel		n/a	1	<u>PDF</u>
<u>151109</u>	Q_Q_Q_Q_Q_Q_Q_Q_Q_Q_Q_Q_Q_Q_Q_Q_Q_Q_Q_	\$15.50	Connecting Strip	All 15 Series					<u>PDF</u>
<u>162891</u>		\$13.00	Direct Connector		Steel	n/a	Fasteners included		PDF
<u>162961</u>	19 (B)	\$11.50	Miter Connector		Steel		M8-1.25 x 8mm set screw (4) included		PDF
<u>163009</u>	10	\$13.25	Screw Connector	1.5 x 1.5in	Zinc plated steel		Designer's choice	10	PDF
*T-Slot Nut also requir	red						1	1	

#### **Connecting Components - Continued**



#### **Connecting Components - Continued**



### **FATH T-Slotted Rail Accessories**

#### **Joining Plates**

• Connects two or more T-slot rails together.

- Recommended ADC Fastener based on part feature and slot depth.
- Material: Anodized aluminum



Fits   Statistics   Statistics   Statistics   Statistics     Part Humber   Part Image   Price   Description   Recommended Screw Fastemer I-Sold Attachment (DDC Part Number)   Peck Quantity   Drawing Link     151110   Image   Price   Description   Recommended Screw Fastemer I-Sold Attachment (DDC Part Number)   Peck Quantity   Drawing Link     151110   Image   Statistics   Peck Quantity   Peck Quantity   Peck Quantity     15500   Image   Statistics   Statistics   Peck Quantity   Peck Quantity     151111   Image   Statistics   Statistics   Peck Quantity   Peck Quantity     151111   Image   Statistics   Statistics   Peck Quantity   Peck Quantity     151111   Image   Statistics   Statistics   Peck Quantity   Peck Quantity     151112   Image   Statistics   Statistics   Statistics   Peck Quantity     151112   Image   Statistics   Statistics   Peck Quantity   Peck Quantity     151112   Image   Station<			1	5 Series Joinin	g Plates		
Pert HumberPeck QuantityPeck QuantityDrawing Link151110ImageS5.25ImagePeck QuantityDrawing Link165306ImageS5.25ImagePeck QuantityPeck QuantityPeck Quantity165306ImageS5.00ImagePeck QuantityPeck QuantityPeck Quantity165306ImageS5.00ImagePeck QuantityPeck QuantityPeck Quantity151111ImageS6.00S6.00Peck QuantityPeck QuantityPeck Quantity151112ImageS6.00S6.00Peck QuantityPeck QuantityPeck Quantity151112ImageS6.00S6.00Peck QuantityPeck QuantityPeck Quantity151112ImageS6.00S9.00Peck QuantityPeck QuantityPeck Quantity151112ImageS6.00S9.00Peck QuantityPeck QuantityPeck Quantity151112ImageS6.00S9.00Peck QuantityPeck QuantityPeck Quantity151112ImageS9.00S9.00Peck QuantityPeck QuantityPeck Quantity151112ImageS9.00S9.00Peck QuantityPeck QuantityPeck Quantity151112ImageS9.00Peck QuantityPeck QuantityPeck Quantity151112ImageS9.00Peck QuantityPeck QuantityPeck Quantity151112ImageS9.00Peck QuantityPeck QuantityPeck Quantity151112Image		Fits	Slot Size	XXX			
Instant   Image: Normal Sector Se	Part Number	Part Image	Price	Description	*T-Slot Attachment	Pack Quantity	Drawing Link
International Internatine International International International Internati	<u>151110</u>	• •	\$5.25				PDF
Index of the series of the s	<u>166306</u>		\$6.00				PDF
Ibititiz   Ibititizi   Ibititititizi   Ibititizi <th< th=""><th><u>151111</u></th><th></th><th>\$4.75</th><th>Straight Flat Plate</th><th></th><th></th><th>PDF</th></th<>	<u>151111</u>		\$4.75	Straight Flat Plate			PDF
Indication   Image: Constraint of the second sec	<u>166307</u>	1999	\$6.00				PDF
Image: Constraint of the second sec	<u>151112</u>	••••	\$6.25	-		1	PDF
Image: Constraint of the state of	<u>166308</u>	· · · · ·	\$7.00				PDF
166309 Image: Stand	<u>151113</u>		\$6.00	Square Flat Plate	151100 or 151101		PDF
166310   10.00   Rectangular Flat Plate   PDE     151115   11.00   \$11.00   PDE     166311   11.00   \$12.00   PDE     151116   \$8.50   PDE	<u>166309</u>		\$7.00		<u>131100</u> 01 <u>131101</u>		PDF
Image: Constraint of the state of	<u>151114</u>		\$8.50				PDF
151115 Image: Simple simpl	<u>166310</u>		\$10.00	Rectangular Flat Plate			PDF
151116   \$8.50   PDF	<u>151115</u>		\$11.00				PDF
	<u>166311</u>	1	\$12.00				PDF
Flat Plate	<u>151116</u>		\$8.50				PDF
166312   \$10.00   PDF     *T-Slot Nut also required			\$10.00	Flat Plate			PDF

#### **Joining Plates - Continued**

	15 Series Joining Plates - Cont'd											
	Fits	Slot Size	15 Series (inch) 1.5x1.5 1.5x3	۶۳ ۲ ۲ ۲ ۲ ۲								
Part Number	Part Image	Price	Description	Recommended Screw Fastener *T-Slot Attachment (ADC Part Number)	Pack Quantity	Drawing Link						
<u>151117</u>		\$12.00	Elsi Dist.			PDF						
<u>166313</u>		\$14.00	- Flat Plate			PDF						
<u>151118</u>	• • •	\$9.25				PDF						
<u>166314</u>		\$11.00				PDF						
<u>151119</u>		\$12.00		<u>151100</u> or <u>151101</u>	1	PDF						
<u>166315</u>		\$14.00	T-Shaped Flat Plate			PDF						
<u>151120</u>		\$18.50				PDF						
<u>166316</u>		\$22.00				PDF						
<u>151121</u>		\$18.50	Cross Flat Plate			PDF						
<u>166317</u>		\$22.00				PDF						
<u>151122</u>		\$13.50	L-Shaped Flat Plate			PDF						
<u>166318</u>		\$16.00				PDF						
<u>151123</u>		\$14.50	- T-Shaped Flat Plate			PDF						
<u>166319</u>		\$17.00	ו-טוומעסט דומג דומנפ			PDF						
*T-Slot Nut also requ	uired											

-

.. 00

### 1-800-633-0405 For the latest **FATH**<sup>®</sup> **T-Slotted Rail Accessories**

#### **Brackets**

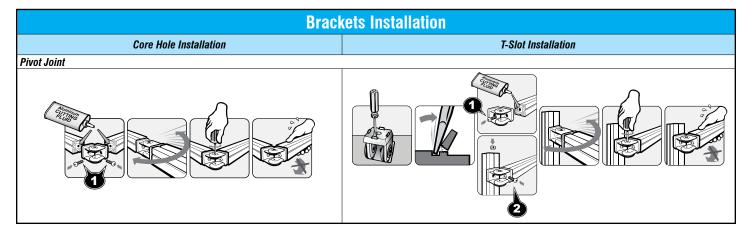
- Connects two T-slot rails together at a 90° angle
- Recommended ADC Fastener based on part feature and slot depth
- Material: varies by part

			<u>15 Se</u>	eries Brackets	5			
	Fits	Slot Size	15 Ser 1.5x1.5	ies (inch)				
				Recommended (ADC Par				
Part Number	Part Image	Price	Description	Core Hole Attachment	*T-Slot Attachment <b>2</b>	Pack Quantity	Material	Drawing Lini
<u>148916</u>	E	\$4.00			151100			PDF
<u>166321</u>		\$4.00			<u>151100</u>		Die-cast	PDF
<u>151125</u>		\$7.75			<u>161054</u>		aluminum	PDF
<u>166322</u>		\$9.00	Angle Bracket					PDF
<u>151126</u>	ROF	\$11.50		n/a	151101	1	Die-cast zinc	PDF
<u>166323</u>	Print Print	\$13.00						PDF
<u>151124</u>	. 6	\$3.75	lasida Carran Decelut					PDF
<u>166320</u>		\$4.00	Inside Corner Bracket					PDF
<u>151127</u>		\$6.50	Wide Inside Corner					PDF
<u>166324</u>		\$8.00	Bracket		<u>151100</u> or <u>151101</u>		Anodized aluminum	PDF
<u>151128</u>		\$6.00	Tall Inside Corner					PDF
<u>166325</u>		\$7.00	Tall Inside Corner Bracket					PDF
148906	· · ·	\$9.00						PDF
<u>166326</u>		\$11.00						PDF

#### **Brackets - Continued**

	15 Series Brackets - Continued											
	Fits	Slot Size	15 Ser 1.5x1.5	ies (inch)								
Part Number	Part Image	Price	Description	Recommended (ADC Part Core Hole Attachment	Screw Fastener t Number) *T-Slot Attachment 2	Pack Quantity	Material	Drawing Link				
<u>151129</u>	C	\$3.75	Gusseted Inside					PDF				
<u>166327</u>		\$4.00	Corner Bracket					PDF				
<u>151130</u>	00	\$7.75	Tall Gusseted Inside		<u>151100</u> or <u>151101</u>		Anodized aluminum	PDF				
<u>166328</u>	50	\$9.00	Corner Bracket			1		PDF				
<u>148910</u>		\$6.75	Wide Gusseted Inside	n/a				<u>PDF</u>				
<u>166329</u>	8	\$8.00	Corner Bracket					<u>PDF</u>				
<u>151131</u>	1	\$13.00	Gusseted Inside					<u>PDF</u>				
<u>166330</u>	000	\$16.00	Corner Bracket					<u>PDF</u>				
<u>151132</u>	501	\$29.50	- Pivot Joint					PDF				
<u>166331</u>		\$35.00		104055	454400			<u>PDF</u>				
<u>148933</u>	(A)	\$39.50	Pivot Joint With	<u>161055</u>	<u>151100</u>		Die-cast zinc	<u>PDF</u>				
<u>166332</u>		\$45.00	Locking Handle					PDF				
*T-Slot Nut also re	equired.											

#### **Brackets - Continued**

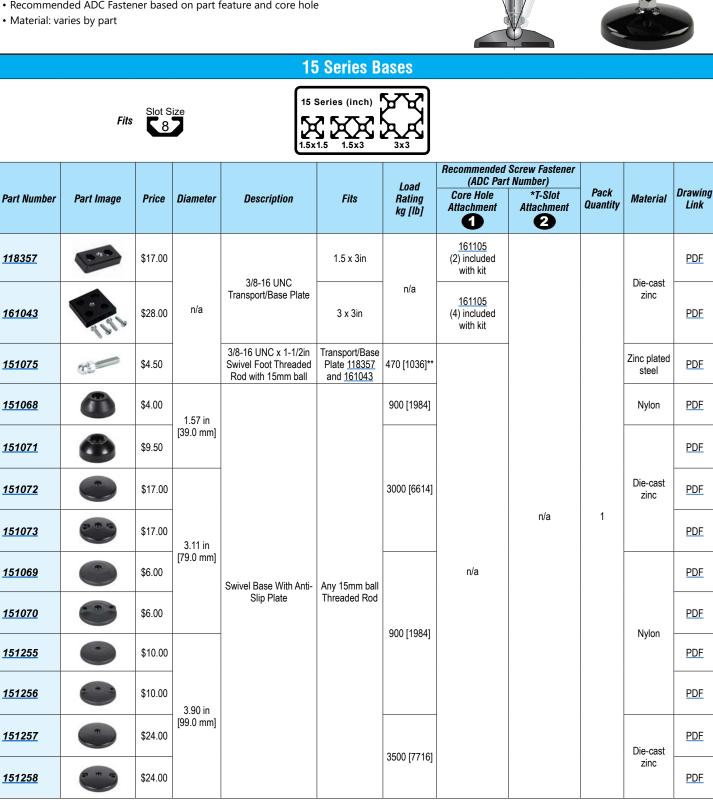


For the latest prices, please check AutomationDirect.com.

#### 1-800-633-0405 **FATH<sup>®</sup> T-Slotted Rail Accessories**

#### Bases

- Recommended ADC Fastener based on part feature and core hole
- · Material: varies by part



\*T-Slot Nut also required

\*\*Based on installation with Transport / Base Plate

Load rating of a swivel foot assembly is based on the part with the lowest load rating, typically the threaded rod.

Example:

Threaded rod load rating = 210kg [463lb]

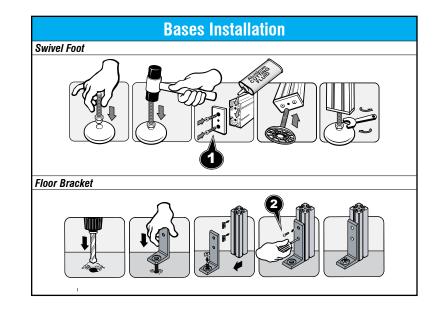
Swivel base load rating = 3000kg [6614lb]

Swivel foot assembly load rating = 210kg [463lb]

#### **Bases - Continued**

	15 Series Bases - continued												
	Fits	Slot S	ize	15 S 1.5 x 1	eries (inch)	۲۲ ۲ ۲ ۲ ۲ ۲							
						Load	Recommended (ADC Part		Pack Quantity				
Part Number	Part Image	Price	Diameter	Description	Fits	Rating kg [lb]	Core Hole Attachment	*T-Slot Attachment		Material	Drawing Link		
<u>162933</u>	•	\$12.50	See 2D	Extended Swivel Base	Any 15mm ball Threaded	1000 [2204]	_	n/a		Nylon	PDF		
<u>162934</u>	0.	\$27.00	drawing		Rod	3000 [6613]				Die-cast zinc	PDF		
<u>166333</u>	Л	\$30.00			1.5 x 1.5 in,						PDF		
<u>166334</u>	A	\$30.00		Foot Console	3 x 3in		n/a	<u>161054</u>	1	Die-cast	PDF		
<u>166335</u>	Л	\$30.00	n/a		1.5 x 3in.	1.5 x 3in,	n/a		101001		aluminum	PDF	
<u>166336</u>	Д	\$30.00			3 x 3in						PDF		
<u>162957</u>		\$11.50		Floor Bracket	1.5 x 1.5 in, 1.5 x 3in, 3 x 3in			<u>151100</u>		Anodized aluminum	PDF		
**Based on ins Load rating of Example: Threaded rod Swivel base lo	T-Slot Nut also required *Based on installation with Transport / Base Plate .oad rating of a swivel foot assembly is based on the part with the lowest load rating, typically the threaded rod. Example: Threaded rod load rating = 210kg [463lb] Swivel base load rating = 3000kg [6614lb] Swivel foot assembly load rating = 210kg [463lb]												

#### **Bases - Continued**



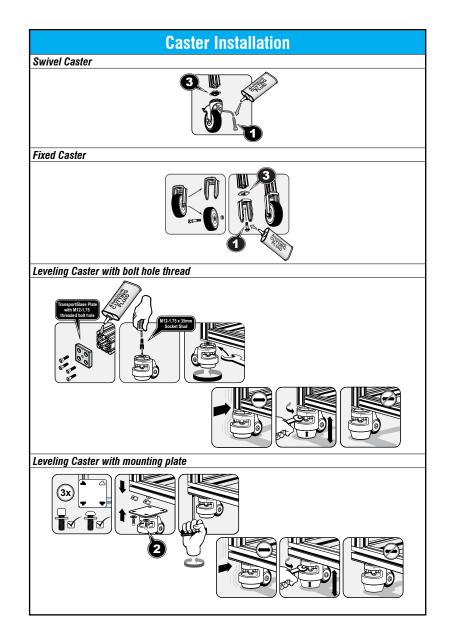
#### Casters

- Recommended ADC Fastener based on part feature and attachment type
- Material: varies by part

				15 Series	Casters					
	Fits	Slot Size	9	15 Series (inch 1.5x1.5 1.5x3						
						Recommended (ADC Part	Screw Fastener t Number)			
Part Number	Part Image	Price	Description	Requires	Load Rating kg [lb]	Core Hole Attachment	*T-Slot Attachment 2	Pack Quantity	Material	Drawing Link
<u>151134</u>	I	\$47.00	Swivel Caster (requires Swivel Caster Adapter Plate <u>151136)</u>	2/2	400 (060)	<u>161107</u>			Thermoplastic	<u>PDF</u>
<u>151135</u>	5	\$40.50	Fixed Caster (requires Fixed Fixed Caster Adapter Plate <u>161040)</u>	n/a	122 [269]	<u>161106</u>	n/a		polyurethane/ nylon/steel	PDF
<u>151136</u>	۲	\$4.50	Swivel Caster Adapter Plate	Requires Swivel Caster <u>151134)</u>	n/a				Steel	PDF
<u>161040</u>	.0.	\$3.25	<b>3</b> Fixed Fixed Caster Adapter Plate	Requires Fixed Caster <u>151135</u>	11/a				Die-cast zinc	PDF
<u>151137</u>	I	\$62.00	Swivel Caster	n/a	122 [269]		<u>161053</u>	1	Thermoplastic polyurethane/	PDF
<u>151138</u>	3	\$49.00	Fixed Caster	ii/a	122 [209]				nylon/steel	PDF
<u>163010</u>	۲	\$40.00		Transport / Base Plate with	250 [551]	n/a	n/a			PDF
<u>163011</u>		\$52.00		M12-1.75 threaded hole	500 [1102]		11/a		Die-cast aluminum/	PDF
<u>163012</u>		\$41.00	Leveling Caster	-14	250 [551]		151040	-	steel/nylon/ rubber	PDF
<u>163013</u>		\$56.00		n/a	500 [1102]		<u>151040</u>			PDF
*T-Slot Nut also	required		1		1	I	I	1	1	1

www.automationdirect.com

#### **Casters - Continued**



#### Hinges

- Recommended ADC Fastener based on part feature and slot depth
- Material: varies by part



	15 Series Hinges										
	Fits	Slot Size	15 Series ( 1.5x1.5 1.								
Part Number	Part Image	Price	Description	Recommended Screw Fastener *T-Slot Attachment (ADC Part Number)	Pack Quantity	Material	Drawing Link				
<u>151139</u>		\$7.25	Left-Hand Detachable Combination Hinge				PDF				
<u>151140</u>		\$7.25	Right-Hand Detachable Combination Hinge		1	Fiberglass reinforced plastic	PDF				
<u>151141</u>		\$7.25	Non-Detachable Combination Hinge				PDF				
<u>151142</u>		\$12.50	Non-Detachable Combination Hinge With Locking Lever	<u>161075</u>			PDF				
<u>151143</u>	1 3 A	\$18.00	Left-Hand Detachable Combination Hinge				PDF				
<u>151144</u>	H H	\$18.00	Right-Hand Detachable Combination Hinge			Die-cast aluminum	PDF				
<u>151145</u>	a la	\$18.00	Non-Detachable Combination Hinge				PDF				
*T-Slot Nut also requ	iired										

# 1-800-633-0405 For the latest

#### Panel and Door Elements

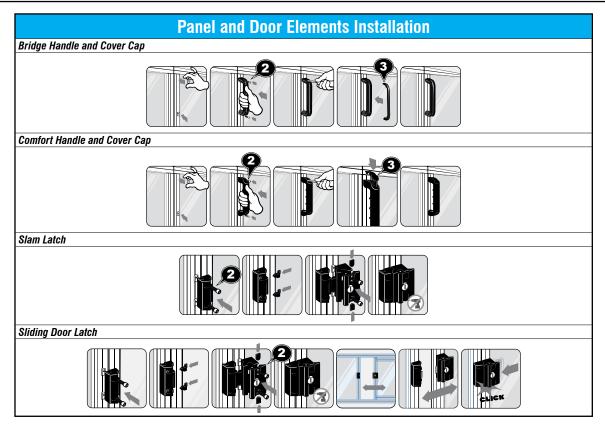
- Recommended ADC Fastener based on part feature and slot depth
- Material: varies by part



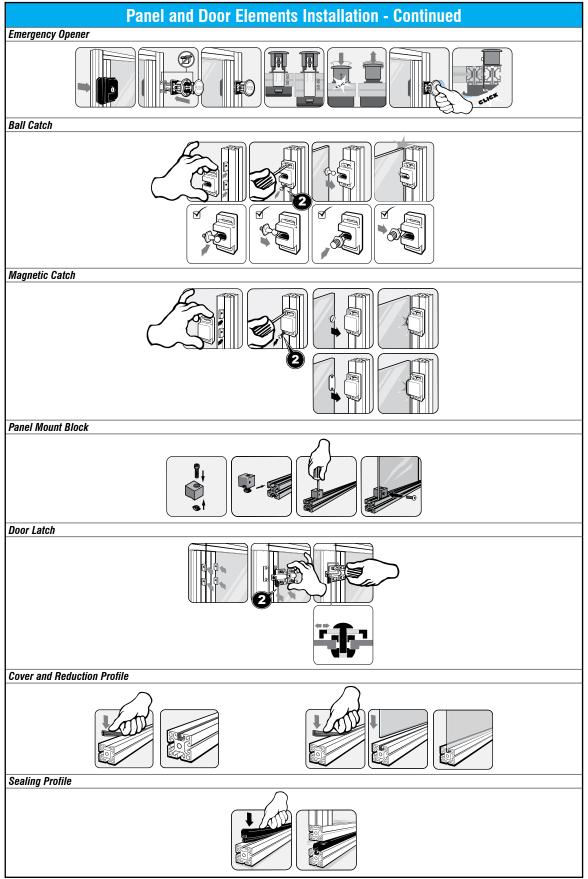
		1	5 Series Panel	and Door Elements			
	Fits	Slot Size	15 Series				
Part Number	Part Image	Price	Description	Recommended Screw Fastener *T-Slot Attachment (ADC Part Number)	Pack Quantity	Material	Drawing Link
<u>151146</u>	-	\$6.00		<u>161048</u>			PDF
<u>151147</u>	~	\$6.00	Bridge Handle	<u>151100</u>			PDF
<u>151148</u>		\$6.25	Cover Cap 3	n/a			PDF
<u>151149</u>		\$6.50	Comfort Handle	<u>161054</u>		Fiberglass	PDF
<u>151150</u>	~~	\$2.25	Cover Cap 3	n/a		reinforced plastic	PDF
<u>151151</u>		\$12.50	Comfort Handle	<u>161054</u>			PDF
<u>151152</u>	~~~	\$3.00	Cover Cap 3	n/a	1		PDF
<u>151153</u>		\$33.50	Machine Handle	<u>151100</u>			PDF
<u>151154</u>		\$47.00	Compact Slam Latch				PDF
<u>151155</u>		\$58.00	Compact Sliding Door Latch	<u>161050</u>		Die-cast aluminum	PDF
<u>151156</u>	6	\$37.00	Emergency Opener	<u>161087</u>		Fiberglass reinforced plastic	PDF
<u>151157</u>	N ST	\$7.25	Ball Catch	<u>161051</u>			PDF
*T-Slot Nut also requ	uired		1		1	1	

	15 Series Panel and Door Elements - Continued								
	Fits Slot Size								
Part Number	Part Image	Price	Description	Recommended Screw Fastener *T-Slot Attachment (2) (ADC Part Number)	Pack Quantity	Material	Drawing Link		
<u>151158</u>	WE LIN	\$14.50	Double Ball Catch	<u>161076</u>		Brass	PDF		
<u>151159</u>		\$23.00	Door Latch	<u>161087</u>		Die-cast zinc	<u>PDF</u>		
<u>162963</u>		\$8.50	Magnetic Catch	<u>161048</u>		Nylon/steel			
<u>162911</u>	2	\$5.00	Panel Holder	<u>151100</u>	1	Anodized aluminum	PDF		
<u>162916</u>	• •	\$6.00				alaminan	PDF		
<u>162922</u>	0	\$5.75	Panel Mount Block	Fasteners included		Lacquered aluminum Powder-coated aluminum			
<u>162923</u>		\$5.75							
<u>162977</u>	hh	\$8.50	Hanger	<u>161050</u>		Die-cast zinc	PDF		
<u>162978</u>		\$3.00	Panel Uni-Block	n/a	10		PDF		
<u>162979</u>		\$3.00		iva	10	Nylon	PDF		
*T-Slot Nut also require	ed	-							

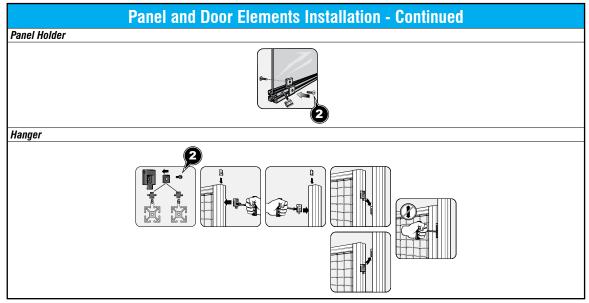
	15 Series Panel and Door Elements - Continued							
Fits Slot Size								
Part Number	Part Image	Price	Description	Recommended Screw Fastener *T-Slot Attachment (ADC Part Number)	Pack Quantity	Material	Drawing Link	
<u>151160</u>		\$56.00	Sealing Strip		2	PVC/TPE	<u>PDF</u>	
<u>151163</u>		\$25.00	Cover Profile			Nitrile rubber	<u>PDF</u>	
<u>162928</u>		\$500.00	Sealing Profile	n/a	1	Nitrile rubber	PDF	
<u>151165</u>		\$87.00	Cover Profile		25	Bolygropydore	<u>PDF</u>	
<u>151164</u>		\$110.00	Cover And Reduction Profile		20	Polypropylene	PDF	
*T-Slot Nut also requir	red							



### **FATH T-Slotted Rail Accessories**



# **FATH T-Slotted Rail Accessories**



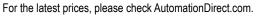
#### 1-800-633-0405 **FATH<sup>®</sup> T-Slotted Rail Accessories**


#### **Slides and Rollers**

#### Linear Bearings

- No Shimming required!
- Verified fit with SureFrame 15 & 40 Series
- Static Load rating (Co) up to 4,000 N (900 lbf)
- Single and Double Flange Styles
- Available in Black or Silver
- Optional Brake Assemblies Note: Not all Slot size 8 profiles are made the same, so it is important to confirm that the "a2" dimension of the profile is 3.0-4.5mm for adequate engagement and ultimate slide performance.

**15 Series Slides and Rollers** 15 Series (inch) Slot Size Fits 8 Load Ratings Part Pack Drawing Part Image Price Description Fits Material Static (Co) Yaw Moment **Reverse Static Roll Moment** Quantity Number Link N[lbf] (-Co) N[lbf] (Mr) N-m[lbf-ft] (My) N-m[lbf-ft] <u>166337</u> \$60.00 PDF 3-slot, double 1000 500 40 150 flange, short linear [225] [112] [29] [111] bearing <u>166338</u> \$60.00 PDF 1.5 x 1.5 in, 1.5 x 3in, 166339 \$120.00 PDF 3-slot, double flange, 80 200 long linear [59] [147] bearing <u>166340</u> \$130.00 PDF 2000 1000 [450] [225] <u>166341</u> \$80.00 PDF 4-slot, double 150 flange, 50 short linear [37] [111] bearing 166342 \$80.00 PDF Aluminum/ 1.5 x 3in, 3 x 3in die-cast zinc/ 1 polyoxymethylene <u>166343</u> \$150.00 PDF (POM) 4-slot, double 4000 2000 200 flange, 100 long linear [889] [450] [74] [147] bearing 166344 \$160.00 PDF \$60.00 <u>166345</u> PDF 3-slot, single 1000 500 40 150 flange, short linear [225] [112] [29] [111} bearing <u>166346</u> \$60.00 PDF 1.5 x 1.5 in, 1.5 x 3in, 166347 \$120.00 PDF 3-slot, single 2000 1000 200 flange, 80 long linear [450] [225] [59] [147] bearing \$120.00 <u>166348</u> PDF

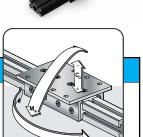






Adjust side screws for optimum sliding

performance



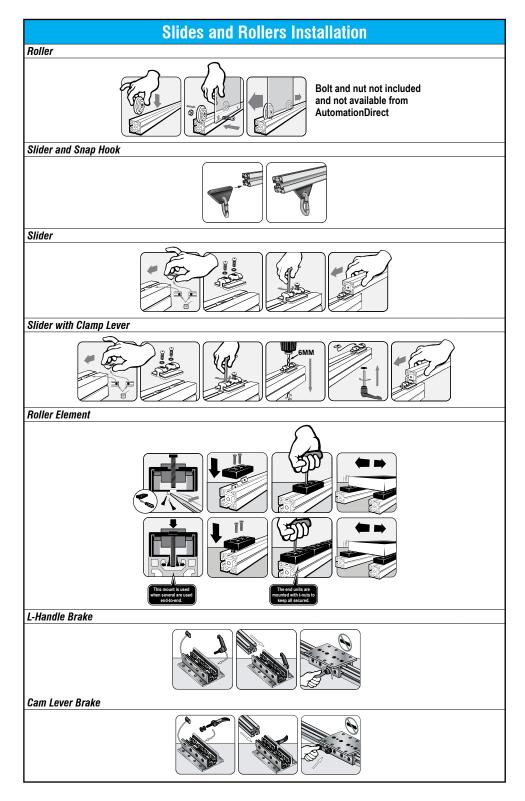
# 1-800-633-0405 For the latest

#### **Slides and Rollers - Continued**



	15 Series Slides and Rollers - Cont'd															
	Fits Slot Size															
Part Number	Part Image	Price	Description	Fits	Pack Quantity	Recommended Screw Fastener T-Slot Attachment <b>2</b>	Material	Drawing Link								
<u>166349</u>	6.	\$45.00	Cam Lever Brake	All 15 Series Linear		n/a	Plastic/steel	<u>PDF</u>								
<u>166350</u>	5	\$28.00	L-Handle Brake	Bearings		100	FIDSUC/SLEEP	<u>PDF</u>								
<u>151168</u>	o and the second	\$18.00	Slider			Fasteners included	Rubber/plastic/ steel	<u>PDF</u>								
<u>151169</u>	Canada Time 1	\$36.00	Slider With Clamp Lever	n/a		Fasieners included		<u>PDF</u>								
<u>148974</u>		\$9.50	Roller					l					1		Nylon	<u>PDF</u>
<u>151166</u>		\$4.50	Slider		_	n/a	Glass-filled nylon	PDF								
<u>151089</u>	0	\$4.50	Snap Hook	Slider <u>151166</u>			Zinc plated steel	PDF								
<u>163020</u>	2020	\$13.75	Roller Element With Guide	All 15 Series		Fasteners included	Thermoplastic	<u>PDF</u>								
<u>163021</u>	Rolat	\$14.50	Roller Element Without Guide	All 15 Series			polyurethane/ nylon/steel	<u>PDF</u>								

#### **Slides and Rollers - Continued**



#### **Monitor Mounts**

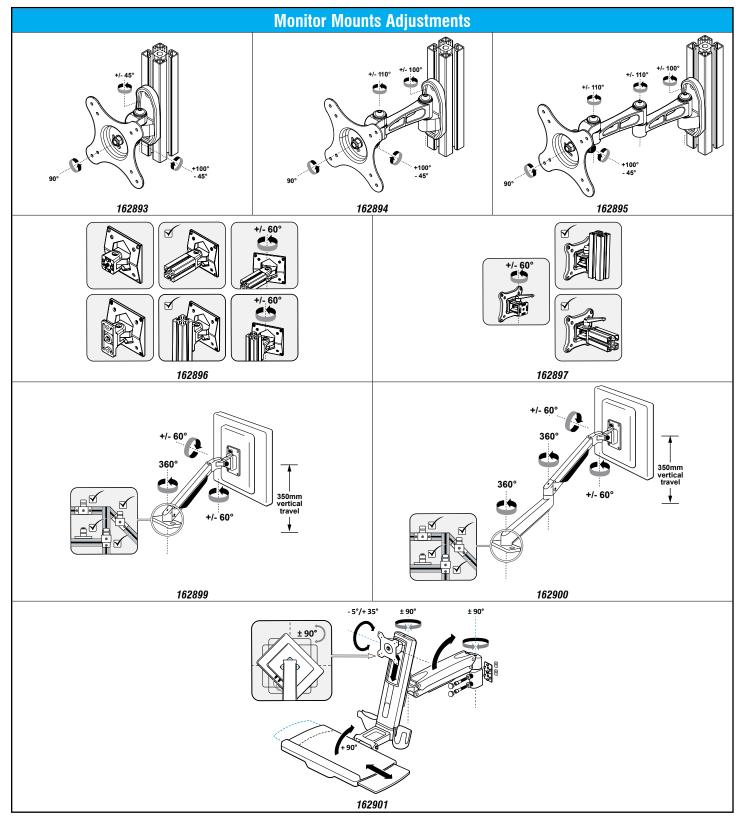




	15 Series Monitor Mounts						
Durable steel	ware included for several	Fits Slot S	– וצאצאנאנא	<b>A</b>	• VESA Mounting Stan # 100 X 100mm # 75 X T5mm # 4X M4-0.7 Threaded •	• dard Holes.	
Part Number	Part Image	Price	Description	Load Rating kg [lb]	Pack Quantity	Installation Instructions Link	Drawing Link
<u>162893</u>	<b>By</b>	\$42.00				PDF	<u>PDF</u>
<u>162894</u>		\$50.00	Swivel Monitor Mount			PDF	<u>PDF</u>
<u>162895</u>	<b>FM</b>	\$58.00		15 [33.1]		PDF	<u>PDF</u>
<u>162896</u>	H	\$92.00	Monitor Mounting Joint		1	PDF	<u>PDF</u>
<u>162897</u>	Ē	\$92.00	Monitor Holder			PDF	<u>PDF</u>
<u>162899</u>		\$325.00	4-Axis Mounting Support			PDF	PDF
<u>162900</u>		\$375.00	5-Axis Mounting Support	10 [22.0]		PDF	PDF
<u>162901</u>		\$600.00	4-Axis Workstation	8 [17.6]		PDF	PDF

### **FATH T-Slotted Rail Accessories**

#### **Monitor Mounts - Continued**

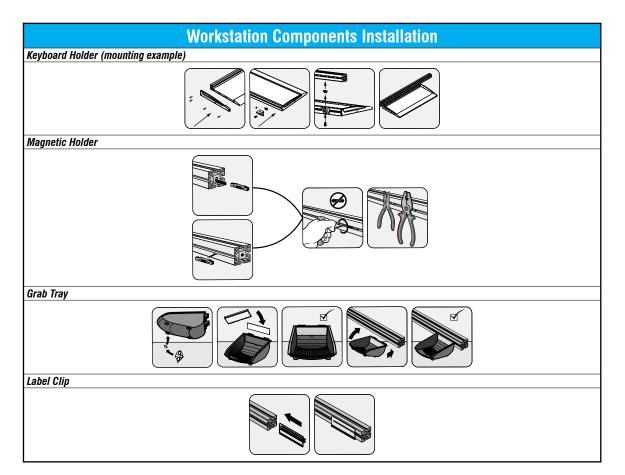


### **FATH T-Slotted Rail Accessories**

#### **Workstation Components**



	15 Series Workstation Components							
	Fits Slot Size $15$ Series (inch) $15$ Series (inc							
Part Number	Part Image	Price	Description	Load Rating kg [lb]	Pack Quantity	Material	Drawing Link	
<u>162902</u>		\$185.00	Keyboard Holder (requires mounting solution, designer's choice)			Aluminum/nylon	<u>PDF</u>	
<u>162906</u>		\$8.00	Magnetic Holder	. n/a	1	Nylon/steel	PDF	
<u>162964</u>		\$9.00	Grab Tray			Nylon	PDF	
<u>162965</u>		\$2.00	Label Clip			PVC	PDF	

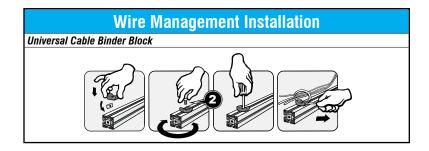


# 1-800-633-0405 For the latest

#### Wire Management



	15 Series Wire Management								
	Fits	Slot Size	15 Series (inch 1.5x1.5 1.5x3						
Part Number	Part Image	Price	Description	Pack Quantity	Recommended Screw Fastener *T-Slot Attachment 2 (ADC Part Number)	Material	Drawing Link		
<u>151162</u>		\$89.00	Conduit Cover 2000mm long	2		Polypropylene	PDF		
<u>151174</u>	-	\$15.50	Cross Cable Binding Block		n/a	Nylon	<u>PDF</u>		
<u>151175</u>	9	\$64.00	Hook And Loop 10			Glass-filled nylon/ polypropylene	<u>PDF</u>		
<u>151176</u>	~	\$38.50	Clip Cable Binder With Hammer			Nylon/rubber	<u>PDF</u>		
<u>151177</u>	<b>Fr</b>	\$28.50	Ground Connector	1	Fasteners included	Glass-filled nylon/ copper/steel	PDF		
<u>151178</u>	AND BOOM	\$4.00	Grounding Terminal			Steel/brass	<u>PDF</u>		
<u>162982</u>	•	\$7.50	Universal Cable Binder Block	10	<u>161046</u>	Nylon	PDF		
*T-Slot Nut also requir	ed								



#### 1-800-633-0405 **FATH® T-Slotted Rail Accessories**

#### **Miscellaneous Accessories**



	15 Series Miscellaneous Accessories								
	Fits	Slot Size	15 S 1.5 x 1	eries (inch					
Part Number	Part Image	Price	Description	Requires	Fits Profile	Recommended Screw Fastener *T-Slot Attachment 2 (ADC Part Number)	Pack Quantity	Material	Drawing Link
<u>151171</u>		\$16.50			1.5 x 1.5in				PDF
<u>151172</u>		\$21.00	End Cap		1.5 x 3in		10	Glass-filled nylon	PDF
<u>151173</u>		\$37.00			3 x 3in	n/a			PDF
<u>151091</u>		\$6.00	Step Dumper			BHCS 8-32 x 1"	1	Rubber/zinc- plated steel	<u>PDF</u>
<u>151170</u>	O	\$9.00	Stop Bumper	. n/a					PDF
<u>162973</u>		\$3.25	Sensor Mounting Block for 8mm proximity sensor						PDF
<u>162974</u>		\$3.25	Sensor Mounting Block for 12mm proximity sensor		All 15 Series	(not sold by ADC)			PDF
<u>162929</u>		\$240.00	Side Protection Profile				5	Thermoplastic _ rubber	PDF
<u>162930</u>	E C	\$270.00	Corner Protection Profile						PDF
<u>162931</u>		\$28.00	Cover Cap for Side	<u>162929</u> or <u>162930</u>		n/a			PDF
<u>162932</u>		\$20.00	Cover Cap for Corner	<u>162930</u>			10		<u>PDF</u>
*T-Slot Nut also re	equired								

# 1-800-633-0405 For the latest

#### **Miscellaneous Accessories - Continued**

	Miscellaneous Installation
Sensor Mounting Block	
Side Protection Profile	
Corner Protection Profile	
Cover Cap for Side	
	$\wedge$
Cover Cap for Corner	