STAHL Intrinsically Safe Isolators



Overview

STAHL's easy-to-connect and user-friendly isolating barriers provide intrinsic safety and galvanic separation between the control system and the field device, insulating the field device from other parts of the system. Their isolating barrier range is easy to use and boasts an impressive range of functions and a long service life.



Features

- Compact: Dual Channel modules for most functions
- · Analog cards are HART capable
- Analog and digital cards are rated for SIL applications
- pac-Bus provides time-saving system for wiring

STAHL Intrinsically Safe Isolators Selection Guide						
Part Number	Price	Isolator Type	Field Device	Channels	Controller Side (PLC/DCS)	Drawing
			Analog Input (From Hazardou	is Area)		
9260-13-11-10S	\$489.00	Transmitter (1 channel)	0 to 20 mA or 4 to 20 mA	1 in / 1 out	Output range will match input range (active or passive)	PDF
9260-19-11-10S	\$690.00	Transmitter (splitter)	0 to 20 mA or 4 to 20 mA	1 in / 2 out	Output range will match input range (active)	PDF
9260-23-11-10S	\$774.00	Transmitter (2 channel)	0 to 20 mA or 4 to 20 mA	2 in / 2 out	Output range will match input range (active)	PDF

	Analog Output (To Hazardous Area)					
<u>9165-16-11-11S</u>	\$546.00	Isolating repeater	Output range will match input range (active)	1 in / 1 out	0 to 20 mA or 4 to 20 mA	PDF
<u>9265-26-11-10S</u>	\$779.00	Isolating repeater	Output range will match input range (active)	2 in / 2 out	0 to 20 mA or 4 to 20 mA	PDF

	Digital Input (From Hazardous Area)							
<u>9270-11-16-14S</u>	\$302.00	Switching repeater, 1 channel DC power	NAMUR sensor* or dry contacts	1 in / 1 out	1 changeover contact (SPDT relay)	PDF		
<u>9170-11-13-21S</u>	\$220.00	Switching repeater, 1 channel AC power	NAMUR sensor* or dry contacts	1 in / 2 out	2 changeover contacts (2 SPDT relays)	PDF		
9270-21-17-14S	\$350.00	Switching repeater, 2 channel DC power	NAMUR sensor* or dry contacts	2 in / 2 out	1 NO relay (max 250V / 2A)	PDF		
<u>9170-21-12-21S</u>	\$271.00	Switching repeater, 2 channel AC power	NAMUR sensor* or dry contacts	2 in / 2 out	1 changeover contact (SPDT relay)	PDF		
<u>9172-20-11-00S</u>	\$296.00	Ex i relay module (2 channel)	Intrinsically safe coil (14 to 30 V)	2 in / 2 out	1 changeover contact (SPDT relay)	PDF		

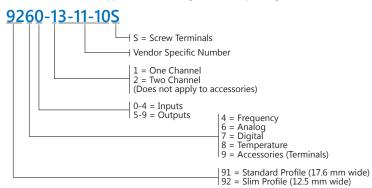
Digital Output (To Hazardous Area)						
9275-10-24-48- 11S	\$364.00	Digital output	Open circuit: 24.3 V 48mA at 9.7 V	1 in / 1 out	15 to 30 V for ON 0 to 5 V for OFF	PDF
<u>9175-20-14-11S</u>	\$509.00	Digital output	Open circuit: 17.5 V 43mA at 12V	2 in / 2 out	15 to 31.2 V for ON 0 to 5 V for OFF	PDF

	Temperature Converter (From Hazardous Area)					
9182-10-51-11S	\$625.00	Temperature transmitter	Thermocouple and RTD	1 in / 1 out	0 to 20 mA or 4 to 20 mA (active)	PDF
9180-10-77-11S	\$525.00	RTD repeater	RTD (PT 100)	1 in / 1 out	Equal to input signal (resistor)	PDF
9180-20-77-11S	\$768.00	RTD repeater	RTD (PT 100)	2 in / 2 out	Equal to input signal (resistor)	<u>PDF</u>

		F	requency Transmitter (From Haza	ardous Area)		
9146-10-11-12S	\$771.00	Frequency transmitter	NAMUR sensor* or voltage pulses	1 in / 1 out	0 to 20 mA or 4 to 20 mA (active) with two configurable dry contacts	PDF
<u>9146-20-11-11S</u>	\$1,001.00	Frequency transmitter	NAMUR sensor* or voltage pulses	2 in / 2 out	0 to 20 mA or 4 to 20 mA (active)	<u>PDF</u>

^{*} A NAMUR sensor is an intrinsically safe 2-wire sensor which supplies one of two signal levels depending on sensor state.

Part Number Nomenclature



STAHL Intrinsically Safe Isolators Temperature Converter

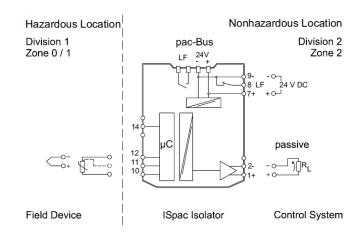


OTAIN LICE IN O. C. L. L.				
	AHL Intrinsically			
Temp	erature Converte	r Specifications		
		Thermal Input		
		<u>9182-10-51-118</u>		
Isolator Type		Temperature transmitter		
isolator Type	Installation Location (per NEC 500)	Class I, Division 2		
Explosion Protection	Ex Interface (for intrinsically safe interface) (per NEC 500)	Class I, II, III Division 1 or 2		
	Agency Approvals	ATEX (BVS), Brazil (ULB), Canada (FM), EAC (ENDCE), IECEx (BVS), India (PESO), Korea (KTL), Russia (Meteorological certificate), USA (FM), USA (UL)		
	Max Voltage (U ₀)	6.5 V		
Safety Data	Max Current (I _O)	19.7 mA		
	Max Power (P ₀)	32mW		
Functional Safety	Safety Integrity Level (SIL)	-		
	Number of Channels	1 in / 1 out		
	Line Fault Detection Relay	Yes		
	Auxiliary Power Range	18 to 31.2 VDC		
	Nominal Current	70mA		
	Power Consumption	1.9 W		
	Max Power Dissipation	1.9 W		
	Operation Indication	Green LED "PWR" Red LED "LF"		
	Input Function	2 wire circuits, 3 wire circuits, or 4 wire circuits		
Electrical Data	Thermocouple Input Type	B, E, J, K, N, R, T (Part <u>9191-VS-05</u> is required)		
	Resistance Temperature Detector (RTD) Input Type	PT 100		
	HART Compatible	No		
	Supply Voltage for Transmitter	Sensor current potentiometer < 0.25 mA		
	Output	0 to 20 mA or 4 to 20 mA (active)		
	Output Load Resistance Max (R _L)	750Ω		
Ambiano	Operating Temperature (Group Assembly)	-20°C to 60°C [-4°F to 140°F]		
Ambient Conditions	Operating Temperature (Single Device Installation)	-20°C to 70°C [-4°F to 158°F]		
	Storage Temperature	-40°C to 80°C [-40°F to 176°F]		
	Degree of Protection	IP20		
	Width	17.6 mm [0.69 in] (standard)		
Mechanical Data	Mounting Type	DIN rail		
mechanicai Dala	Wire Gauge Range	16 - 12 AWG		
	Mounting Position	Vertical or horizontal		
	Weight	0.28 lb [126 g]		



Connection Diagram

9182-10-51-11S



STAHL Temperature Converter Isolators Accessories Selection Guide					
Part Number	Price	Description	Weight		
9191-VS-05	\$120.00	External reference junction (cold junction compensation [CJC]) is required for thermocouple applications	0.19 oz [5 g]		



External reference junction (CJC) is required for thermocouple applications with 9182-10-51-11S

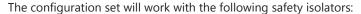
STAHL Intrinsically Safe Isolators Configuration Set



ISpac Wizard Software and Configuration Set

The 9199-20-02 configuration set allows serial communication between a PC and an isolator via the included USB-to-Serial Converter.

This set-up allows for quick programming. The software is provided on an included USB drive or as a free download. The software allows the user to save configuration files easily so that the same configuration can be duplicated on multiple cards. Windows operating system is required




- 9182 series Temperature Converter Isolator (for thermocouple applications)
- 9146 series Frequency Transmitter Isolator



Configuration Set Selection Guide			
Part Number	Price	Description	
9199-20-02	\$324.00	STAHL configuration set, for use with STAHL 9146 and 9182 isolators.	

STAHL Intrinsically Safe Isolators Accessories – pac-Bus System





Benefits of Using the pac-Bus System

- · Quick, easy wiring
- Can be installed on standard DIN rail without tools by simply snapping into place
- Can be expanded at any time with additional pac-Bus units
- Suitable for industrial environments subject to vibration
- Optional power supply module 9193 enables refused redundant 24VDC supply and fault signalization

STA	STAHL Intrinsically Safe Isolators Accessories (pac-Bus System) Selection Guide						
Part Number	Price	Description	Weight	Drawing			
9194-50-01	\$23.50	End terminal set for pac-Bus system	0.29 oz [8 g]	<u>PDF</u>			
9294-31-12	\$30.50	pac-Bus terminal for 92xx (12.5 mm [0.49 in] width) isolators	0.16 oz [5 g]	<u>PDF</u>			
9194-31-17	\$23.50	pac-Bus terminal for 91xx (17.6 mm [0.69 in] width) isolators	0.16 oz [5 g]	<u>PDF</u>			
9193/21-11-11S	\$269.00	pac-Bus supply module	0.4 lb [180g]	<u>PDF</u>			
<u>111412</u>	\$40.00	Qty 10 spare fuses for use with pac-Bus supply module	0.07 lb [2g]	<u>PDF</u>			





9294-31-12



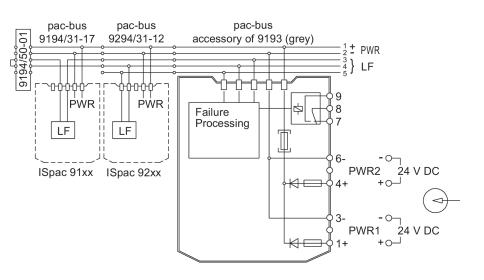
9194-31-17





9193/21-11-11S

Connection Diagram





Refer to installation instructions for details

STAHL Intrinsically Safe Isolators Accessories – pac-Bus System



	STAHL	pac-Bus Supply Module Specifications
		<u>9193/21-11-118</u>
	Installation Location (per NEC 500)	Class I, Division 2
Explosion Protection	Ex Interface (for intrinsically safe interface) (per NEC 500)	Class I, II, III Division 1 or 2
	Agency Approvals	ATEX (BVS), Canada (FM), China (NEPSI), IECEx (BVS), India (PESO), USA (FM)
	Power Supply	24VDC 4A, primary and redundant
Electrical Data	AuxiliaryPower Voltage Range	18.0 to 31.2 VDC
	Max Power Dissipation	2.5 W
Ambient	Operating Temperature	-40°C to 55°C [-40°F to 131°F]
Conditions	Storage Temperature	-40°C to 80°C [-40°F to 176°F]
	Degree of Protection	IP20
Mechanical Data	Mounting Type	DIN rail
	Wire Gauge Range	16AWG for terminals 12AWG for ground connections

Safety Products



Warning: Safety products sold by AutomationDirect are Safety components only. The purchaser/installer is solely responsible for the application of these components and ensuring all necessary steps have been taken to assure each application and use meets all performance and applicable safety requirements and/or local, national and/or international safety codes as required by the application. AutomationDirect cannot certify that our products, used solely or in conjunction with other AutomationDirect or other vendors' products, will assure safety for any application. Any person using or applying any products sold by AutomationDirect is responsible for learning the safety requirements for their individual application and applying them, and therefore assumes all risks, and accepts full and complete responsibility, for the selection and suitability of the product for their respective application.

AutomationDirect does not provide design or consulting services, and cannot advise whether any specific application or use of our products would ensure compliance with the safety requirements for any application.