S SCHMERSAL Contact Blocks



EF03.2



EF10.1

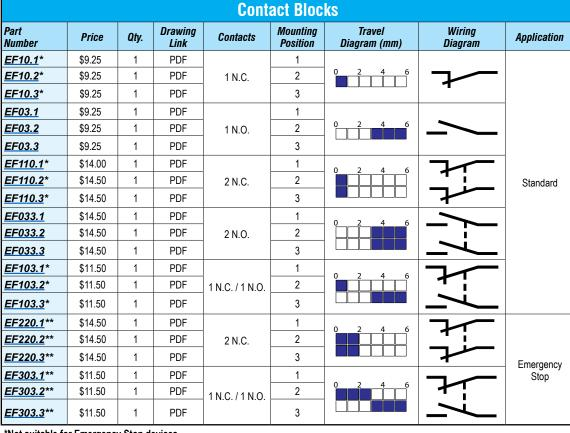


EF103.2



EF220.2





^{*}Not suitable for Emergency Stop devices

Travel Diagram Legend

= contact closed

= contact open

Numbers indicate distance in mm

EF303.2



Mounting Flange					
Part Number	Price	Description	Drawing Link		
<u>EFM</u>	\$5.00	Schmersal mounting flange, replacement. For use with E and N series pushbuttons.	PDF		

www.automationdirect.com Pilot Devices tPIL-96

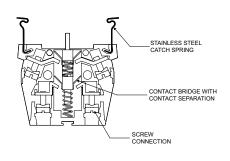
^{**}Not suitable for maintained selector switches NWS/NWT

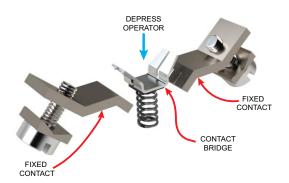


SCHMERSAL Contact Blocks and Light **Terminal Blocks Overview**

Features

- A self-cleaning contact bridge system, known as Elan four-way system, which is particularly suitable for low voltage applications and has a lower switching capacity of 5VDC/3.2 mA (max. 400VAC/8A). It is designed in the form of a bent twin contact bridge, with parallel and also diagonal operation.
- Block mounting via snap-on stainless steel springs.
- Complete terminal designations visible at a glance in compliance with IEC 60 947-1 (VDE 0660, Part 100) with a complete function and sequence number (refer also to product ranges). The function number identifies the N.C. and N.O. contact. The sequence number specifies the number and the order of the contacts on the complete switching device.
- N.C. contacts with positive opening in compliance with IEC 60 947-5-1 (VDE 0660
- Galvanically isolated contact circuits in 2-pole blocks.
- High resistance to shock and vibrations.



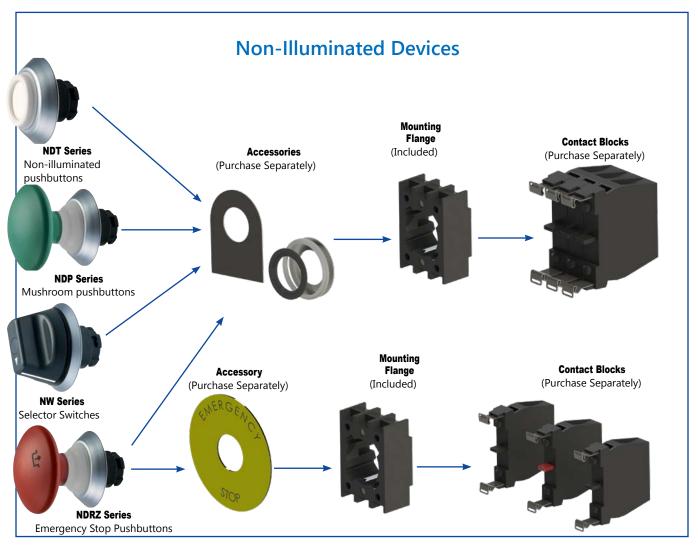


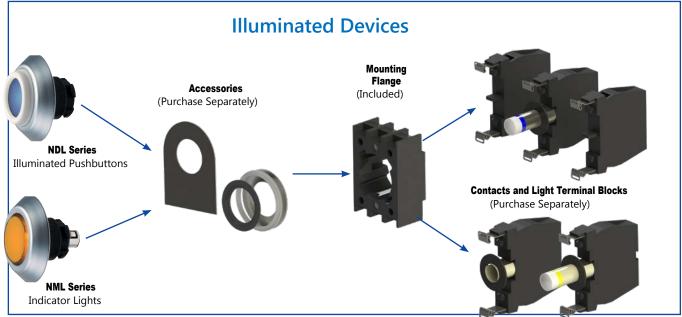
Technical Specifications						
	Contact Blocks	Light Blocks (ELE)	Light Blocks (ELDE)			
General description	Contact element	Light terminal block w/Ba9S base	Light terminal block w/LED			
Enclosure material	Plastic, glass fiber reinforced	Plastic, glass fiber reinforced	Plastic, glass fiber reinforced			
Contact material	Fine-silver, phosphor bronze or brass carrier	-	1			
Utilization category	AC-15: 250 V / 8 A DC-13: 24 V / 5 A	-	-			
Suitability for low voltages	≥ 5VDC / 3.2 mA	_	_			
Rated insulation voltage Ui	400V	440V	440V			
Rated impulse withstand voltage U _{imp}	4kV	-	-			
Thermal test current Ithe	10A	-	-			
Max. fuse rating	10A gG D-fuse slow blow	10A gG T-slow blow	10A gG T-slow blow			
Wire size	0.5 mm² to 2.5 mm² (20 - 14 AWG)					
Tightening torque wire connection	Maximum 1 N·m (0.74 lb·ft)					
NEMA contact rating	A300 / P300	-	-			
Switching frequency	1200 s/h	-	-			
Switching capacity	5VDC / 3.2 mA (max 400VAC / 8A)	-	_			
Mechanical life	10,000,000 operation	-	-			
Resistance to shock	110 g/4ms to 30 g/18ms no bouncing	-	-			
Resistance to vibration	> 20 g/10ms to 200Hz	-	<u> </u>			
Ambient temperature	-25 to +80°C [-13 to +176°F]					
Ingress protection rating	IP20 terminals / IP40 switching compartment	IP20 terminals	IP20 terminals			
Standards	IEC 60947-5-1; IEC 60947-1; UL File E57648					

NEMA Contact Rating Designation						
	Thermal Current	Voltage	Volt amperes			
A300	10	300 AC	N/A			
P300	5	300 DC	138			

www.automationdirect.com **Pilot Devices** tPIL-95

S SCHMERSAL Modular Design Flexibility





www.automationdirect.com Pilot Devices tPIL-73