S SCHMERSAL 30mm IP65 Dome Indicator Lights











EMLH.VBL

EMLH.VGB

EMLH.VGN

EMLH.VRT

EMLH.VWS

30mm IP65 Dome Indicator Lights *								
Part Number	Price	Color	Description	Drawing Link				
EMLH.VBL	\$22.00	Blue	Schmersal illuminated indicating light, permanent light function, IP65, 30mm, blue, 34.5mm, dome, plastic base, metal bezel. Requires light block and LED or incandescent bulb.	<u>PDF</u>				
EMLH.VGB	\$22.00	Yellow	Schmersal illuminated indicating light, permanent light function, IP65, 30mm, yellow, 34.5mm, dome, plastic base, metal bezel. Requires light block and LED or incandescent bulb.	<u>PDF</u>				
EMLH.VGN	\$22.00	Green	Schmersal illuminated indicating light, permanent light function, IP65, 30mm, green, 34.5mm, dome, plastic base, metal bezel. Requires light block and LED or incandescent bulb.	<u>PDF</u>				
EMLH.VRT	\$22.00	Red	Schmersal illuminated indicating light, permanent light function, IP65, 30mm, red, 34.5mm, dome, plastic base, metal bezel. Requires light block and LED or incandescent bulb.	<u>PDF</u>				
EMLH.VWS	\$22.00	White	Schmersal illuminated indicating light, permanent light function, IP65, 30mm, white, 34.5mm, dome, plastic base, metal bezel. Requires light block and LED or incandescent bulb.	<u>PDF</u>				

^{*}Operator only. Purchase light blocks separately.

30mm IP65 Dome Indicator Lights Specifications						
Mounting diameter	30.5 mm [1.20 in]					
Dome material	Glass					
Front ring material	Aluminum					
Front panel thickness	1 to 6 mm					
Weight	30g [1.06 oz]					
Mounting screws tightening torque	0.6 N·m [0.44 lb·ft]					
Ambient temperature	-25 to +75°C [-13 to +167°F]					
Shock resistance	< 50g					
Vibration resistance	5g					
Ingress protection rating	IP65					
Standards *	IEC 60947-5-1; IEC 60947-1; UL File E57648					

^{*} To obtain the most current agency approval information, see the Agency Approval Checklist section on the specific part number's web page.

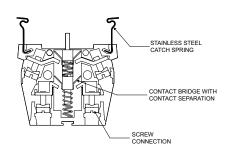
www.automationdirect.com

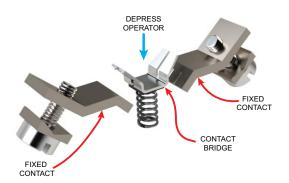


SCHMERSAL Contact Blocks and Light **Terminal Blocks Overview**

Features

- A self-cleaning contact bridge system, known as Elan four-way system, which is particularly suitable for low voltage applications and has a lower switching capacity of 5VDC/3.2 mA (max. 400VAC/8A). It is designed in the form of a bent twin contact bridge, with parallel and also diagonal operation.
- Block mounting via snap-on stainless steel springs.
- Complete terminal designations visible at a glance in compliance with IEC 60 947-1 (VDE 0660, Part 100) with a complete function and sequence number (refer also to product ranges). The function number identifies the N.C. and N.O. contact. The sequence number specifies the number and the order of the contacts on the complete switching device.
- N.C. contacts with positive opening in compliance with IEC 60 947-5-1 (VDE 0660
- Galvanically isolated contact circuits in 2-pole blocks.
- High resistance to shock and vibrations.





Technical Specifications							
	Contact Blocks	Light Blocks (ELE)	Light Blocks (ELDE)				
General description	Contact element	Light terminal block w/Ba9S base	Light terminal block w/LED				
Enclosure material	Plastic, glass fiber reinforced	Plastic, glass fiber reinforced	Plastic, glass fiber reinforced				
Contact material	Fine-silver, phosphor bronze or brass carrier	-	1				
Utilization category	AC-15: 250 V / 8 A DC-13: 24 V / 5 A	-	-				
Suitability for low voltages	≥ 5VDC / 3.2 mA	_	_				
Rated insulation voltage Ui	400V	440V	440V				
Rated impulse withstand voltage U _{imp}	4kV	-	-				
Thermal test current Ithe	10A	-	-				
Max. fuse rating	10A gG D-fuse slow blow	10A gG T-slow blow	10A gG T-slow blow				
Wire size	0.5 mm ² to 2.5 mm ² (20 - 14 AWG)						
Tightening torque wire connection		Maximum 1 N·m (0.74 lb·ft)					
NEMA contact rating	A300 / P300	-	-				
Switching frequency	1200 s/h	-	-				
Switching capacity	5VDC / 3.2 mA (max 400VAC / 8A)	-	_				
Mechanical life	10,000,000 operation	-	_				
Resistance to shock	110 g/4ms to 30 g/18ms no bouncing	-	_				
Resistance to vibration	> 20 g/10ms to 200Hz	-	<u> </u>				
Ambient temperature	-25 to +80°C [-13 to +176°F]						
Ingress protection rating	IP20 terminals / IP40 switching compartment	IP20 terminals	IP20 terminals				
Standards	IEC 60947-5-1; IEC 60947-1; UL File E57648						

NEMA Contact Rating Designation							
	Thermal Current Voltage Volt ampere						
A300	10	300 AC	N/A				
P300	5	300 DC	138				

www.automationdirect.com **Pilot Devices** tPIL-95

5 SCHMERSAL Light Terminal Blocks









ELDE.Nxx230

FLDF.Nxx2

ELE

ELE230

Light Terminal Blocks							
Part Number	Color	Price	Drawing Link	Voltage	Wattage	Diagram	Function
ELDE.NBL230	Blue	\$45.50	<u>PDF</u>	115-230 VAC	4		
ELDE.NBL24	Blue	\$24.50	<u>PDF</u>	24 VAC/VDC	0.4		
ELDE.NGB230	Yellow	\$45.50	PDF	115-230 VAC	4		
ELDE.NGB24	Yellow	\$24.50	<u>PDF</u>	24 VAC/VDC	0.4		one of the state
ELDE.NGN230	Croon	\$45.50	<u>PDF</u>	115-230 VAC	4	_#	
ELDE.NGN24	Green	\$24.50	<u>PDF</u>	24 VAC/VDC	0.4	X10 → > X2	
ELDE.NRT230	Dod	\$45.50	<u>PDF</u>	115-230 VAC	4		
ELDE.NRT24	Red	\$24.50	PDF	24 VAC/VDC	0.4		
ELDE.NWS230	White	\$45.50	<u>PDF</u>	115-230 VAC	4		
ELDE.NWS24	vvriite	\$24.50	<u>PDF</u>	24 VAC/VDC	0.4		
<u>ELE</u>	_	\$10.50	<u>PDF</u>	24 VAC/VDC	1	X10 	Ba9S Lamp
ELE230	_	\$28.00	<u>PDF</u>	115-230 VAC	1	X10	holder

Ba9S Bulbs for ELE and ELE230 Light Terminal Blocks									
Part Number	Color	Price	Qty	Lamp Voltage	Current Consumption	Power Consumption	Lamp Durability		
APX510-24R	Red	\$17.00		24V AC/DC	12mA AC 11mA DC	0.8 W	30,000h		
APX510-24G	Green	\$17.00							
APX510-24Y	Yellow	\$17.00	2						
APX510-24S	Blue	\$63.00							
APX510-240	Orange	\$17.00							



APX510-24R

Replacement LED Lamps for ELE and ELE230 Light Terminal Blocks								
Part Number	Color	Price	Qty	Lamp Voltage	Current Consumption	Power Consumption	Lamp Durability	
ECX1911-2	Red	\$17.50		24V AC/DC	14mA	0.6 W	100,000h	
ECX1912-2	Green	\$22.00			13mA			
ECX1913-2	Yellow	\$17.50	2		13.3 mA			
ECX1914-2	Blue	\$23.50	AGIDO		13mA			
ECX1915-2	White	\$28.00		19mA				



NOTE: ELE230 has transformer to step down to 24V

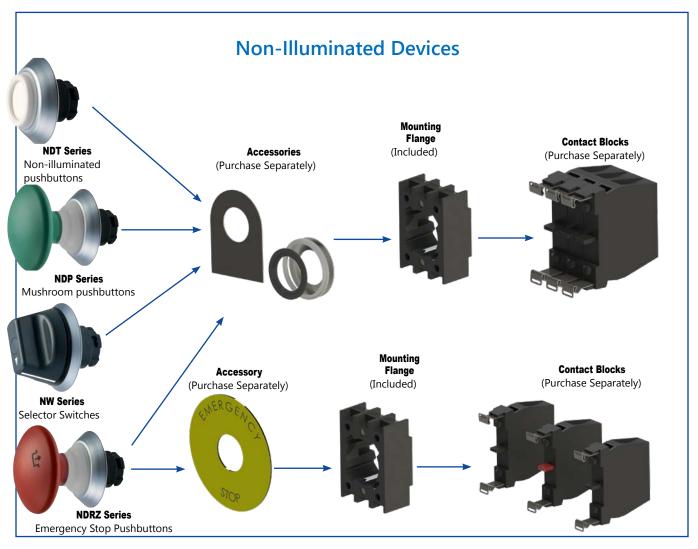
Mounting Flange							
Part Number	Price	Description	Drawing Link				
<u>ELM</u>	\$5.00	Schmersal mounting flange, replacement. For use with E and N series illuminated pushbuttons.	PDF				

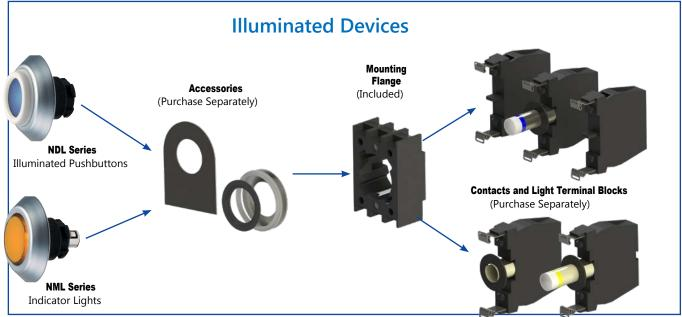


<u>ELM</u>

www.automationdirect.com

S SCHMERSAL Modular Design Flexibility





www.automationdirect.com Pilot Devices tPIL-73