S SCHMERSAL Non-Illuminated 30mm IP65 Plastic Pushbuttons



Non-Illuminated 30mm IP65 Plastic Pushbuttons*						
Part Number	EDT.VBL	EDT.VGB	EDT.VGN	EDT.VRT	EDT.VSW	EDT.VWS
Price	\$21.00	\$21.00	\$21.00	\$21.00	\$21.00	\$21.00
Color	Blue	Yellow	Green	Red	Black	White
Drawing Link	PDF	PDF	PDF	PDF	PDF	PDF
Description	Momentary action non-illuminated IP65 pushbuttons flush mount					
Mounting diameter	30.5 mm [1.20 in]					
Actuating stroke	4 to 5 mm					
Dome material	Aluminum					
Front ring material	Aluminum					
Front panel thickness	1 to 6 mm					
Weight	30g [1.06 oz]					
Mounting screws tightening torque	0.6 N·m [0.44 lb·ft]					
Ambient temperature	-25 to +75°C [-13 to +167°F]					
Shock resistance	< 50g					
Vibration resistance	5g					
Ingress protection rating	IP65					
Standards **	IEC 60947-5-1; IEC 60947-1; UL File E57648					

^{*}Operator only. Purchase contact blocks separately.

www.automationdirect.com

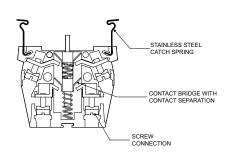
^{**} To obtain the most current agency approval information, see the Agency Approval Checklist section on the specific part number's web page.

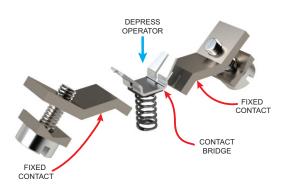


SCHMERSAL Contact Blocks and Light **Terminal Blocks Overview**

Features

- A self-cleaning contact bridge system, known as Elan four-way system, which is particularly suitable for low voltage applications and has a lower switching capacity of 5VDC/3.2 mA (max. 400VAC/8A). It is designed in the form of a bent twin contact bridge, with parallel and also diagonal operation.
- Block mounting via snap-on stainless steel springs.
- Complete terminal designations visible at a glance in compliance with IEC 60 947-1 (VDE 0660, Part 100) with a complete function and sequence number (refer also to product ranges). The function number identifies the N.C. and N.O. contact. The sequence number specifies the number and the order of the contacts on the complete switching device.
- N.C. contacts with positive opening in compliance with IEC 60 947-5-1 (VDE 0660
- Galvanically isolated contact circuits in 2-pole blocks.
- High resistance to shock and vibrations.





Technical Specifications					
	Contact Blocks	Light Blocks (ELE)	Light Blocks (ELDE)		
General description	Contact element	Light terminal block w/Ba9S base	Light terminal block w/LED		
Enclosure material	Plastic, glass fiber reinforced	Plastic, glass fiber reinforced	Plastic, glass fiber reinforced		
Contact material	Fine-silver, phosphor bronze or brass carrier	-	_		
Utilization category	AC-15: 250 V / 8 A DC-13: 24 V / 5 A	-	-		
Suitability for low voltages	≥ 5VDC / 3.2 mA	_	_		
Rated insulation voltage Ui	400V	440V	440V		
Rated impulse withstand voltage U _{imp}	4kV	-	-		
Thermal test current Ithe	10A	-	_		
Max. fuse rating	10A gG D-fuse slow blow	10A gG T-slow blow	10A gG T-slow blow		
Wire size	0.5 mm² to 2.5 mm² (20 - 14 AWG)				
Tightening torque wire connection	Maximum 1 N⋅m (0.74 lb⋅ft)				
NEMA contact rating	A300 / P300	-	_		
Switching frequency	1200 s/h	-	_		
Switching capacity	5VDC / 3.2 mA (max 400VAC / 8A)	-	_		
Mechanical life	10,000,000 operation	-	_		
Resistance to shock	110 g/4ms to 30 g/18ms no bouncing	-	_		
Resistance to vibration	> 20 g/10ms to 200Hz	-	_		
Ambient temperature	-25 to +80°C [-13 to +176°F]				
Ingress protection rating	IP20 terminals / IP40 switching compartment	IP20 terminals	IP20 terminals		
Standards	IEC 60947-5-1; IEC 60947-1; UL File E57648				

NEMA Contact Rating Designation					
	Thermal Current	Voltage	Volt amperes		
A300	10	300 AC	N/A		
P300	5	300 DC	138		

www.automationdirect.com **Pilot Devices** tPIL-83

S SCHMERSAL Contact Blocks



EF03.2



EF10.1



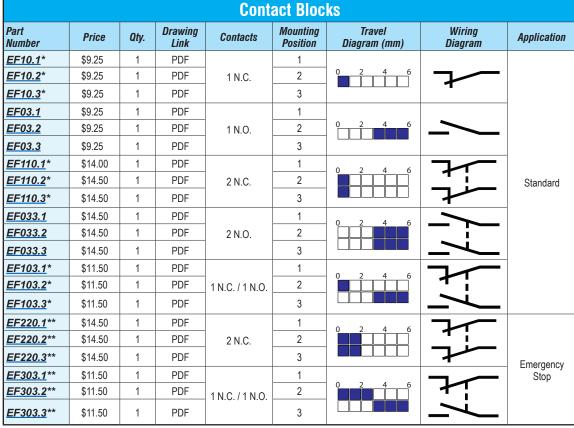
EF103.2



EF220.2



EF303.2



^{*}Not suitable for Emergency Stop devices

Travel Diagram Legend

= contact closed

= contact open

Numbers indicate distance in mm

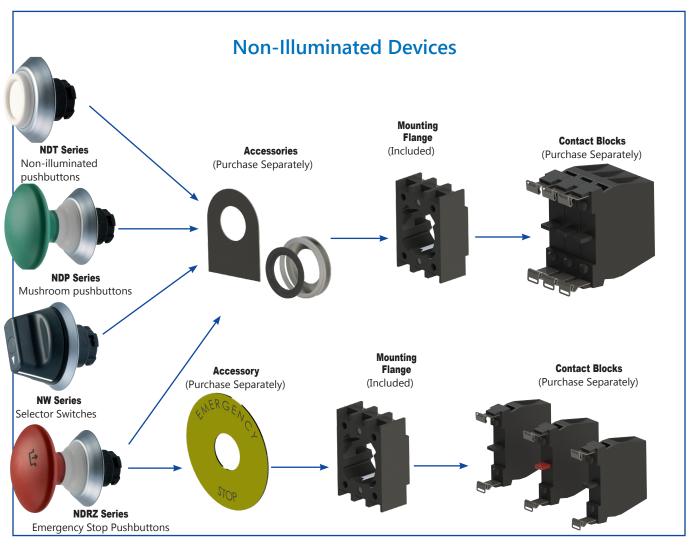
Mounting Flange					
Part Number	Price	Description			
<u>EFM</u>	\$5.00	Schmersal mounting flange, replacement. For use with E and N series pushbuttons.	PDF		

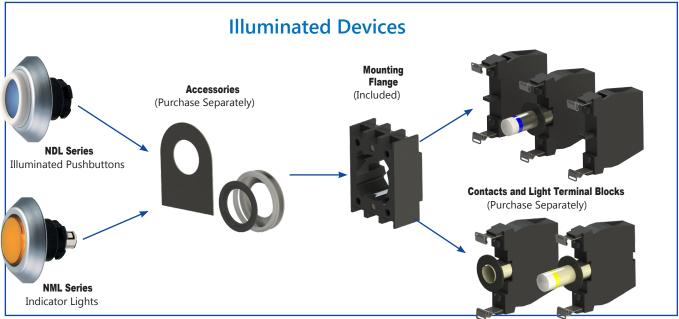


www.automationdirect.com

^{**}Not suitable for maintained selector switches NWS/NWT

S SCHMERSAL Modular Design Flexibility





www.automationdirect.com Pilot Devices tPIL-61