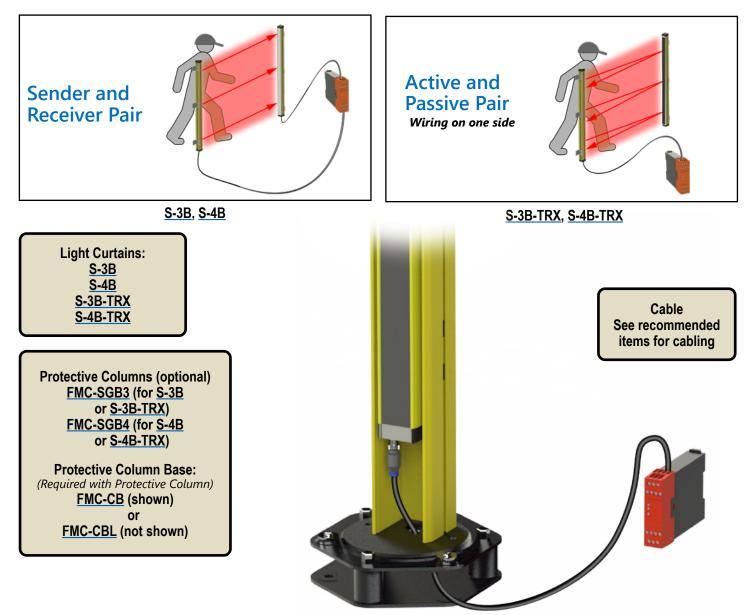
ReeR Safegate Light Curtains – Body Protection

ReeR non-muting Safegate light curtains are a great choice for applications where a simple light curtain is needed. These light curtains feature built-in, selectable manual/automatic start/restart with an LED status display on the face of each device. Passive retro-reflective elements are also available. All mounting hardware is included to simplify installation.

Non-Muting Light Curtain



<u>S-3B, S-4B, S-3B-TRX, S-4B-TRX</u>



For the latest prices, please check AutomationDirect.com.

1-800-633-0405 **ReeR Safegate Light Curtains – Body Protection**

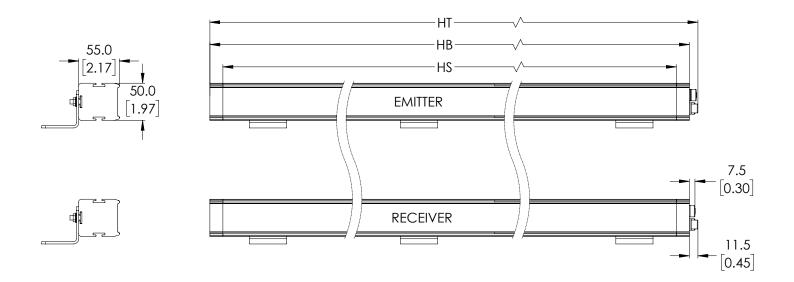


Features

- LED status display on face of device
- Built-in, selectable manual/automatic Start/Restart
- Dual safety PNP static outputs, auto-controlled
- M12 quick-disconnect (order cable separately)
- Type 4 and Category 4 PLe
- Instruction manual and mounting hardware included
- Passive retro-reflective elements available (TRX)

ReeR Safegate Light Curtains – Body Protection Without Muting Functions – Selection Chart												
Part Number	Price	Protective Height HS mm [in]	Housing Height HB mm [in]	Total Height HT mm [in]	Number of Beams	PFHd	Response Time [ms]	MTTF _d [years]	DC _{avg}	Weight kg [lb]	Resolution mm [in]	Dimensional Drawing
Sender and Receiver Pair												
<u>S-3B</u>	\$980.00	810 [31.89]	974 [38.33]	984 [38.74]	3	9.63E-09	5.5	262.4	98.5%	4.16 [9.15]	400 [15.75]	PDF
<u>S-4B</u>	\$1,105.00	910 [35.83]	1074 [42.26]	1084 [42.68]	4	1.03E-08	5.5	253.3	98.4%	4.60 [10.15]	300 [11.81]	PDF
Active and Passive Pair												
<u>S-3B-TRX</u>	\$945.00	810 [31.89]	935 [36.79]	945 [37.20]	3	7.58E-09	5.5	401.0	98.2%	4.22 [9.30]	400 [15.75]	PDF
<u>S-4B-TRX</u>	\$1,010.00	910 [35.83]	1035 [40.73]	1045 [41.14]	4	7.68E-09	5.5	399.4	99.2%	4.62 [10.20]	300 [11.81]	PDF

Dimensions (see table above)

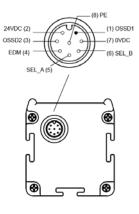


1-800-633-0405 **ReeR Safegate Light Curtains – Body Protection**

	ReeR	Safegate Light Curtains – Body Protection Without Muting Functions Specifications for S-3B-TRX and S-4B-TRX						
Supply Voltage		24VDC ±20%						
Safety Outputs (OSSDs)		2 PNP – 400mA @ 24VDC						
Operating Temperature		-30°C to 55°C [-22°F to 131°F]						
	Type 4	EN 61496-1:2013 IEC 61496-2:2013						
Safety	SIL3	IEC 61508-1: (ed.2) IEC 61508-2: (ed.2) IEC 61508-3: (ed.2) IEC 61508-4: (ed.2)						
Category	PLe	EN ISO 13849-1:2015						
	CAT4	EN ISO 13849-1:2015						
CCF		80%						
Degree of Pro	otection	IP65 and IP67						
Working Rang	ge	0-8 m [0-26.25 ft]						
Power Consu	mption	3W						
Connections		Power on Active: M12 8-pin male						
EDM Input		Available on Active, selectable						
Restart Auto/	Manual	Available on Active, selectable						
Test Input		Not available						
Conductor requirements		20AWG if length is less than 50m [164.04 ft] 17AWG if length is between 50m [164.04 ft] and 100m [328.1 ft]						
Max Connection Length		100m [328.1 ft]						

Pin outs for <u>S-3B-TRX</u> and <u>S-4B-TRX</u>

Active Element



M12 8-PIN MALE CONNECTOR								
Pin	Reer Cable	292 Cable	295 Cable	Signal	In/Out	Description		
1	White	White	Brown	OSSD1	Output	Static Safety Outputs		
2	Brown	Brown	White	24VDC	_	Power Supply 24VDC		
3	Green	Green	Blue	OSSD2	Output	Static Safety Outputs		
4	Yellow	Yellow	Black	EDM	Input	K1/K2 Feedback		
5	Gray	Gray	Gray	SEL_A	Input	Operating Mode Configuration		
6	Pink	Pink	Pink	SEL_B	Input	Operating Mode Configuration		
7	Blue	Blue	Violet	0VDC	_	Power Supply 0VDC		
8	Red	Red	Orange	PE	_	Ground Connection		
Automation Direct calls M12.8 pole cables with two different color patterns (7000 170x1 202xxxx and 7000 170x1 205xxxx)								

AutomationDirect sells M12 8-pole cables with two different color patterns (7000-170x1-292xxxx and 7000-170x1-295xxxx). We recommend the "292" series on our website, which matches the ReeR cable's color code. However, to help avoid confusion, please refer to the table above comparing the color codes.


OPERATING MODE CONFIGURATION							
Function	Pin 4	Pin 5	Pin 6				
Auto no EDM	0VDC	OSSD1 (1)	OSSD2 (3)				
Auto with EDM	EDM signal	OSSD2 (3)	OSSD1 (1)				
Manual no EDM	0VDC	24VDC	Reset PB				
Manual with EDM	EDM signal	Reset PB	24VDC				

For the latest prices, please check AutomationDirect.com.

ReeR Safegate Light Curtain Accessories

Safegate Light Curtains Accessories Overview						
Part Number	Price	Description	Use With	Dimensional Drawing		
		Protective Columns*				
FMC-SGB3	\$191.00	ReeR protective column, 1200mm housing.	<u>SMO-3B</u> <u>SMPO-3B</u> <u>SMO-3B-TRX</u> <u>SMPO-3B-TRX</u> <u>S-3B</u> <u>S-3B-TRX</u>	PDF		
FMC-SGB4	\$203.00	ReeR protective column, 1330mm housing.	SMO-4B SMPO-4B SMO-4B-TRX SMPO-4B-TRX S-4B S-4B-TRX	PDF		
		Mirror Columns*				
<u>FMC-S3</u>	\$226.00	ReeR single mirror column, 1200mm housing, 1198mm mirror(s).	SMO-3B SMPO-3B SMO-3B-TRX SMPO-3B-TRX S-3B S-3B-TRX	PDF		
FMC-S4	\$245.00	ReeR single mirror column, 1330mm housing, 1328mm mirror(s).	SMO-4B SMPO-4B SMO-4B-TRX SMPO-4B-TRX S-4B S-4B-TRX	PDF		
FMC-SB3	\$456.00	ReeR three mirror column, 1200mm housing, (3) 150mm mirror(s).	SMO-3B SMPO-3B SMO-3B-TRX SMPO-3B-TRX S-3B S-3B-TRX	PDF		
FMC-SB4	\$525.00	ReeR four mirror column, 1330mm housing, (4) 150mm mirror(s).	SMO-4B SMPO-4B SMO-4B-TRX SMPO-4B-TRX S-4B S-4B-TRX	PDF		
	_	Column Base				
FMC-CB	\$141.00	ReeR column base, 202 x 224 x 55 mm housing. Mounting hardware included.	FMC-Sx	PDF		
FMC-CBL	\$57.00	ReeR column base, 202 x 224 x 37 mm housing. Mounting hardware included.	FMC-Sx	PDF		

* Column base must be purchased separately



www.automationdirect.com

Safety Products



Warning: Safety products sold by AutomationDirect are Safety components only. The purchaser/installer is solely responsible for the application of these components and ensuring all necessary steps have been taken to assure each application and use meets all performance and applicable safety requirements and/or local, national and/or international safety codes as required by the application. AutomationDirect cannot certify that our products, used solely or in conjunction with other AutomationDirect or other vendors' products, will assure safety for any application. Any person using or applying any products sold by AutomationDirect is responsible for learning the safety requirements for their individual application and applying them, and therefore assumes all risks, and accepts full and complete responsibility, for the selection and suitability of the product for their respective application.

AutomationDirect does not provide design or consulting services, and cannot advise whether any specific application or use of our products would ensure compliance with the safety requirements for any application.