

Sense PxW2 Series Metal Face **Inductive Proximity Sensors**



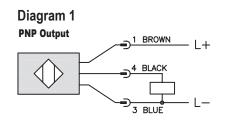
316L Stainless Steel - DC

- 8mm, 12mm, 18mm, 30mm
- Complete overload protection
- IP65, IP66, IP67, IP68, IP69K rated
- Lock nuts included
- 316L Stainless Steel body
- Metal sensing face provides durable protection
- LED Status indicator
- · Lifetime warranty



PxW2 Series Metal Face Inductive Proximity Selection Chart									
Part Number	Price	Sensing Range	Mounting	Output State	Logic	Connection	Wiring	Drawing Link	
M8 Proximity Sensors									
PEW2-AP-3F	\$33.50	3mm [0.118 in]	Semi-flush	N.O.	PNP	3-pin M8 quick-disconnect	Diagram 1	PDF	
PEW2-AP-4F	\$33.50	5mm [0.20 in]	Non-flush	N.O.	PNP	3-pin M8 quick-disconnect	Diagram 1	PDF	
M12 Proximity Sen	M12 Proximity Sensors								
PMW2-AP-3H	\$34.00	4mm {0.157 in}	Flush	N.O.	PNP	4-pin M12 quick-disconnect	Diagram 1	PDF	
PMW2-AP-4H	\$34.00	6mm [0.236 in]	Non-flush	N.O.	PNP	4-pin M12 quick-disconnect	Diagram 1	PDF	
M18 Proximity Sensors									
PKW2-AP-3H	\$36.00	8mm [0.31 in]	Flush	N.O.	PNP	4-pin M12 quick-disconnect	Diagram 1	PDF	
PKW2-AP-4H	\$36.00	12mm [0.47 in]	Non-Flush	N.O.	PNP	4-pin M12 quick-disconnect	Diagram 1	PDF	
M30 Proximity Sensors									
PTW2-AP-3H	\$44.50	15mm [0.59 in]	Flush	N.O.	PNP	4-pin M12 quick-disconnect	Diagram 1	PDF	
PTW2-AP-4H	\$44.50	25mm [0.084 in]	Non-flush	N.O.	PNP	4-pin M12 quick-disconnect	Diagram 1	<u>PDF</u>	

Wiring Diagrams



Connectors M8 connector



M12 connector

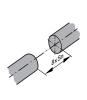


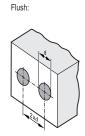
Warning: These products are not safety sensors and are not suitable for use in personal safety applications.

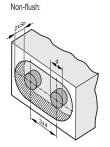
PxW2 Series Metal Face Inductive Proximity Specifications

Px	W2 Series	s Metal Fa	ce Inducti	ve Proxim	ity Specif	ications			
Sensor	PEW2-AP-3F	PEW2-AP-4F	PMW2-AP-3H	PMW2-AP-4H	PKW2-AP-3H	PKW2-AP-4H	PTW2-AP-3H	PTW2-AP-4H	
Mounting Type	Semi-flush	Non-flush	Flush	Non-flush	Flush	Non-flush	Flush	Non-flush	
Sensing Range	3mm	5mm	4mm	6mm	8mm	12mm	15mm	25mm	
Real Sensing Range (Sr)	3 ± 10%	5 ± 10%	4 ± 10%	6 ± 10%	8 ± 10%	12 ± 10%	15 ± 10%	25 ± 10%	
Material Correction Factors	See Material Influence Table								
Output Type	PNP N.O.								
Operating Voltage				10-30) VDC				
No-load Supply Current		≤ 20 mA							
Operating (Load) Current		≤ 100 mA							
Off-state (Leakage) Current				≤ 0.	1 mA				
Voltage Drop				2.	5 V				
Switching Frequency	250Hz	500Hz	100Hz	250Hz	100Hz	250Hz	50Hz	100Hz	
Hysteresis (% of Sr)	3 to 15								
Switch-point Drift (% of Sr)				-10	to 10				
Pressure Rating (bar)	50 [725	i.19 psi]			100 [14	450 psi]			
Protection Class	III								
Reverse Polarity Protection	Yes								
Short-Circuit Protection	Yes								
Operating Temperature (UL)	-25 to +85°C [-13 to +185°F]	-25 to +70°C [-13 to 158°F]	0 to +70°C [35 to 158°F]	-25 to +70°C [-13 to 158°F]	0 to +70°C [35 to 158°F]	-25 to +70°C [-13 to 158°F]	0 to +70°C [35 to 158°F]	
Protection Degree (DIN 40050)			IP65, II	P66, IP67, IP68, I	P69K (With IP69k	(Cable)			
Indication/Switch Status	Yellow LED, Switching Status, 4 x 90°								
Housing Material	316L Stainless Steel								
Sensing Face Material	316L Stainless Steel								
Shock/Vibration	Shock EN 60068-2-27, Vibration EN 60068-2-6								
Tightening Torque	51	N•m	15 N•m		50 N•m		80 N•m		
Weight	15.8 g [0.56 oz]	15.3 g [0.54 oz]	25.8 g [0.91 oz]	23.9 g [0.84 oz]	44g [1.55 oz]	38.6 g [1.36 oz]	115g [4.05 oz]	106.8 g [3.77 oz]	
Connection	3-pin M8 quid	ck-disconnect	sconnect 4-pin M12 quick-disconnect						
IO-Link	NA								
Agency Approvals	CE, cULus E328811								

To obtain the most current agency approval information, see the Agency Approval Checklist section on the specific part number's web page.







Minimum clearance for installing units of the same type (side-by-side installation). Applies to cylindrical and rectangular sensors.

The minimum distance between units may only be disregarded for units with different oscillator frequencies or different sensing principles.

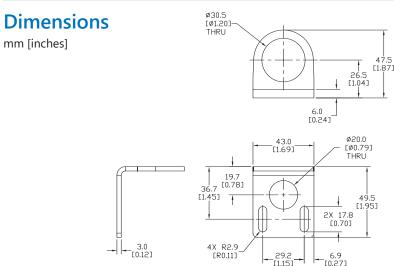
Warning: These products are not safety sensors and are not suitable for use in personal safety applications.

Accessories for 30mm Sensors

Right-angle Mounting Bracket

Mounting bracket, right-angle, 304 stainless steel. For use with 30mm sensors.

Accessories for FW Series Sensors						
Part Number	Price	Description	Weight lb [g]			
<u>ST30C6W</u>	\$5.50	AutomationDirect mounting bracket, right-angle, 304 stainless steel. For use with 30mm sensors.	0.15 (68.0)			





ST30C6W

Right-angle Swivel Mounting Systems

Mounting bracket, right-angle swivel, 360 degree vertical and horizontal adjustment, 12mm rod mount. For use with 30mm sensors. Available in all 304 stainless steel or with an aluminum head with a 304 stainless steel mounting plate.

Accessories for 30mm Sensors									
Part Number	Price	Description	Mounting Head	Mounting Plate	Drawing Link	Weight Ib [g]			
<u>OPT2118</u>	\$11.50	Wenglor mounting bracket, right-angle swivel, 360 degree vertical and horizontal adjustment, aluminum, 12mm rod mount. For use with 30mm sensors.	Aluminum	304 Stainless steel	<u>PDF</u>	0.18 [81.7]			
<u>OPT2119</u>	\$21.00	Wenglor mounting bracket, right-angle swivel, 360 degree vertical and horizontal adjustment, 304 stainless steel, 12mm rod mount. For use with 30mm sensors.	304 Stainless Steel	304 Stainless steel	<u>PDF</u>	0.18 [81.7]			

Note: 304 Stainless steel mounting rods sold separately: <u>OPT2109</u> (200mm [7.87 in] length), <u>OPT2110</u> (300mm [11.81 in] length), and <u>OPT2111</u> (500mm [19.69 in] length).



OPT2118, OPT2119