1-800-633-0405 WSM Series Weld Slag Resistant Inductive **Proximity Sensors**



M12 (12mm)

- Low cost/high performance
- Weld Slag resistant coating
- Inductive sensor
- Full metal housing • Increased sensing range
- · Gold-plated contacts
- Sensing range 4 mm
- Flush mounting
- · Lifetime warranty



WSM Series M12 Inductive Proximity Selection Chart									
Part Number	Price	Sensing Range	Mounting	Output State	Logic	Voltage	Connection	Wiring	Dimensions
<u>WSM-AP-3H</u>	\$42.50	4mm [0.16 in]	Flush	N.O.	PNP	10 - 30 VDC	4-pin M12 quick-disconnect	Diagram 1	Figure 1
<u>WSM-A0-3E</u>	\$60.00				PNP/NPN	10 - 36 VDC	4-pin M12 with 0.3 m cable	Diagram 2	Figure 3

Wiring Diagrams

Diagram 1

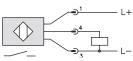
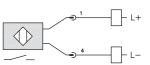


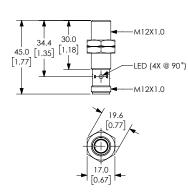
Diagram 2



Dimensions

mm [inches]







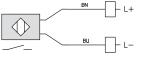


Figure 2 0.9

-M12X1.0

-M12X1.0

19.6 0.77

17.0 [0.67]

LED (4X @ 90°)

[0.03]

400 49.0 [1.57]

60.0 [1.93]

[2.36]



Connectors





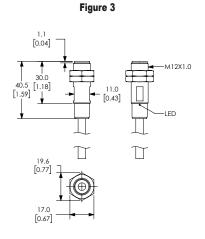




4-pin M12 0.3m







1-800-633-0405 WSM Series Weld Slag Resistant Inductive **Proximity Sensors**

WSM Series M12 Inductive Proximity Specifications							
Model	WSM-AP-3H	<u>WSM-A0-3E</u>					
Mounting Type	Flush						
Nominal Sensing Distance	4mm [0.16 in]						
Operating Distance	0 - 3.25 mm						
Material Correction Factors	See the Material Influence table						
Output Type	N.O.						
Operating Voltage	10 to 30 VDC	10 to 36 VDC					
No-load Supply Current	< 10mA	NA					
Operating (Load) Current	100mA						
Off-state Leakage Current	NA	< 0.6 mA					
Voltage Drop	< 2.5 V						
Switching Frequency	2Hz	75Hz					
Differential Travel (% of Nominal Distance)	3 - 15	1 - 20					
Repeat Accuracy	NA						
Ripple	NA						
Time Delay Before Availability (tv)	NA						
Short Circuit Protection	Yes	Yes					
Operating Temperature	-40 to 85°C [-40 to 185°F]	-25 to 70°C [-13 to 158°F]					
Protection Degree (DIN 40050)	IP65 / IP66 / IP67 / IP68 / IP69K	IP67					
LED Indicators	Illuminated when energized						
Housing Material	Stainless steel 316L / 1.4404 with anti-spatter ceramic (Polytetrafluoroethylene [PTFE]) coating)						
Sensing Face Material	rial active face: stainless steel 316L 1.4404 anti-spatter						
Shock/Vibration	See Proximity Sensor Terminology						
Weight	0. 28 kg	0.0489 kg					
Connection	4-pin M12 quick-disconnect	PUR cable/0.3 m; 2 x 0.5 mm ² ; with 4-pin M12 quick- disconnect					
Agency Approvals	cULus E328811, CE						

To obtain the most current agency approval information, see the Agency Approval Checklist section on the specific part number's web page.