1-800-633-0405 **WSE Series Weld Slag Resistant Inductive Proximity Sensors**



M8 (8mm)

- Low cost/high performance
- Weld slag resistant coating
- Inductive sensor
- · Full metal housing
- · Increased sensing range
- Gold-plated contacts
- Flush mounting
- · Lifetime warranty

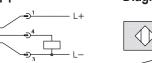


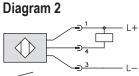
WSE Series M8 Inductive Proximity Selection Chart												
Part Number	Price	Sensing Range	Mounting	Output State	Logic	Voltage	Connection	Wiring	Dimensions			
<u>WSE-AP-3H</u>	\$52.00	- 2mm [0.08 in]	Flush	N.O.	PNP	- 10 - 36 VDC	4-pin M12 quick-disconnect	Diagram 1	Figure 1			
<u>WSE-AN-3H</u>	\$57.00				NPN			Diagram 2	Figure 1			
<u>WSE-A0-3E</u>	\$57.00				PNP/NPN		4-pin M12 with 0.3 m cable	Diagram 3	Figure 2			
<u>WSE-A0-3A</u>	\$55.00						3m axial cable	Diagram 4				

Wiring Diagrams

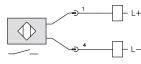
Diagram 1

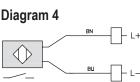
 $\langle \rangle$











Connector

4-pin M12



4-pin M12 0.3m

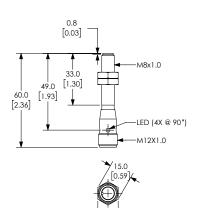


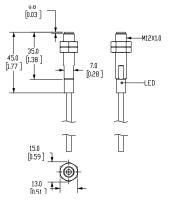
Dimensions

mm [inches]



Figure 2





www.automationdirect.com

1-800-633-0405 WSE Series Weld Slag Resistant Inductive Proximity Sensors

WSE Series M8 Inductive Proximity Specifications									
Model	<u>WSE-AP-3H</u>	<u>WSE-AN-3H</u>	<u>WSE-A0-3E</u>	WSE-AO-3A					
Mounting Type			Flush						
Nominal Sensing Distance	2mm [0.08 in]								
Operating Distance	0 - 1.6 mm								
Material Correction Factors	See the Material Influence table								
Output Type	N.O.								
Operating Voltage	10 to 36 VDC								
No-load Supply Current	< 20 mA		NA						
Operating (Load) Current									
Off-state Leakage Current	NA		< 0.75 mA						
Voltage Drop	< 2.5 V								
Switching Frequency	100Hz		150Hz						
Differential Travel (% of Nominal Distance)	1-15		1-20						
Repeat Accuracy	NA								
Ripple	NA								
Time Delay Before Availability (tv)	NA								
Short Circuit Protection	Yes								
Operating Temperature	0 to 85°C [32 to	185°F]	-25 to 70°C [-1	[-13 to 158°F]					
Protection Degree (DIN 40050)	IP67 / IP68	3	IP6	7					
LED Indicators	Illuminated when energized								
Housing Material	Stainless steel 316L / 1.4404 with anti-spatter ceramic (Polytetrafluoroethylene [PTFE]) coating								
Sensing Face Material	active face: stainless steel 316L 1.4404 anti-spatter								
Shock/Vibration	See Proximity Sensor Terminology								
Weight	0.021 kg	0.021 kg	0.035 kg	0.070 kg					
Connection	4-pin M12 quick-di	sconnect	PUR cable / 0.3m; 2x0.5 mm ² ; with 4-pin M12 quick- disconnect	PUR cable / 3m; 2x0.5 mm ²					
Agency Approvals	cULus E328811, CE								

To obtain the most current agency approval information, see the Agency Approval Checklist section on the specific part number's web page.