V Series AC & AC/DC Inductive Proximity Sensors

M12 (12mm)

- Low cost/high performance
- LED status indicators are visible at a wide angle
- Axial cable, M12 and 1/2 in. micro AC quick-disconnect models
- Purchase cable separately (for quick-disconnect models)
- Lifetime warranty



	V Series M12 AC & AC/DC Inductive Proximity Selection Chart								
Part Number	Price	Sensing Range ¹	Mounting	Output State	Voltage	Connection ²	Wiring	Dimensions	
Standard									
<u>VM1-A0-1B</u>	\$42.50	2mm [0.06 in]	Flush Non-flush	- N.O.	20–253 VAC	2m [6.5 ft] axial cable	Diagram 2	Figure 1	
<u>VM1-A0-1H</u>	\$42.50	211111 [0.00 111]				M12 [12mm]		Figure 2	
<u>VM1-A0-2B</u>	\$42.50	4mm [0.16 in]				2m [6.5 ft] axial cable		Figure 1	
<u>VM1-A0-2H</u>	\$42.50	4000 [0.16 00]	NOTI-IIUSTI			M12 [12mm]		Figure 2	
Extended									
<u>V3M1-R0-3A8F</u>	\$44.50	4mm [0.16 in]	Flush	N.O. (VAC) or N.O./N.C. (VDC)	- - 20–250 VAC/VDC -	2m [6.5 ft] axial cable	Diagram 1	Figure 3	
<u>V3M1-S0-3A8F</u>	\$44.50			N.C. (VAC) or N.O./N.C. (VDC)			Diagram 3	Figure 3	
<u>V3M1-R0-3Q</u>	\$44.50			N.O. (VAC) or N.O./N.C. (VDC)		1/2"-20 UNF, Micro AC quick-disconnect	Diagram 4	Figure 4	
<u>V3M1-S0-3Q</u>	\$44.50			N.C. (VAC) or N.O./N.C. (VDC)			Diagram 5	Figure 4	
<u>V3M1-R0-4A8F</u>	\$44.50			N.O. (VAC) or N.O./N.C. (VDC)	20-230 VAC/VDC	2m [6.5 ft] axial cable	Diagram 1	Figure 3	
<u>V3M1-S0-4A8F</u>	\$44.50	6mm [0.24 in]	i] Non-flush	N.C. (VAC) or N.O./N.C. (VDC)			Diagram 3	Figure 3	
<u>V3M1-R0-4Q</u>	\$44.50			N.O. (VAC) or N.O./N.C. (VDC)		1/2"-20 UNF, Micro AC	Diagram 4	Figure 4	
<u>V3M1-S0-4Q</u>	\$44.50			N.C. (VAC) or N.O./N.C. (VDC)		quick-disconnect	Diagram 5	Figure 4	

¹With 12mm x 12mm Fe360 target

Wiring Diagrams

Diagram 1

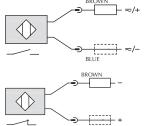
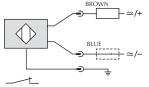


Diagram 3



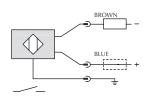
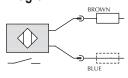


Diagram 2



M12 connector





1/2 in. micro AC

Note: Pin 2 is not present on some models.

Connectors

Diagram 4

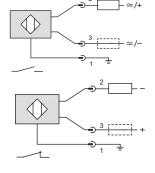
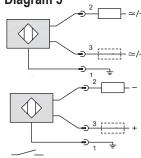


Diagram 5

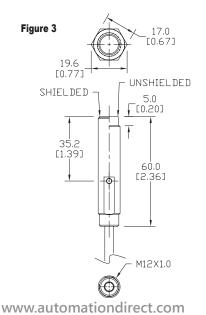


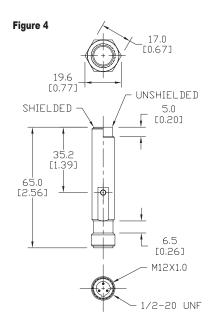
²V Series sensors with 4-pin M12 connectors are incompatible with Zip Port junction blocks.

V Series AC & AC/DC Inductive Proximity Sensors

V Oorioo 8840 80 9 80/D) la de alien	Dunainaites	Onneilliant	i a ma	
V Series M12 AC & AC/DC Inductive Proximity Specifications					
Models	VM1			PM1	
Mounting Type	Flush	Non-flush	Flush	Non-flush	
Nominal Sensing Distance (mm)	2	4	4	6	
Operating Distance	N	A	0–3.2 mm	0–4.9 mm	
Material Correction Factors		See Material	Influence Table		
Output Type	N.	0.		I.C. (VAC) C. (VDC)	
Operating Voltage	20–253 VA	C, 50/60 Hz	20–250	VAC/VDC	
No-load Supply Current	N	A	1mA (VAC);	0.7 mA (VDC)	
Operating (Load) Current DC	N	A	20	0mA	
AC	5–300 m	A (RMS)	14	0mA	
Off-state Leakage Current DC	N	A	0.70	0 mA	
AC	1.0 mA m	ax. (RMS)	11	mA	
Voltage Drop	≤ 25	SVAC	≤ 7.5 VAC	C /≤8VDC	
Switching Frequency	25Hz		750Hz 500Hz		
Differential Travel (% of Nominal Distance)	2–10%		1–20%		
Repeat Accuracy	5%		≤ 5%		
Peak Current	N	A	600m <i>A</i>	V150ms	
Time Delay Before Availability (tv)	200ms		100ms		
Reverse Polarity Protection	NA		Yes		
Short Circuit Protection Overload	N	0	Yes		
Overvoltage	NA		Yes		
Operating Temperature	-25 to +70°C [-13 to 158°F]				
Protection Degree (DIN 40050)	IEC IP67				
LED Indicators	Yellow [output energized]				
Housing Material	Nickel-plated brass				
Sensing Face Material	Polybutylene Terephthalate [PBT]		PA4T		
Shock/Vibration	IEC 60947-5-2				
Tightening Torque	10 N·m [7.3 lb·ft]		7 N·m [5 lb·ft]		
Weight	70g [2	.47 oz]	20g Plug;	80g Cable	
Connection	2m [6.5 ft] a M12 [12mm	xial cable or I] connector	2m [6.5 ft] axial cable of 1/2 "-20 UNF, micro AC quick-disconnect		
Agency Approvals	CE, UL Recognia	zed file E130644	CE, UL	E187310	

To obtain the most current agency approval information, see the Agency Approval Checklist section on the specific part number's web page.





Dimensions

mm [inches]

Figure 1

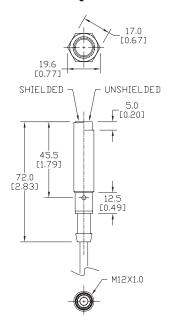
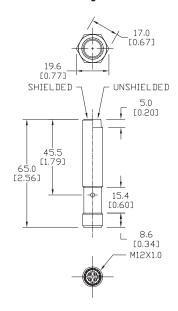


Figure 2



NOTE: Each sensor ships with jam nuts.

Accessories for 12mm Sensors

Axial Mounting Bracket

Mounting bracket, axial, available in zinc-plated steel or 316L stainless steel. For use with 12mm sensors. Has two mounting holes (use 3mm screws) and allows the rotation of an optical axis for right-angle adapter sensors. Hexagonal nuts not included.

Accessories for 12mm Sensors						
Part Number	Part Number Price Description Drawing Weight Link Ib [g]					
ST12A	\$2.00	Micro Detectors mounting bracket, axial, zinc plated steel. For use with 12mm sensors.	<u>PDF</u>	0.03 [13.6]		
ST12A7W	\$7.25	Micro Detectors mounting bracket, axial, 316L stainless steel. For use with 12mm sensors.	<u>PDF</u>	0.03 [13.6]		



ST12A

Right-angle Mounting Bracket

Mounting bracket, right-angle, zinc-plated steel or 316L stainless steel. For use with 12mm sensors. Has two mounting holes (use 3mm screws) and allows the rotation of an optical axis for axial sensors. Hexagonal screws not included.

Accessories for 12mm Sensors							
Part Number	Drawing Link	Weight lb [g]					
ST12C	\$2.00	\$2.00 Micro Detectors mounting bracket, right-angle, zinc plated steel. For use with 12mm sensors.		0.03 [13.6]			
<u>ST12C7W</u>	\$7.25	Micro Detectors mounting bracket, right-angle, 316L stainless steel. For use with 12mm sensors.	<u>PDF</u>	0.03 [13.6]			



ST12C

Accessories for 12mm Sensors

Right-angle Fine Tune Mounting Bracket

Mounting bracket, right-angle, fine tune vertical and horizontal adjustment, nickel-plated steel. For use with 12mm sensors. Enables fine tuning vertical and horizontal placement.

Accessories for 12mm Sensors						
Part Number	Drawing Link	Weight [lb]				
<u>OPT2035</u>	\$38.50	Wenglor mounting bracket, right-angle, fine tune vertical and horizontal adjustment, nickel plated steel. For use with 12mm sensors.	<u>PDF</u>	0.16		



OPT2035

www.automationdirect.com Sensor Accessories tSEN-481

Accessories for 12mm Sensors

Right-angle Mounting Brackets

Mounting bracket, right-angle, fixed insertion stop adjustment, plastic. For use with 12mm sensors. Available with or without fixed insertion stop.

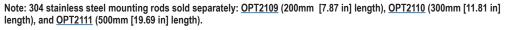
Accessories for 12mm Sensors							
Part Number	Drawing Link	Weight lb [g]					
<u>OPT2102</u>	\$8.00	Wenglor mounting bracket, right-angle, fixed insertion stop adjustment, plastic. For use with 12mm sensors.	<u>PDF</u>	0.05 [22.7]			
<u>OPT2103</u>	\$8.00	Wenglor mounting bracket, right-angle, plastic. For use with 12mm sensors.	<u>PDF</u>	0.05 [22.7]			



Right-angle Swivel Mounting Systems

Mounting bracket, right-angle swivel, 360 degree vertical and horizontal adjustment, 12mm rod mount. For use with 12mm sensors. Available in all stainless steel or with an aluminum head and stainless steel mounting plate.

Accessories for 12mm Sensors									
Part Number	Price	Description	Mounting Head	Mounting Plate	Drawing Link	Weight Ib [g]			
<u>OPT2114</u>	\$11.50	Wenglor mounting bracket, right-angle swivel, 360 degree vertical and horizontal adjustment, aluminum, 12mm rod mount. For use with 12mm sensors.	Aluminum	Stainless steel	<u>PDF</u>	0.14 [63.5]			
<u>OPT2115</u>	\$21.00	Wenglor mounting bracket, right-angle swivel, 360 degree vertical and horizontal adjustment, 304 stainless steel, 12mm rod mount. For use with 12mm sensors.	304 Stainless steel	304 Stainless steel	PDF	0.27 [122.5]			





OPT2114, OPT2115