# **DPM1-P Series 1/32 DIN**

These models in the ProSense DPM1-P series offer a simple, low cost digital display for frequency, tachometer, and rate applications. The DPM1-P has a 4-digit 10mm character height red LED display, accepts input from AC voltage, magnetic sensors, NPN/PNP sensors, NAMUR sensors, TTL/24V encoders, or switched contacts, and provides selectable sensor excitation voltages. The meter

is powered from an external AC or DC power supply. The 1/32 DIN housing takes up minimal panel space and the meter face has an IP65 rating. Configuration parameters can be locked out to prevent unauthorized or accidental changes to the meter's operation. ProSense digital panel meters are backed by a 3 year warranty.



#### Features:

- 48 x 24mm 1/32 DIN
- 4 digit (0 to 9999) red LED display
- Frequency/Tachometer/Rate modes
  - AC voltage
  - Magnetic sensor
  - NAMUR sensor
  - NPN/PNP sensor
  - TTL/24V encoder
  - Switched contact
- Selectable decimal point
- AC or DC powered

- Selectable sensor excitation voltage
- Direct or reverse scaling in Rate Mode
- Total configuration lock out



DPM1-P Series Panel Meters						
Model	Description	Weight (lbs)	Price			
	ProSense digital panel meter, panel mount, 1/32 DIN, 10mm 4-digit red LED, pulse or frequency input, 85-265 VAC/100-300 VDC operating voltage.	0.24	\$119.00			
DPM1-P-L	ProSense digital panel meter, panel mount, 1/32 DIN, 10mm 4-digit red LED, pulse or frequency input, 21-53 VAC/10.5-70 VDC operating voltage.	0.24	\$119.00			

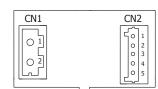
	Tech	nical Specifications	
Signal Input	Maximum Frequency	7kHz (tachometer rpm or rate modes) 9999Hz (frequency meter mode)	
5	Minimum Frequency	0.01Hz	
AC Voltage Input	Range	10 to 600 VAC	
Magnetic Sensor Input	Sensitivity	Vin min. ≥ 30mV for f ≤ 120Hz Vin min. ≥ 100mV for f ≥ 1kHz	
	R <sub>C</sub>	1.5 kΩ	
NAMUR* Sensor Input	I <sub>ON</sub>	< 1mA DC	
	I <sub>OFF</sub>	> 3mA DC	
NPN/PNP Sensors Input	R <sub>C</sub>	3.9kΩ (NPN) ; 1.5kΩ (PNP)	
	Logic level "0"	< 2.4 VDC	
	Logic level "1"	> 2.6 VDC	
TTL/241/ Encoder Input	Logic level "0"	< 2.4 VDC	
TTL/24V Encoder Input	Logic level "1"	> 2.6 VDC	
	V <sub>C</sub>	5V (internal)	
Switched Contact Input	R <sub>C</sub>	3.9kΩ	
	Cutoff frequency (Fc)	20Hz	
	Maximum error	± (0.01% of reading +1digit)	
Accuracy at 23°C ±5°C	Temperature coefficient	50ppm / °C	
	Warm-up time	5 minutes	
Power Supply and Fuses	DPM1-P-H	85-265VAC 50/60Hz or 100-300VDC (Recommended fusing, 0.1A/250V, 5mm x 20mm glass miniature or DIN 41661 equivalent)	
rowei suppiy anu ruses	DPM1-P-L	21-53VAC 50/60Hz or 10.5-70VDC (Recommended fusing, 0.5A/250V, 5mm x 20mm glass miniature or DIN 41661 equivalent)	

\* For more information about NAMUR sensors see www.namur.net.

# **DPM1-P Series 1/32 DIN**

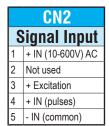
	Technical Speci	fications Continued			
Power Consumption		2.2W			
Sensor Excitation	5V@60mA, 8V@60mA and 12V@60mA (Menu selectable)				
	Range	0 to 9999			
Diantou	Туре	4-digit 10mm (0.4"), red			
Display	Display refresh rate	10 times per second			
	Display / input overrange indication	"OuE"			
	Operating temperature	-10°C to +60°C (14°F to 140°F)			
	Storage temperature	-25°C to +85°C (-13°F to 185°F)			
Environmental Conditions	Relative humidity (non-condensing)	<95% @ 40°C (104°F)			
	Maximum altitude	2000m			
	Frontal protection degree	IP65			
Environmental Air		No corrosive gases permitted			
Agency Certifications		CE			

## Wiring



Terminals						
Connector	CN1	CN2				
Wire cross section	0.08 to 2.5mm <sup>2</sup> (28 to 12 AWG)	0.08 to 0.5mm <sup>2</sup> (28 to 20 AWG)				
Strip length	8 to 9mm	5 to 6mm				
Manufacturer	Wago 231-202/026-000	Wago 733-105				
Cage clamp connection	Insertion tool or screwdriver with 0.5 mm x 3.0 mm blade	Insertion tool or screwdriver with 0.3 mm x 1.8 mm blade				

CN1					
AC DC					
3	Supply	S	upply		
1	Phase	1	-VDC		
2	Neutral	2 +VDC			



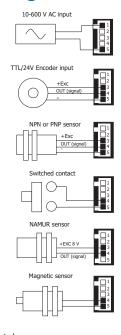
**CN2** Terminals

#### **CN1** Terminals



Insertion Tool (included with meter) Insert wires into the proper terminal while using the insertion tool to open the clip inside the connector. Release the insertion tool to fix wire to the terminal. Insertion Tool (included with meter) Insert wires into the proper terminal while using the insertion tool to open the clip inside the connector. Release the insertion tool to fix wire to the terminal.

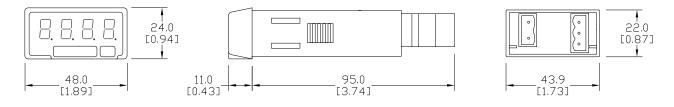
### Input Wiring Diagrams



## **Digital Panel Meters -**DPM1-P Series 1/32 DIN

### Dimensions

mm [inches]



Installation					
Dimensions	48 x 24 x 70mm (1/32 DIN)				
Panel Cutout	45 x 22mm (Max. panel thickness 7mm)				
Case Material	Polycarbonate UL 94 V-0				

See our website www.AutomationDirect.com for complete Engineering drawings.

#### Insert



Scan or click the above QR code to be taken to the DPM1-P Series Quick Start Guide 1-800-633-0405

## **Dr**Sense Digital Panel Meters DPM Series





Description

The ProSense DPM family of digital panel meters includes both 1/32 DIN and 1/8 DIN meter sizes with simple menu-driven pushbutton configuration. A wide variety of input signals can be accepted for process, temperature, load cell, voltage, current, pulse, frequency, and other applications. Available output options include alarm relays, analog signal retransmission, and sensor excitation voltage. Backed by a 3-year warranty, ProSense digital panel meters offer outstanding features and performance at an incredible price point.

Click on the thumbnail or go to <u>https://www.automationdirect.com/VID-PS-0007</u> for a short video on Digital Panel Meters



	DD		·			
	1	M Series Digital Panel				
Model	Size	Display	Inputs	Outputs	Power	Price
DPM1-A-LP			4-20mA		Loop Powered 85-265 VAC, 50/60 Hz	\$104.00
<u>DPM1-A-H</u>		10mm, Red LED*, -1999 to 9999 Selectable decimal point	±20mA, ±100mV ±10V, ±20V		100-300 VDC	\$119.00
<u>DPM1-A-L</u>			±200V	None	21-53 VAC, 50/60 Hz 10.5-70 VDC	\$119.00
DPM1-T-H			RTD Pt100 (3-wire)		85-265 VAC, 50/60 Hz 100-300 VDC	\$119.00
DPM1-T-L	1/32 DIN	10mm, Red LED, -1999 to 9999	TC Type J, K, T or N		21-53 VAC, 50/60 Hz 10.5-70 VDC	\$119.00
<u>DPM1-A-2R-H</u>				2 Relays	85-265 VAC, 50/60 Hz 100-300 VDC	\$132.00
DPM1-A-2R-L	-	8mm, Red LED, -1999 to 9999	±20mA, ±100mV	Form A SPST Normally Open	21-53VAC 50/60 Hz 10.5-70VDC	\$132.00
DPM1-A-A2R-H		Selectable decimal point	±10V, ±60V	2 Relays	85-265 VAC, 50/60 Hz	\$145.00
	-			Form A SPST Normally Open	100-300 VDC 21-53 VAC, 50/60 Hz	
<u>DPM1-A-A2R-L</u>				4-20mA	13.5-70 VDC	\$145.00
DPM2-AT-HL			±20mA, ±10V			\$139.00
DPM2L-AT-HL	-	DPM2: 14mm, Red LED, -9999 to 9999	±200V, 100-100k Ohm potentiometer,	None		\$149.00
DPM2-AT-2R-HL	-	DPM2L: 20mm, Red LED, -1999 to	1k-50k Ohm resistance,		20-265 VAC, 50/60 Hz 11-265 VDC	\$152.00
	-	9999 Selectable decimal point	RTD Pt100 (3-wire) RTD Pt1000 (4-wire)	2 Relays Form C SPDT	11 200 400	
<u>DPM2L-AT-2R-HL</u>			TC Type J, K, T or N	FOILIG		\$164.00
DPM3-AT-H	]		None		\$173.00	
DPM3-AT-2R-H				2 Relays Form C SPDT		\$195.00
DPM3-AT-4R-H				4 Relays Form A Normally Open with shared common	85-265 VAC, 50/60Hz 100-300 VDC	\$210.00
DPM3-AT-A-H	-			4-20mA		\$195.00
DPM3-AT-A2R-H	1/8 DIN	14mm, Red, Green, Amber LED	±20mA, ±10V RTD Pt100 (3-wire) TC Type J, K, T or N	2 Relays Form C SPDT 4-20mA		\$217.00
DPM3-AT-L		-19999 to 39999 Selectable decimal point	Load Cell ±15mV, ±30mV, ±150mV	None		\$173.00
DPM3-AT-2R-L			Potentiometer	2 Relays		\$195.00
	-			Form C SPDT		φ133.00
DPM3-AT-4R-L	-			4 Relays Form A Normally Open with shared common	22-53 VAC, 50/60 Hz 10.5-70 VDC	\$210.00
DPM3-AT-A-L				4-20mA		\$195.00
DPM3-AT-A2R-L				2 Relays Form C SPDT 4-20mA		\$217.00


\* Illumination based on available loop current and will not be as bright as the powered Digital Panel Meters

# **Dr**Sense Digital Panel Meters DPM Series

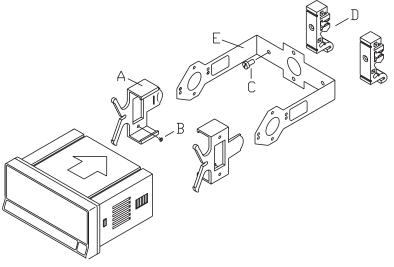
	DPM Series Digital Panel Meters Electrical Input Selection Guide							
Model	Size	Display	Inputs	Outputs	Power	Price		
<u>DPM1-E-H</u>	1/32 DIN	10mm, Red LED, -1999 to 9999	100 / 600 VAC or VDC	None -	85-265 VAC, 50/60 Hz 100-300 VDC	\$119.00		
<u>DPM1-E-L</u>	1/32 DIN	Selectable decimal point	1A / 5A AC or DC	None	21-53 VAC, 50/60Hz 10.5-70 VDC	\$119.00		
DPM2-E-HL		14mm, Red LED, -9999 to 9999	600 / 200 / 20 VAC or VDC 1A / 5A / shunt 60mV /	None	20-265 VAC, 50/60 Hz 11-265 VDC	\$139.00		
DPM2-E-2R-HL		1411111, Red LED, -9999 (0 9999	shunt 100mV AC or DC	2 Relays Form C SPDT		\$152.00		
<u>DPM3-E-H</u>				None		\$202.00		
<u>DPM3-E-A2R-H</u>	1/8 DIN	14mm, Red, Green, Amber LED	600 / 200 / 20 / 2 VAC True RMS or VDC 1A / 5A / shunt 50mV /	2 Relays Form C SPDT 4-20mA	85-265 VAC 100-300 VDC	\$239.00		
DPM3-E-L		-19999 to 19999 Selectable decimal point	shunt 60mV / shunt 100mV AC	None		\$202.00		
<u>DPM3-E-A2R-L</u>			True RMS or DC	2 Relays Form C SPDT 4-20mA	22-53 VAC 10.5-70 VDC	\$239.00		

DPM Series Digital Panel Meters Pulse, Frequency Input Selection Guide							
Model	Size	Display	Inputs	Outputs	Power	Price	
<u>DPM1-P-H</u>			10mm, Red LED, 0 to 9999	7kHz (tachometer rpm or rate modes)	None	85-265 VAC 100-300 VDC	\$119.00
<u>DPM1-P-L</u>	1/32 DIN	Selectable decimal point	9999Hz (frequency meter mode)	None	1-53 VAC 10.5-70 VDC	\$119.00	
<u>DPM1-P-A2R-H</u>	1/32 DIN	8mm, Red LED, 0 to 9999	12kHz (tachometer rpm or rate modes)	2 Relays Form A SPST	85-265 VAC 100-300 VDC	\$145.00	
<u>DPM1-P-A2R-L</u>		Selectable decimal point	9999Hz (frequencý mode) 100Hz (duty/PWM mode)	Normally Open 4-20mA	21-53 VAC 13.5-70 VDC	\$145.00	
<u>DPM2-P-HL</u>			7.5 kHz (counter mode) 25kHz (tachometer rpm or	None	20-265 VAC 11-265 VDC	\$139.00	
<u>DPM2-P-2R-HL</u>		Selectable decimal point	rate modes)	2 Relays Form C SPDT		\$152.00	
<u>DPM3-P-H</u>				None	85-265 VAC	\$173.00	
<u>DPM3-P-A2R-H</u>	- 1/8 DIN -	14mm Red, Green, Amber LED -99999 to 99999, -99999999 to 9999999	19kHz (without totalizer)	2 Relays Form C SPDT 4-20mA	100-300 VDC	\$217.00	
<u>DPM3-P-L</u>		Totalizer Programmable decimal point	9.9 kHz (with totalizer)	None	22-53 VAC	\$173.00	
DPM3-P-A2R-L				2 Relays Form C SPDT 4-20mA	10.5-70 VDC	\$217.00	

## **Dr**Sense Digital Panel Meter Accessories



Panel Meter Accessories						
Model	Description	Weight (lbs)	Price			
	ProSense panel mount bracket, for use with DPM2 and DPM3 series 1/8 DIN digital panel meters. Hardware included.	0.3	\$22.50			



The DPM-BKT1 kit includes:

A. 2 mounting clips.

- B. 4 screws M3 x 6 DIN 963 to attach the clips to the inside of the arms of part E.
- C. 2 screws M4 x 8 DIN 84 to attach DIN rail clips to part E.
- D. 2 DIN rail clips (DIN rail EN50022 or EN50035).
- E. 1 metal bracket.
- (Panel Meter not included)

#### Insert



Scan or click the above QR code to be taken to the <u>DPM-BKT1</u> Insert