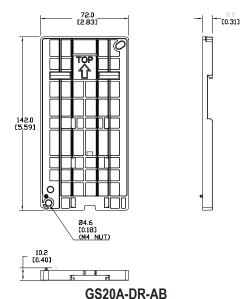
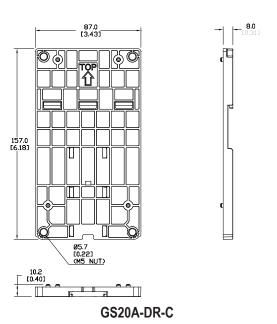
## **Dura**Pulse Optional Accessories – Mounting Kits DIN Rail Mounting

Frame A, B, and C GS10, GS20, and GS30 drives can be DIN rail mounted using a DIN rail mounting kit. One kit is used for A and B frame drives, while a second kit is used for C frame drives. Please see the GSxx series User Manual for additional information and installation instructions.

	<b>GSxx DIN</b>	<b>Rail Mount</b>	ing Co	mpatibility	
Drive Model			Frame	DIN Rail Kit	Price
GS10 Series	GS20 Series	GS30 Series	]		
GS11N-10P2	GS21-10P2	_	A1		
GS11N-20P2	GS21-20P2	_	A1		
GS13N-20P2	GS23-20P2	_	A1		
GS13N-20P5	GS23-20P5	GS31-20P5	A2		
-	-	GS33-20P5	A2		
-	-	GS33-40P5	A2		
<u>GS11N-10P5</u>	GS21-10P5	GS33-21P0	A3		
<u>GS11N-20P5</u>	GS21-20P5	GS33-41P0	A3		
<u>GS13N-40P5</u>	GS23-40P5	_	A4	GS20A-DR-AB	\$5.25
GS13N-21P0	GS23-21P0	_	A5		
_	GS23-41P0	_	A5		
_	GS23-51P0	_	A5		
GS13N-41P0	-	_	A6		
GS13N-22P0	GS23-22P0	GS33-22P0	B1		
GS13N-42P0	GS23-42P0	<u>GS33-42P0</u>	B1		
-	GS23-52P0	_	B1		
<u>GS11N-21P0</u>	GS21-21P0	GS31-21P0	B2		
<u>GS11N-22P0</u>	GS21-11P0	GS31-22P0	C1		
<u>GS11N-23P0</u>	GS21-22P0	GS33-23P0	C1		
<u>GS13N-23P0</u>	GS21-23P0	GS33-25P0	C1		
<u>GS13N-25P0</u>	GS23-23P0	<u>GS33-43P0</u>	C1		
<u>GS11N-11P0</u>	GS23-25P0	<u>GS33-45P0</u>	C1	GS20A-DR-C	\$5.25
GS13N-43P0	GS23-43P0	_	C1		
GS13N-45P0	GS23-45P0	-	C1		
-	GS23-53P0	-	C1		
-	GS23-55P0	_	C1		





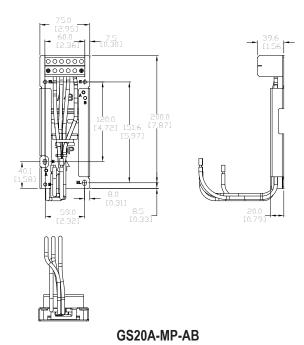
www.automationdirect.com

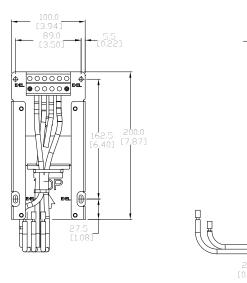
## **Dura**Pulse Optional Accessories – Mounting Kits

## **Mounting Adapter Plate**

The mounting adapter plate can be used to change the wiring orientation for the GS10, GS20, and GS30 series and provides flexibility for installation. This accessory changes the wiring method from the "bottom-mains input/ bottom-motor output" to the "top-mains input/bottom-motor output" for GS10/GS20/GS30. Use the table below to select the correct mounting plate for your drive. Please see your GSxx series User Manual for additional information and installation instructions.

GSxx Mounting Adapter Compatibility							
Drive Model			Frame	Mounting Plate	Price		
GS10 Series	GS20 Series	GS30 Series					
GS11N-10P2	GS21-10P2	_	A1	GS20A-MP-AB	\$46.00		
<u>GS11N-20P2</u>	GS21-20P2	_	A1				
<u>GS13N-20P2</u>	GS23-20P2	_	A1				
<u>GS13N-20P5</u>	GS23-20P5	GS31-20P5	A2				
_	-	GS33-20P5	A2				
_	-	GS33-40P5	A2				
GS11N-10P5	GS21-10P5	GS33-21P0	A3				
GS11N-20P5	GS21-20P5	GS33-41P0	A3				
GS13N-40P5	GS23-40P5	_	A4				
GS13N-21P0	GS23-21P0	_	A5				
_	GS23-41P0	_	A5				
_	GS23-51P0	_	A5				
GS13N-41P0	_	_	A6				
GS13N-22P0	GS23-22P0	GS33-22P0	B1				
GS13N-42P0	GS23-42P0	GS33-42P0	B1				
-	GS23-52P0	_	B1				
GS11N-21P0	GS21-21P0	GS31-21P0	B2				
GS11N-22P0	GS21-11P0	GS31-22P0	C1	GS20A-MP-C	\$54.00		
GS11N-23P0	GS21-22P0	GS33-23P0	C1				
GS13N-23P0	GS21-23P0	GS33-25P0	C1				
GS13N-25P0	GS23-23P0	GS33-43P0	C1				
GS11N-11P0	GS23-25P0	GS33-45P0	C1				
GS13N-43P0	GS23-43P0	_	C1				
GS13N-45P0	GS23-45P0	_	C1				
_	GS23-53P0	-	C1				
-	GS23-55P0	-	C1				







GS20A-MP-C