C-more CM5 Series Overview

C-more CM5 Series Touch Panels

- Compatible with EA9 project versions 6.73 or newer
- · Analog touch screen
- 16.7-million colors LCD for enhanced graphics
- Screen resolutions up to 1920 X 1080 pixel
- FTP client/server
- E-mail client
- Web server
- MQTT client
- User configurable LED on the front of the panel
- Project simulation
- Up to (2) Ethernet ports
- Up to 3 serial ports, RS-232C, RS422/485
- Up to (4) USB-A ports for logging, backups, and HID devices
- Programming via USB or Ethernet
- Thousands of built-in symbols and Windows fonts
- Network time server/client
- JPEG and JPG graphic object support
- Ethernet Remote Access
- Customizable label on the front of the panel
- 2-year warranty from date of purchase



Part Number	Price	Description	Drawing Link
<u>CM5-T4W</u>	\$340.00	C-more CM5 series touch screen HMI, 4.3in color TFT LCD, analog resistive, widescreen, 480 x 272 pixel, WQVGA, LED backlight, (1) Ethernet, (2) serial and (2) USB ports and (1) memory card slot.	PDF
<u>CM5-T7W</u>	\$479.00	C-more CM5 series touch screen HMI, 7in color TFT LCD, analog resistive, widescreen, 800 x 480 pixel, WVGA, LED backlight, (1) Ethernet, (2) serial and (2) USB ports and (1) memory card slot.	PDF
<u>CM5-T10W</u>	\$769.00	C-more CM5 series touch screen HMI, 10.1in color TFT LCD, analog resistive, widescreen, 1024 x 600 pixel, WSVGA, LED backlight, (2) Ethernet, (3) serial and (4) USB ports and (1) memory card slot.	PDF
<u>CM5-T12W</u>	\$1,029.00	C-more CM5 series touch screen HMI, 12.1in color TFT LCD, analog resistive, widescreen, 1280 x 800 pixel, WXGA, LED backlight, (2) Ethernet, (3) serial and (4) USB ports and (1) memory card slot.	<u>PDF</u>
<u>CM5-T15W</u>	\$1,609.00	C-more CM5 series touch screen HMI, 15.6in color TFT LCD, analog resistive, widescreen, 1366 x 768 pixel, HD, LED backlight, (2) Ethernet, (3) serial and (4) USB ports and (1) memory card slot.	PDF
<u>CM5-T22W</u>	\$2,299.00	C-more CM5 series touch screen HMI, 21.5in color TFT LCD, analog resistive, widescreen, 1920 x 1080 pixel, FHD, LED backlight, (2) Ethernet, (3) serial and (4) USB ports and (1) memory card slot.	PDF
CM5-RHMI	\$599.00	C-more CM5 series headless HMI, (2) serial, (2) Ethernet and (5) USB ports, (1) HDMI audio/video out and (1) memory card slot.	<u>PDF</u>

C-more 10" TFT Color Touch Panel

C-more CM5 series touch screen HMI, 10.1-inch color TFT LCD, 16.7M colors, 1024 x 600 pixel WSVGA screen resolution, 1.6 GHz quad-core CPU, 12-24 VDC powered, NEMA 4/4X, IP65 (when mounted correctly; for indoor use only). Includes (2) Ethernet, (3) serial and (4) USB ports and (1) memory card slot. Compatible with CM5-PGMSW programming software v8.0 or later.


Features

- 10.1" diagonal color TFT (thin film transistor) LCD display with 16.7M colors
- 1024 x 600 pixel resolution
- 315 nits display brightness
- 50,000 hour average backlight half-life
- Analog resistive (1024 X 1024) touch screen allowing unlimited touch areas
- (1) USB port B (program/download)
- (3) USB port A (USB device options)
- (2) Ethernet 10/100 Base-T ports (program/download & PLC communication)
- Ethernet Remote Access
- Serial PLC interface (RS-232C/422/485)
- · Horizontal or portrait mounting
- One built-in SD memory card slot
- 12-24 VDC powered
- 90MB project memory
- Data logging
- 0 to 50°C [32 to 122°F] operating temperature range
- NEMA 4/4X, IP65 compliant when mounted correctly, indoor use only
- Slim design saves enclosure space
- Works with Remote HMI Mobile App



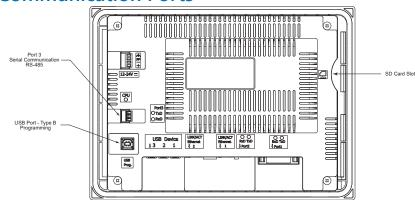
Function	Available		
Ethernet	2 Ports		
USB	4 Ports		
SD Card	1 Slot		
Audio Out	USB*		
RJ12 (RS-232C)	Yes		
DB15 (RS-232C, RS-422, RS-485)	Yes		
RS-485 3-wire	Yes		
*with USB to Audio Adapter			

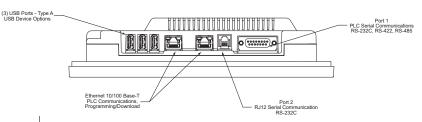
CM5-T10W



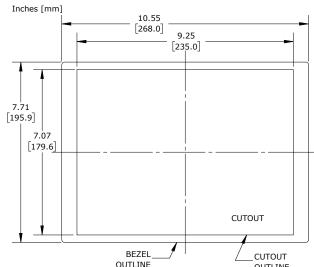
\$769.00

Communication Ports





Cutout Dimensions



C-more Selection Guide & Specifications

	Specifications		
Model	4" TFT color	7" TFT color	
Part Number	CM5-T4W	CM5-T7W	
Price	\$340.00 \$479.00		
Display Actual Size and Type	4.3" color TFT LCD 7.0" color TFT LCD		
Display Viewing Area	95.04 mm x 53.856 mm [3.74" x 2.12"]	154.08 mm x 85.92 mm [6.07" x 3.38"]	
Weight	0.46lbs	1.36lbs	
Screen Pixel	480 x 272 (WQVGA)	800 x 480 (WVGA)	
Display Brightness	310 nit	s (typ)	
LCD Panel Dot Pitch	0.198 mm x 0.198 mm	0.1926 mm x 0.179 mm	
Color Scale	16.7 M	colors	
Backlight Average Lifetime*	50,000 hou	rs @ 25°C	
Touch Panel Type**	Four-wire analog res	sistive, single touch	
Project Memory	45/	ИB	
Number of Screens	Up to 999 screens – lim	ited by project memory	
Realtime Clock	Realtime clock built into panel,	backed up for 30 days at 25°C	
Calendar – Month / Day / Year	Yes - monthly deviation	on 60sec (Reference)	
Serial Port 1	15-pin D-sub female –	RS232C, RS-422/485	
Serial Port 2	RJ-12 modular j	ack – RS-232C	
Serial Port 3	N/	A	
USB Port – Type B	USB 2.0 High speed (480 Mbps) Type B – Do	wnload/Program - Max. cable length 15-feet	
USB Port – Type A	USB 2.0 High speed (480 Mbps) Type A – for USB device options – I	Max. cable length 15-feet – Bus Power – Less than 500mA at 5VDC	
Ethernet Port	10/100 Base-T		
Ethernet Port – Expansion Module	N/A		
Audio Line Out	Only with USB to Audio adapter (Not included)		
Mic In (Future)	N	0	
SD Card Slot	1 slot supports max 2GB	(SD), max 32GB (SDHC)	
HDMI Video Out	N/	A	
HDMI Supported Resolution	N/A		
Supply Power	10.2-26.4 VDC Class 2 or SELV (Safety Extra-Low Voltage) Circuit / Limited Energy Circuit (LEC). Reverse Polarity Protected		
Power Consumption	8.0 W 0.67 A @ 12VDC 0.33 A @ 24VDC	10.0 W 0.83 A @ 12VDC 0.42 A @ 24VDC	
Internal Fuse (non-replaceable)	4.0)A	
Altitude	Up to 2000	m (6562ft)	
Operating Temperature	0 to 50°C (32 to 122°F) Maximum surrounding air temperature i	rating: 50°C (122°F) IEC 60068-2-14 (Test Nb, Thermal Shock)	
Storage Temperature	–20 to +60°C (–4 to +140°F) IEC 60068-2-1 (Test Ab, Cold); IEC (
Humidity	5-95% RH (noi	n-condensing)	
Environment	For use in Pollution Degree 2 enviror	nment, no corrosive gases permitted	
Noise Immunity	(EN61131-2), EN61000-4-2 (ESD), EN61000-4-3 (RFI), EN61000-4-4 (FTB), EN61000-4-5 (Surge), EN61000-4-6 (Conducted); EN61000-4-8 (Power frequency magnetic field immunity); (Local Test) RFI, (145MHz, 440Mhz 10W @ 10cm), Impulse 1000V @ 1µs pulse		
Withstand Voltage	1000VAC, 1min. (F0	G to Power supply)	
Insulation Resistance	> 10M ohm @ 500VDC	(FG to Power supply)	
Vibration	IEC60068-2	-6 (Test Fc)	
Shock	IEC60068-2-	27 (Test Ea)	
Emission	EN55011 Class A (Ra	diated RF emission)	
Enclosure	NEMA 250 type 4/4X indoor use only UL50 type 4X indoor use only IP-65 indoor use only (When mounted correctly)		
Agency Approvals	UL61010, CE (EN61131-2), RoHS (2011/65/EU), CUL Canadian C22.2	

NOTES: *The backlight average lifetime is defined as the average usage time it takes before the brightness becomes 50% of the initial brightness. The lifetime of the backlight depends on the ambient temperature. The lifetime will decrease under low or high temperature usage.

**The touchscreen is designed to respond to a single touch. If it is touched at multiple points at the same time, an unexpected object may be activated.

C-more Selection Guide & Specifications

		Specifications		
Model	10" TFT color	12" TFT color	15" TFT color	22" TFT color
Part Number	CM5-T10W	CM5-T12W	CM5-T15W	CM5-T22W
Price	\$769.00	\$1,029.00	\$1,609.00	\$2,299.00
Display Actual Size and Type	10.1" color TFT LCD	12.1" color TFT LCD	15.6" color TFT LCD	21.5" color TFT LCD
Display Viewing Area	222.72mm x 125.28mm [8.77" x 4.93"]	261.12mm x 163.2mm [10.28" x 6.43"]	344.232mm x 193.536mm [13.55" x 7.62"]	476.064mm x 267.786mm [18.74" x 10.54"]
Weight	2.29lbs	3.44lbs	5.51lbs	12.88lbs
Screen Pixel	1024 x 600 (WSVGA)	1280 x 800 (WXGA)	1366 x 768 (HD)	1920 x 1080 (FHD)
Display Brightness	315 nits (typ)		280 nits (typ)	
LCD Panel Dot Pitch	0.2175 x 0.2088 mm	0.2040mm x 0.2040 mm	0.252mm x 0.252 mm	0.24795mm x 0.24795 mm
Color Scale		16.7 N	1 colors	
Backlight Average Lifetime*		50,000 hou	urs @ 25°C	
Touch Panel Type**		Four-wire analog re	esistive, single touch	
Project Memory		90	MB	
Number of Screens		Up to 999 screens – lin	nited by project memory	
Realtime Clock		Realtime clock built into panel,	backed up for 30 days at 25°C	
Calendar – Month / Day / Year		Yes - monthly deviati	on 60sec (Reference)	
Serial Port 1		15-pin D-sub female -	- RS232C, RS-422/485	
Serial Port 2		RJ-12 modular	jack – RS-232C	
Serial Port 3		3-wire terminal	block - RS-485	
USB Port – Type B	USB 2.	0 High speed (480 Mbps) Type B - De	ownload/Program – Max. cable length	15-feet
USB Port – Type A	(3) USB 2.0 High speed (480 Mbps) Type A – for USB device options – Max. cable length 15-feet – Bus Power – Less than 500mA each (less than 1500mA total) at 5VDC			
Ethernet Port	(2) 10/100 Base-T			
Ethernet Port – Expansion Module	N/A			
Audio Line Out	Only with USB to Audio adapter (Not included)			
Mic In (Future)	No			
SD Card Slot	1 slot supports max 2GB (SD), max 32GB (SDHC) max 2TB (SDXC)			
HDMI Video Out	N/A			
HDMI Supported Resolution	N/A			
Supply Power		or SELV (Safety Extra-Low Voltage) C	ircuit / Limited Energy Circuit (LIM), Re	i i
Power Consumption	21.0 W 1.75 A @ 12VDC 0.88 A @ 24VDC	2.92 A @	0 W 0 12VDC 0 24VDC	40.0 W 3.33 A @ 12VDC 1.67 A @ 24VDC
Internal Fuse (non-replaceable)		12	2A	
Altitude		Up to 2000	Om (6562ft)	
Operating Temperature	0 to 50°C (32 to 122°F) Ma	ximum surrounding air temperature	rating: 50°C (122°F) IEC 60068-2-1	4 (Test Nb, Thermal Shock)
Storage Temperature	IEC		IEC 60068-2-1 (Test Ab, Cold) C 60068-2-14 (Test Na, Thermal Sho	ck)
Humidity		· · · · · · · · · · · · · · · · · · ·	on-condensing)	
Environment	F	For use in Pollution Degree 2 enviro	nment, no corrosive gases permitted	<u> </u>
Noise Immunity	(EN61131-2), EN61000-4-2 (ESD), EN61000-4-3 (RFI), EN61000-4-4 (FTB), EN61000-4-5 (Surge), EN61000-4-6 (Conducted) EN61000-4-8 (Power frequency magnetic field immunity) (Local Test) RFI, (145MHz, 440Mhz 10W @ 10cm), Impulse 1000V @ 1µs pulse			
Withstand Voltage		., .	G to Power supply)	
Insulation Resistance		. ,	11.7/	
Vibration	> 10M ohm @ 500VDC (FG to Power supply) IEC60068-2-6 (Test Fc)			
Shock			-27 (Test Ea)	
Emission			adiated RF emission)	
Enclosure	NEMA 250 tyne 4/4X ii	,	r use only; IP-65 indoor use only (Wi	nen mounted correctly)
Agency Approvals			(2011/65/EU), CUL Canadian C22.2	
πησιτογ πρητοναίο		0101010, OL (LINO1131-2), ROMS	(20 1 1/03/LO), GOL Gallaulali GZZ.Z	

NOTES: *The backlight average lifetime is defined as the average usage time it takes before the brightness becomes 50% of the initial brightness. The lifetime of the backlight depends on the ambient temperature. The lifetime will decrease under low or high temperature usage.

^{**}The touchscreen is designed to respond to a single touch. If it is touched at multiple points at the same time, an unexpected object may be activated.

C-more Selection Guide & Specifications

	Specifications
Model	Headless
Part Number	CM5-RHMI
Price	\$599.00
Display	None
Weight	480g(1.06lb)
Project Memory	90MB
Number of Screens	Up to 999 screens – limited by project memory
Realtime Clock	Realtime clock built into panel, backed up for 30 days at 25°C
Calendar – Month / Day / Year	Yes - monthly deviation 60sec (Reference)
Serial Port 1	15-pin D-sub female – RS232C, RS-422/485
Serial Port 2	3-wire terminal block – RS-485
USB Port – Type B	USB 2.0 High speed (480 Mbps) Type B – Download/Program – Max. cable length 15-feet
USB Port – Type A	(4) USB 2.0 High speed (480 Mbps) Type A – for USB device options – Max. cable length 15-feet – Bus Power – Less than 500mA each (less than 2000mA total) at 5VDC
Ethernet Port	(2) 10/100 Base-T
Audio Line Out	Only with USB to Audio adapter (Not included)
Mic In (Future)	No
SD Card Slot	1 slot supports max 2GB (SD), max 32GB (SDHC) max 2TB (SDXC)
HDMI Video Out	HDMI Type A Port
HDMI Supported Resolution	640 x 480 (VGA) 60Hz 720 x 480 (SD) 60Hz 1024 x 768 (XGA) 60Hz 1280 x 720 (HD) 60Hz 1920 x 1080 (FHD) 60Hz With automatic negotiation function for HDMI displays
Supply Power	10.2-26.4 VDC Class 2 or SELV (Safety Extra-Low Voltage) Circuit / Limited Energy Circuit (LIM), Reverse Polarity Protected
Power Consumption	18.0 W 1.50 A @ 12VDC 0.875 A @ 24VDC
Internal Fuse (non-replaceable)	
Altitude Up to 2000m (6562ft)	
Operating Temperature	0 to 50°C (32 to 122°F) Maximum surrounding air temperature rating: 50°C (122°F) IEC 60068-2-14 (Test Nb, Thermal Shock)
Storage Temperature	-20 to +60°C (-4 to +140°F) IEC 60068-2-1 (Test Ab, Cold) IEC 60068-2-2 (Test Bb, Dry Heat) IEC 60068-2-14 (Test Na, Thermal Shock)
Humidity	5-95% RH (non-condensing)
Environment	For use in Pollution Degree 2 environment, no corrosive gases permitted
Noise Immunity	(EN61131-2)
Withstand Voltage	1000VAC, 1min. (FG to Power supply)
Insulation Resistance	> 10M ohm @ 500VDC (FG to Power supply)
Vibration	IEC60068-2-6 (Test Fc)
Shock	IEC60068-2-27 (Test Ea)
Emission	EN55011 Class A (Radiated RF emission)
Agency Approvals	UL61010, CE (EN61131-2), RoHS (2011/65/EU) and amendment(EU)2015/863, CUL Canadian C22.2

1-800-633-0405 For the latest prices. **C-more** Communication Protocols

		Compatibility Table	
PLC Family		Model	Protocols
	MicroLogix 1000	0, 1100, 1200, 1400 and 1500	
	SLC 5-/03/04/05	5 CompactLogix™, FlexLogix™	DF1 Half Duplex; DF1 Full Duplex
	PLC-5	OUTHPAULLUGIN , I IGALUGIA	DF1 Full Duplex
		ompactLogix, FlexLogix - Tag Based	DF1 Half Duplex; DF1 Full Duplex
		ompactLogix, FlexLogix - ray based ompactLogix, FlexLogix - Generic I/O Messaging	EtherNet/IP Server
Allen-Bradley	ControlLogix, Co	ompactLogix, FlexLogix - Tag Based	Etholitethi Gervei
Anen Bradiey	Micrologix 1100	. 1400 & SLC5/05, all via native Ethernet port	EtherNet/IP Client
	MicroLogix 1000), 1100, 1200, 1400,1500 & SLC 5-03/04/05, all via ENI Adapter	Madaua DTII
	Micro 800 series		Modbus RTU
			Modbus TCP
	Micro 800 series	s - Tag Based	DF1 Full Duplex
			EtherNet/IP Client
Modbus RTU	Modbus RTU de	evices	Modbus RTU
Modbus TCP/IP	Modbus TCP/IP	devices	Modbus TCP/IP
05	90/30, 90/70, M	icro 90, VersaMax Micro	SNPX
GE	90/30, Rx3i		SRTP Ethernet
	FX Series		FX Direct
MASS	Q02, Q02H, Q0	6H, Q12H, Q25H	Q CPU
Mitsubishi	Q, QnA Serial		QnA Serial
	Q, QnA Etherne	t	QnA Ethernet
	C200 Adapter, C		Host Link
Omron		CJ1/CS1 Ethernet	FINS
Modicon		tum 113 CPU, AEG Modicon Micro Series 110 CPU: 311-xx, 411-xx, 512-xx, 612-xx	Modbus RTU
Wouldon			
Siemens	S7-200 CPU, R		PPI
	S7-200 CPU, S	7-300 CPU, S7-400, S7-1200 CPU, S7-1500; Ethernet	Ethernet ISO over TCP
Productivity Series	all		Productivity Serial
			Productivity Ethernet
Do-more	all		Do-more Serial
	an an		Do-more Ethernet
CLICK	all		Modbus (CLICK addressing)
	GII		Modbus TCP (CLICK addressing)
			K-Sequence
	DL05/DL06	all	DirectNET
			Modbus (Koyo addressing)
		H0-ECOM/H0-ECOM100	Direct LOGIC Ethernet
	DL105	all	K-Sequence
		D2-230	K-Sequence
		D0 040	K-Sequence
		D2-240	DirectNET
			K-Sequence
	DL205	D2-250/D2-250-1/D2-260/D2-262	DirectNET
	BLEGG		Modbus (Koyo addressing)
		D2-240/D2-250-1/D2-260	DirectNET
		using D2-DCM	Modbus (Koyo addressing)
		H2-ECOM/H2-ECOM100	Direct LOGIC Ethernet
		D3-330/330P (Requires the use of a Data Communications Unit)	DirectNET
		D3-340	DirectNET
Direct LOCIC		DO-040	
Direct LOGIC	DI 205	D2 250	K-Sequence
	DL305	D3-350	DirectNET
			Modbus (Koyo addressing)
		D3-350 using D3-DCM	DirectNET
		···· y · ·	Modbus (Koyo addressing)
		D4-430	K-Sequence
			DirectNET
		D4-440	K-Sequence
		PT 770	DirectNET
	DI 405		K-Sequence
	DL405	D4-450/D4-454	DirectNET
			Modbus (Koyo addressing)
		All III DA DOM	DirectNET
		All with D4-DCM	Modbus (Koyo addressing)
		H4-ECOM/H4-ECOM100	Direct LOGIC Ethernet
	H2-WinDI C /Th	ink & Do) Live V5.2 or later and Studio any version	Think & Do Modbus RTU (serial port)
		nin a boj livo vole di latoi ana Otaalo atiy volololi	Triming a Do Mioada IVIO (Seliai holl)

1-800-633-0405 For the la **C-more** Communication Cables

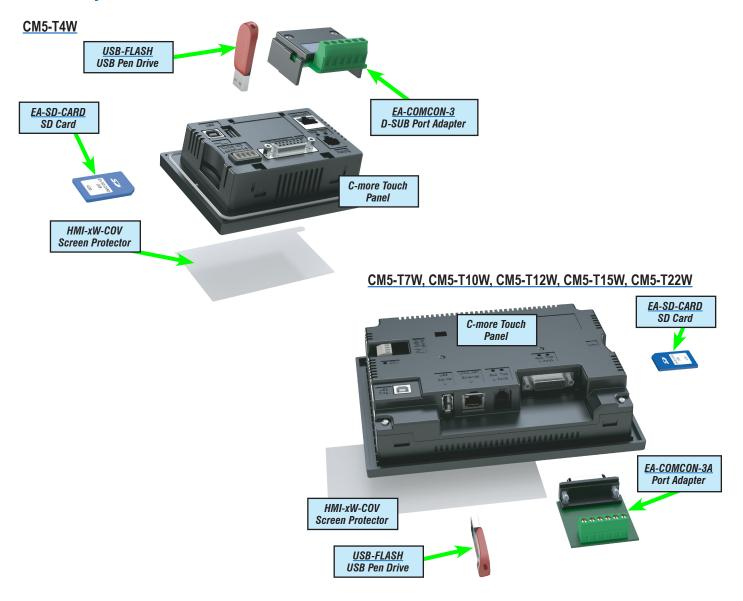
Cable Part Number	Product Photo	Cable Description	Price
EA-2CBL		AutomationDirect communication cable, 15-pin male D-sub to 6-pin RJ12, shielded, 9.8ft/3m cable length. For use with <i>C-more</i> or <i>C-more</i> Micro panel and AutomationDirect PLCs with RJ12 ports.	\$31.00
EA-2CBL-1		AutomationDirect communication cable, 15-pin male D-sub to 15-pin D-sub HD15 male, shielded, 3m/9.8ft cable length. For use with <i>C-more</i> or <i>C-more</i> Micro panel and a DL06, D2-250(-1), D2-260 or D2-262 (bottom port) CPU.	\$31.50
EA-3CBL		AutomationDirect communication cable, 15-pin male D-sub to 4-pin RJ11, shielded, 3m/9.8ft cable length. For use with <i>C-more</i> or <i>C-more</i> Micro panel and a D3-340 CPU top or bottom port.	\$31.00
EA-4CBL-1		AutomationDirect communication cable, 15-pin male D-sub to 15-pin male D-sub, shielded, 3m/9.8ft cable length. For use with <i>C-more</i> or <i>C-more</i> Micro panel and a DL405 (top port) CPU.	\$31.00
EA-4CBL-2	***	AutomationDirect communication cable, 15-pin male D-sub to 25-pin male D-sub, shielded, 3m/9.8ft cable length. For use with <i>C-more</i> or <i>C-more</i> Micro panel and a D2-DCM, D3-232-DCU, D3-350 (bottom port) or DL405 (bottom port) CPU.	\$32.00
EA-MLOGIX-CBL		AutomationDirect communication cable, 15-pin male D-sub to 8-pin male mini DIN, shielded, 3m/9.8ft cable length. For use with <i>C-more</i> or <i>C-more</i> Micro panel and an Allen-Bradley Micrologix CPU.	\$47.50
EA-SLC-232-CBL		AutomationDirect communication cable, 15-pin male D-sub to 9-pin female D-sub, shielded, 3m/9.8ft cable length. For use with <i>C-more</i> or <i>C-more</i> Micro panel and an Allen-Bradley SLC 5/03, 5/04 or 5/05 CPU with DF-1 port.	\$31.00
EA-PLC5-232-CBL	***	AutomationDirect communication cable, 15-pin male D-sub to 25-pin male D-sub, 3m/9.8ft cable length. For use with <i>C-more</i> or <i>C-more</i> Micro panel and an Allen-Bradley PLC-5 CPU with a DF1 port.	\$31.00
EA-90-30-CBL		AutomationDirect communication cable, 15-pin male D-sub to 15-pin male D-sub, shielded, 3m/9.8ft cable length. For use with <i>C-more</i> or <i>C-more</i> Micro and GE Fanuc Series 90/30 or 90/70 serial port.	\$31.00
EA-MITSU-CBL	-	AutomationDirect communication cable, 15-pin male D-sub to 25-pin male D-sub, 3m/9.8ft cable length. For use with <i>C-more</i> or <i>C-more</i> Micro panel and a Mitsubishi FX Series CPU.	\$31.00
EA-MITSU-CBL-1		AutomationDirect communication cable, 15-pin male D-sub to 8-pin male mini DIN, shielded, 3m/9.8ft cable length. For use with <i>C-more</i> or <i>C-more</i> Micro panel and a Mitsubishi FX Series CPU.	\$31.00
EA-OMRON-CBL	***	AutomationDirect communication cable, 15-pin male D-sub to 25-pin male D-sub, shielded, 3m/9.8ft cable length. For use with <i>C-more</i> or <i>C-more</i> Micro panel and an Omron C200 or C500 CPU.	\$31.00

Accessories

C-more touch panels can be enhanced with the accessories below:

Part Number	Price	Description	
HMI-4W-COV	\$44.50	C-more screen protector, non-glare, 4.3in. Package of 3. For use with C-more 4in widescreen HMIs.	
HMI-7W-COV	\$51.00	C-more screen protector, non-glare, 7in. Package of 3. For use with C-more 7in widescreen HMIs.	
HMI-10W-COV	\$59.00	C-more screen protector, non-glare, 10.1in. Package of 3. For use with C-more 10in widescreen HMIs.	
HMI-12W-COV	\$43.00	C-more screen protector, non-glare, 12.1in. Package of 3. For use with C-more CM5-T12W widescreen HMIs.	
HMI-15W-COV	\$49.00	C-more screen protector, non-glare, 15.6in. Package of 3. For use with C-more CM5-T15W widescreen HMIs.	
HMI-22W-COV	\$73.00	nore screen protector, non-glare, 21.5in. Package of 3. For use with C-more CM5-T22W widescreen HMIs.	
EA-SD-CARD	\$130.00	more industrial memory card, 2GB SD. For use with all products with SD memory card slot.	
MSD-SLC16G	\$100.00	.ICK industrial memory card, 16GB microSD. For use with all products with microSD memory card slot.	
USB-FLASH	\$25.50	SanDisk USB Flash drive, 32GB.	
EA-COMCON-3	\$55.00	C-more DSUB port adapter, 15-pin male to 6-pole RS-422/485 terminal block, right angle cable entry. For use with C-more Micro EA1 series 4in and 6in HMIs, C-more Micro EA3 series 3in, 4in, and 6in HMIs, C-more EA9 6in and 7in HMIs and C-more CM5 series 4in HMI.	
EA-COMCON-3A	\$30.50	C-more Micro DSUB port adapter, 15-pin male to 6-pole RS-422/485 terminal block, straight cable entry. For use with C-more Micro EA1 3in with EA1-MG-SP1, EA3 8in and 10in HMIs, C-more EA9 8in, 10in, 12in and 15in and CM5 7in, 10in, 12in, 15in and 22in HMIs.	

Accessory Locations



SD Cards

EA-SD-CARD



\$130.00

MSD-SLC16G



SD memory cards for non-volatile storage, 2GB or 16GB industrial grade. High operating temperature make <u>EA-SD-CARD</u> and <u>MSD-SLC16G</u> suitable for data logging in industrial applications. These cards are recommended for **C-more** CM5 series.

EA-SD-CARD and MSD-SLC16G utilize SLC technology so they are the fastest and most reliable option for writing and storing data. If logged data is saved to external memory, AutomationDirect recommends using EA-SD-CARD. and MSD-SLC16G. SLC Flash has the longest lifespan of flash types and can operate in a broader temperature range than other types.

<u>EA-SD-CARD</u> and <u>MSD-SLC16G</u> with SLC Flash memory is recommended for industrial workloads that require heavy read / write cycles.

SD Card Specifications					
Part Number	EA-SD-CARD	MSD-SLC16G			
Operating Temperature	0 to 70°C (32 to 158°F)	-40 to 85°C (-40 to 185°F)			
Humidity	20 to 85% (non-condensing)	0 to 95% (non-condensing)			
Capacity	2GB	16GB			
Flash Type	SLC	3D NAND Flash (SLC Mode)			
Speed Modes	High-Speed Normal-Speed	UHS-I			
Interface	SD Memory Card Specification Ver. 3.0	SD Memory Card Specification Ver. 5.1			
Speed Class	Class 6	Class 10			

USB Flash Drive



\$25.50

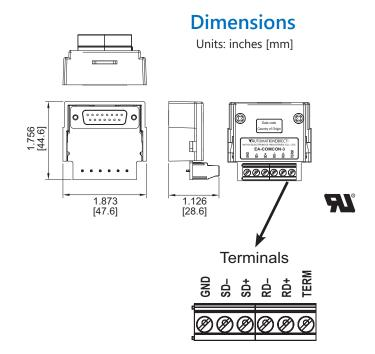
<u>USB-FLASH</u> sold by AutomationDirect has been tested with **C-more** HMIs and is Hi-Speed USB 2.0 certified. The <u>MSD-SLC16G</u> is the best option for logging data, but the <u>USB-FLASH</u> is a high-quality flash drive perfect for transferring log files, capturing screens, backing up and restoring projects and storing images for the Image Viewer object.

D-SUB 15-pin to Terminal Block Adapter - Right Angle

The <u>EA-COMCON-3</u> adapter plugs into the 15-pin serial port on the rear of a panel to allow wire terminal connections for an RS-422/RS-485 communication cable. For use with *C-more* Micro EA1 series 4in and 6in HMIs, *C-more* Micro EA3 series 3in, 4in, and 6in HMIs, *C-more* EA9 series 6in and 7in HMIs, *C-more* CM5 series 4in HMI.

Part No. EA-COMCON-3





D-SUB 15-pin to Terminal Block Adapter - Straight Through

The <u>EA-COMCON-3A</u> adapter plugs into the 15-pin serial port on the rear of a panel to allow wire terminal connections for an RS-422/RS-485 communication cable. For use with *C-more* Micro EA1 series 3in with EA1-MG-SP1, *C-more* Micro EA3 series 8in and 10in HMIs, *C-more* EA9 series 8in, 10in, 12in and 15in HMIs, *C-more* CM5 series Headless, 7in, 10in, 12in, 15in, and 22in HMIs. The <u>EA-COMCON-3A</u> is not UL recognized or listed.

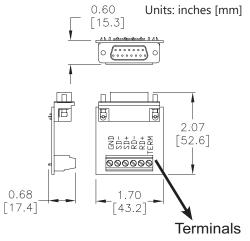
Part No. EA-COMCON-3A

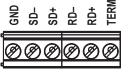


\$30.50

EA-COMCON-3(A)) Wiring Specs
Wire Size	Screw Torque
14-24 AWG	4.4 lb-in [0.5 Nm]

Dimensions





Non-glare Screen Covers (in packages of 3)

The non-glare screen covers are protective overlays used to protect the touch screen while helping to reduce the glare from external light sources.

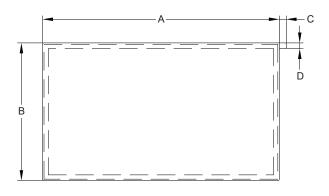
Part Numbers: HMI-4W-COV, HMI-7W-COV, HMI-10W-COV, HMI-12W-COV, HMI-15W-COV, HMI-22W-COV



HMI-4W-COV	\$44.50
HMI-7W-COV	\$51.00
HMI-10W-COV	\$59.00
HMI-12W-COV	\$43.00
HMI-15W-COV	\$49.00
HMI-22W-COV	\$73.00

Dimensions

Units: inches [mm]



Non-glare Screen Covers Dimensions (inches [mm])					
Part Number	А	В	С	D	
HMI-4W-COV	4.15 [105.5	2.52 [64.0]			
HMI-7W-COV	6.40 [162.6]	4.00 [101.5]	0.20 [5.0]	0.16 [4.0]	
HMI-10W-COV	9.23 [234.5]	5.38 [136.7]			
HMI-12W-COV	10.70 [271.9]	6.85 [173.9]			
HMI-15W-COV	14.13 [358.9]	8.19 [208.2]			
HMI-22W-COV	19.33 [491.0]	11.13 [282.6]			

Installation









NOTE: The Protective Cover ships with a thin protective sheet on the face of the cover that needs to be carefully removed. If your panel is not clear, the protective sheet may not have been removed.

C-more Replacement Parts

These replacement parts can be used to replace damaged, worn or lost *C-more* components.

Replacement parts at a glance:

Part Number	Price		Description
HMI-BRK-1	\$23.00		C-more panel mounting brackets, replacement. Package of 2. For use with C-more CM5-T4W 4in HMI.
HMI-BRK-2	\$35.00	TINT TIN	C-more panel mounting brackets, replacement. Package of 8. For use with C-more CM5 series 7in, 10in, 12in, 15in and 22in HMIs.
HMI-LOGO-LBL	\$31.00		C-more blank label insert, replacement. Package of 10. For use with C-more CM5 series HMI front bezel.
<u>НМІ-3ТВ</u>	\$12.50	a sa	C-more pluggable terminal block, replacement, 3-pole. Package of 2. For use with 3-wire RS-485 communications port on C-more CM5 series HMIs.
<u>C0-4TB</u>	\$10.00	TETT TETT	CLICK terminal blocks, replacement, 4-pole. Package of 2. For use with CLICK PLCs and C-more CM5 series HMIs.
HMI-4W-GSK	\$11.50		C-more panel mounting gasket, replacement. For use with C-more CM5-T4W 4in HMI.
HMI-7W-GSK	\$27.00		C-more panel mounting gasket, replacement. For use with C-more CM5-T7W 7in HMI.
HMI-10W-GSK HMI-12W-GSK	\$28.00 \$29.00		C-more panel mounting gasket, replacement. For use with C-more CM5-T10W 10in HMI. C-more panel mounting gasket, replacement. For use with C-more CM5-T12W 12in HMI.
HMI-15W-GSK	\$30.00		C-more panel mounting gasket, replacement. For use with C-more CM5-T15W 15in HMI.
HMI-22W-GSK	\$36.00		C-more panel mounting gasket, replacement. For use with C-more CM5-T22W 22in HMI.

C-more Programming Software

CM5-PGMSW - FREE Download!

C-more Programming Software can be downloaded at no charge or a USB version may be purchased by ordering <u>CM5-PGMSW</u>. The software requires a USB port or Ethernet connection* on your PC to connect to the **C-more** panel. Software Help Files are included in the download. This software programs all the **C-more** panels.

CM5-PGMSW USB Flash Drive



\$12.50

Software Features

- Over 50 objects including 16 pen trends, switches, PID trend faceplate, PID bar graph
- Event Manager allows for logging and notifications
- Language support for objects in German, French, Italian, Spanish, Chinese and Japanese Characters
- Project simulator
- Bitmap animation
- · E-mail messaging
- · Built-in FTP server / Web server
- · Popup windows
- · Data logging to USB/SD flash drive
- USB 2.0 Type B port for programming
- Historical alarms with time and date stamp along with alarm frequency reporting
- Supports simultaneous communication to multiple brands of PLC/PACs
- Mouse and keyboard support within the project
- · Remote HMI feature with smart phone / tablet / PC
- · 2 year warranty

Computer System Requirements

CM5-PGMSW will run on PCs that meet the following requirements:

- Windows OS: 8: 32 & 64 bit, 8.1: 32 & 64 bit, 10, 11
- 2GB of available memory
- 1GB hard drive space
- Available Ethernet or USB port