WEG CFW300 AC Drives – Accessories

CFW300-CRS232



CFW300-CRS485



CFW300-CUSB



CFW300-IOADR



CFW300-IOAENC



CFW300-IOAR



CFW300-IODR



CFW300-KFA-S1-S2



CFW300-KFB-S2



CFW300-KHMIR



CFW300-FAN-A



CFW300-FAN-B



	HXX
	NE //

WEG CFW300 AC Drives Accessories				
Model #	Price	Description		
CFW300-CRS232 1)	\$41.50	RS-232 serial communication module (Modbus-RTU)		
CFW300-CRS485 1)	\$41.50	1.50 RS-485 serial communication module (Modbus-RTU)		
CFW300-CUSB 1)	\$44.00	USB communication module + 2m cable	´	
<u>CFW300-IOADR</u> ²⁾	\$105.00	WEG Electric CFW300 series temperature combo module with infrared remote control, thermistor, 1-channel input, 3-point output, 250 VAC, (3) Form A (SPST) relays. For use with WEG CFW300 series AC drives.		
CFW300-IOAENC 2)	\$73.00	WEG Electric CFW300 series encoder analog combo module, 400 kHz maximum switching frequency, 1-channel quadrature encoder input, Analog Input: 1-channel, Analog Output: 2-channel. For use with WEG CFW300 series AC drives.	all	
<u>CFW300-IOAR</u> ²⁾	\$72.00	WEG Electric CFW300 series relay analog combo module, Analog Input: 1-channel, current/voltage, Analog Output: 1-channel, current/voltage, Discrete Output: 3-point, relay, (3) Form A (SPST) relays. For use with WEG CFW300 series AC drives.		
<u>CFW300-IODR</u> ²⁾	\$55.00	WEG Electric CFW300 series discrete combo module, Input: 4-point, 24 VDC, sinking/sourcing, Output: 3-point, 250 VAC, relay, (3) Form A (SPST) relays, 5A/point. For use with WEG CFW300 series AC drives.		
CFW300-KFA-S1-S2	\$46.00	WEG Electric EMI input filter, 1-phase, 7.3A, 35mm DIN rail mount, EMI/RFI filtering. For use with WEG CFW300Axxx 1-phase AC drives.	300A	
CFW300-KFB-S2	\$53.00	WEG Electric EMI input filter, 1-phase, 10A, 35mm DIN rail mount, EMI/RFI filtering. For use with WEG CFW300Bxxx 1-phase AC drives.	300B	
CFW300-KHMIR 1)	\$130.00	WEG Electric CFW300 series remote serial HMI, for use with WEG CFW300 series AC drives. (1) CFW300-CRS485 communication module, (1) 9.8ft/3m USB A to miniB-USB cable and installation hardware for optional panel mounting included.	all	
MMF-UDRIVES	\$112.00	WEG Electric CFW320 series flash memory module, for use with WEG CFW100, CFW300 and CFW320 series AC drives. (1) 3.2ft/1m miniB-USB cable included. (Requires three AAA batteries; not included.)		
CFW300-FAN-A	\$35.50	Spare/Replacement main cooling fan for CFW300 frame size A drives	300A	
CFW300-FAN-B	\$35.50	Spare/Replacement main cooling fan for CFW300 frame size B drives	300B	
1) Only one communication	or HMI mo	dule per drive: mounted in upper slot	,	

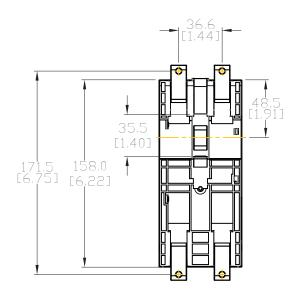
²⁾ Only one I/O expansion module per drive; mounted in lower slot

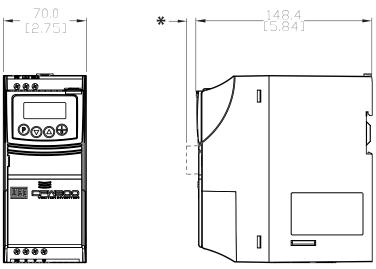
WEG CFW300 AC Drives – Dimensions

(mm [in])

See our website (www.AutomationDirect.com) for complete engineering drawings.

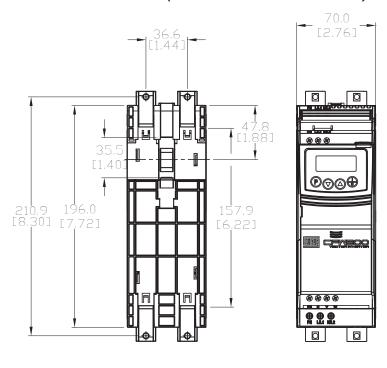
CFW300 Drive Frame Size A (without RFI Filter)

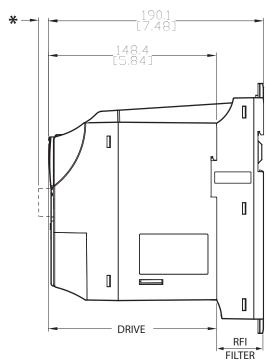




* Optional comm/HMI modules add to depth dimension as follows: CFW300-KHMIR, -RS232, or -RS485 adds: 21.2 [0.84] CFW300-CUSB adds: 14.6 [0.58]

CFW300 Drive Frame Size A (with RFI Filter CFW300-KFA-S1-S2)





* Optional comm/HMI modules add to depth dimension as follows: CFW300-KHMIR, -RS232, or -RS485 adds: 21.2 [0.84] CFW300-CUSB adds: 14.6 [0.58]

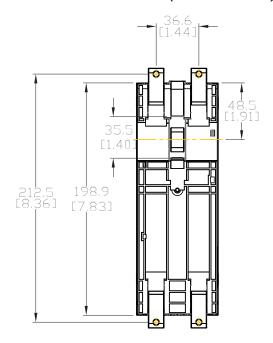
www.automationdirect.com WEG AC Drives tCFW-11

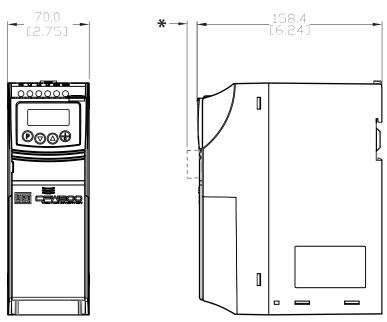
WEG CFW300 AC Drives – Dimensions

(mm [in])

See our website (www.AutomationDirect.com) for complete engineering drawings.

CFW300 Drive Frame Size B (without RFI Filter)

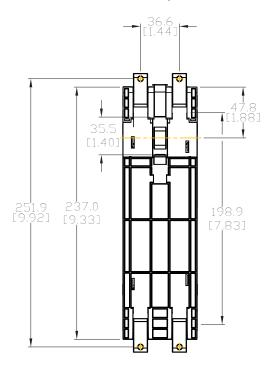




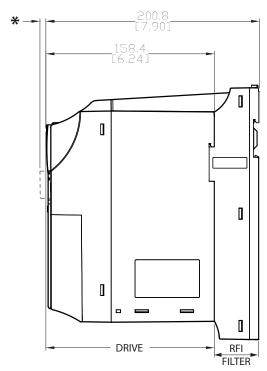
* Optional comm/HMI modules add to depth dimension as follows: CFW300-KHMIR, -RS232, or -RS485 adds: 21.2 [0.84]

CFW300-CUSB adds: 14.6 [0.58]

CFW300 Drive Frame Size B (with RFI Filter CFW300-KFB-S2)







* Optional comm/HMI modules add to depth dimension as follows: CFW300-KHMIR, -RS232, or -RS485 adds: 21.2 [0.84] CFW300-CUSB adds: 14.6 [0.58]

www.automationdirect.com WEG AC Drives tCFW-12