CAPTRON Capacitive Switches

Overview

SENSORswitches are capacitive pushbuttons that are activated without pressure, using a hand or other parts of the body. The buttons have a determinate sensing distance, which may be altered by varying the approach speed and/or damping factor. A quickly approaching finger will achieve a higher sensing distance than a slowly approaching finger. A hand, with its larger damping surface, will achieve a greater sensing distance than a finger at the same speed. The sensitivity of the buttons is specified by the electronic circuit and cannot be changed. All sensors are checked for consistent sensitivity values, which have been determined by long-standing experience.



Switch Type

Statio

- The output signal is continuously on as long as the sensor area is activated.

Dynamic

- The output signal length is limited to x milliseconds when the sensor area is activated.

Toggle

- The output signal turns on when the sensor area is activated and stays on until the sensor area is activated again.

LED Control

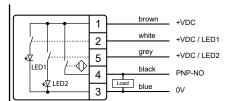
Semi-Automatic

Semi-Automatic (4-Pin) LED1 can be controlled separately. Ideal for when the system designer would like to display a flashing signal to prompt the user to activate and or touch the switch.

1 brown +VDC white +VDC / LED1 V LED1 4 black PNP-NO LCD2 3 blue 0V

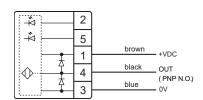
Manual

Manual (5-Pin) LED1 and LED2 can be controlled separately. Ideal for use when the user would like to show optical feedback acting like a signal indicator (e.g. CDL series or CML series indicator lights).



Automatic

Automatic (3-Pin) LED1 turns off and the LED2 lights up when the operating surface is touched. Ideal choice for all Human-Machine Interface (HMI) applications that require an intuitive and clearly visible status display.





CAPTRON CANEO Series41 Standard **Display Capacitive Switches**









CD41KCRBK-P20-0254

*Series41 Standard Display Capacitive Switches										
Part Number	Price	LED Color (Idle/Active)	Switch Type	LED Control	Legend	Symbol Illuminated	Connection (M12)	Agency Approvals	Weight (lbs)	Drawing Link
CD41KCRBK-P20-0254	\$171.00	green/red	Dynamic	Automatic	-		3-pole			PDF
CD41KCRBK-P20-0597	\$171.00	green/red	Dynamic	Semi-automatic	-	NA	4-pole	CE, CSA	0.25	PDF
CD41KCRBK-P20-0598	\$171.00	green/red	Dynamic	Manual	-		5-pole			PDF

^{*}Purchase cable separately.

Series41 Standard Display Capacitive Switches Specifications								
Supply Voltage	Output	Output Pulse	Load Current	Current Consumption	Operating Temperature	Storage Temperature	IP Rating	Material
24VDC [19.2 to 28.8 V]	PNP - N.O.	Approx. 300ms	Max 200mA	Max 90mA @24V	-25 to 50°C [-13 to 122°F]	-25 to 50°C [-13 to 122°F]	IP69K	Housing: Polycarbonate [PC] Switch surface: Polycarbonate [PC]

Wiring Diagrams

Plug M12, 3-pin

Plug M12, 4-pin

Plug M12, 5-pin

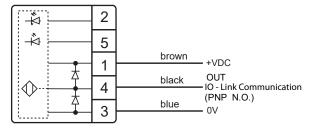




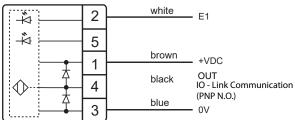


IO-Link Specifications				
IO-Link	v1.1			
Port Speed	COM2			
SIO Supported	Yes			
ISDU Supported	Yes			
Data Storage	Yes			
Block Parameter	No			

3-pin



4-pin



5-pin

