## **CAPTRON** Capacitive Switches

#### **Overview**

SENSORswitches are capacitive pushbuttons that are activated without pressure, using a hand or other parts of the body. The buttons have a determinate sensing distance, which may be altered by varying the approach speed and/or damping factor. A quickly approaching finger will achieve a higher sensing distance than a slowly approaching finger. A hand, with its larger damping surface, will achieve a greater sensing distance than a finger at the same speed. The sensitivity of the buttons is specified by the electronic circuit and cannot be changed. All sensors are checked for consistent sensitivity values, which have been determined by long-standing experience.



### Switch Type

#### Statio

- The output signal is continuously on as long as the sensor area is activated.

#### **Dynamic**

- The output signal length is limited to x milliseconds when the sensor area is activated.

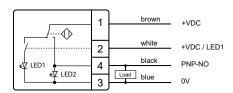
#### Toggle

- The output signal turns on when the sensor area is activated and stays on until the sensor area is activated again.

#### **LED Control**

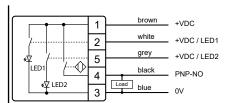
#### Semi-Automatic

Semi-Automatic (4-Pin) LED1 can be controlled separately. Ideal for when the system designer would like to display a flashing signal to prompt the user to activate and or touch the switch.



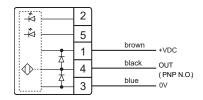
#### Manual

Manual (5-Pin) LED1 and LED2 can be controlled separately. Ideal for use when the user would like to show optical feedback acting like a signal indicator (e.g. CDL series or CML series indicator lights).



#### **Automatic**

Automatic (3-Pin) LED1 turns off and the LED2 lights up when the operating surface is touched. Ideal choice for all Human-Machine Interface (HMI) applications that require an intuitive and clearly visible status display.





# **CAPTRON** CANEO Series 10 Stainless Steel Capacitive Switches







**IO**-Link

CS10SMTDT-C12-044C

CS10SMTDT-C20-0453

CS10SMTDT-B14-045E

*22mm Series10 Stainless Steel Capacitive Switches									
Part Number	Price	LED Color (Idle/Active)	Switch Type	LED Control	Legend	Symbol Illuminated	Connection (M12)/	Output Pulse	Drawing Link
CS10SMTDT-C10-0448	\$73.00	green/red	Dynamic	Semi-automatic	START	No	4-pole	Approx. 300ms	PDF
CS10SMTDT-C10-0449	\$73.00		Static					Continuous when actuated	<u>PDF</u>
CS10SMTDT-C11-054F	\$73.00	red/green	Dynamic		STOP			Approx. 300ms	PDF
CS10SMTDT-C11-0550	\$73.00		Static					Continuous when actuated	<u>PDF</u>
CS10SMTDT-C12-044C	\$73.00	green/red	Dynamic		ON/OFF			Approx. 300ms	PDF
<u>CS10SMTDT-C12-044D</u>	\$73.00		Static					Continuous when actuated	<u>PDF</u>
CS10SMTDT-C12-044E	\$73.00		Toggle					Toggle	PDF
CS10SMTDT-C16-044F	\$73.00		Static		Power Symbol			Continuous when actuated	PDF
CS10SMTDT-C16-0551	\$73.00	red/green	Static		i owei oyiiiboi				PDF
CS10SMTDT-C17-0451	\$73.00	green/red	Dynamic		START			Approx. 300ms	PDF
CS10SMTDT-C17-0452	\$73.00		Static					Continuous when actuated	<u>PDF</u>
CS10SMTDT-C20-0453	\$73.00		Dynamic					Approx. 300ms	PDF
CS10SMTDT-C20-0454	\$73.00			Manual	_		5-pole		<u>PDF</u>
CS10SMTDT-C20-0455	\$73.00		Static	Semi-automatic	-		4-pole	Continuous when actuated	PDF
CS10SMTDT-C20-0456	\$73.00			Manual			5-pole		PDF
CS10SMTDT-B10-0457	\$73.00		Dynamic	. Semi-automatic	START	Yes	4-pole	Approx. 300ms	PDF
CS10SMTDT-B10-0458	\$73.00		Static					Continuous when actuated	PDF
CS10SMTDT-B11-045B	\$73.00	red/green -	Dynamic		STOP			Approx. 300ms	PDF
CS10SMTDT-B11-045C	\$73.00		green/red Static					Continuous when actuated	PDF
CS10SMTDT-B14-045E	\$73.00				Power Symbol				PDF
CS10SMTDT-B14-0460	\$73.00	red/green							PDF

<sup>\*</sup>Purchase cable separately.

# **CAPTRON** CANEO Series 10 Stainless **Steel Capacitive Switches**

22mm Series10 Stainless Steel Capacitive Switches Specification				
Supply Voltage	24VDC [8.4 to 32V]			
Output	PNP-N.O.			
Load Current	Max 200mA			
Current Consumption	Max 40mA @24V			
Operating Temperature	-30 to 65°C [-22 to 149°F]			
Storage Temperature	-30 to 65°C [-22 to 149°F]			
IP Rating	IP69K			
Material	Housing: Stainless Steel (V4A) Switch surface: Polycarbonate (PC)			
Weight (lbs)	0.1			
Agency Approvals	CE, CSA			



IO-Link Specifications				
IO-Link	v1.1			
Port Speed	COM2			
SIO Supported	Yes			
ISDU Supported	Yes			
Data Storage	Yes			
Block Parameter	No			

## **Wiring Diagrams**

Plug M12, 4-pin



Plug M12, 5-pin



