ASO Safety Solutions ELMON Safety Relay Mat and Edge



ELMON safety relays are used to evaluate safety contact mats, safety contact edges and safety bumpers sensors at crush and shear locations. An ASO sensor can be connected to the switching device. An integrated terminating resistor in the sensor enables steady-state current monitoring.

Features

- Single channel operation
- Two safety output contacts and 1 auxiliary output contact
- Allows evaluation of a sensor in two and four-wire systems
- Manual or Auto reset via dip switch setting
- Easy diagnostic status via 3 LEDs
- DIN rail mounting

Safety Data per EN 13849-1				
Category	3			
Performance level	Ple			
MTTF _d	195			
DC _{avg}	99%			
Safety Data	per IEC/EN 62061, IEC/EN 61508			
Sil CL	SIL CL 3			
Sil	SIL3			
HFT	1 [Single channel]			
DC _{avg}	99%			
SFF	99%			
PFH _d (t-20a)	6.51E ⁻⁰⁹			



ELMON Safety Relay						
Part Number	Price	Туре	Voltage	Outputs	Connection	
<u>1114-0210</u>	\$186.00	Single channel	120V AC/ 24V AC/DC	2 NO safety contacts; 1 NO monitoring contact	Fixed screw terminals	

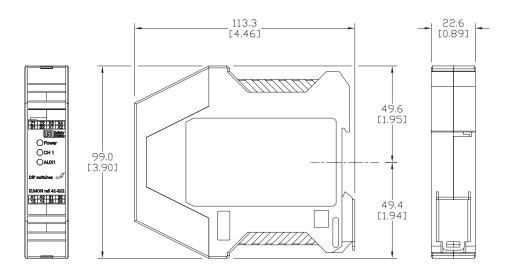
ELMON Safety Relay Specifications				
General Specifications				
Temperature	Single mounting: -20° to +55°C [-4° to +131°F]; Mounted in a row: Max. +35°C [+95°F] (NOTE: Single mounting requires 1 inch [25.4 mm] of free space on each side of the relay.)			
Altitude	< 2,000 meters			
Vibration Resistance	Tested to IEC 60068-2-6			
Degree Of Protection	IP20			
Housing	Polyamide PA 6.6			
Weight	210g [7.4 oz]			
Agency Approvals and Standard	cULus file E329422, CE, TUV			
Terminal Designation per EN 50 005	Single or fine stranded cable 0.75 to 1.5 mm ²			
Wire Fixing	M3.5 terminals			
Input Specifications				
Nominal Voltage	24V AC/DC or 120VAC			
Voltage Range	90-110%			
Maximum Consumption	1.5 W [24VDC]; 1.2 VA [24VAC]; 3.5 VA [120VAC / 60Hz]; 3.8 VA [120VAC / 50Hz]			
Nominal Frequency	50Hz-60Hz			
Control Voltage	5V DC			
Control Current	63mA			
Short Circuit Protection	Yes			
Over Voltage Protection	Yes			
Output Specifications				
Electrical Contact Life	1,000,000 cycles			
Mechanical Life	10 x 10 ⁶			
Contact Type	2 NO safety contacts and 1 NO monitoring contact(s)			
Operate Delay	≤ 550ms [Power on: >850ms]			
Release Delay	11ms			
Nominal Output Voltage	230VAC			
Thermal Current (I _{th})	1A			
Short Circuit Strength	1A middle time-lag fuse (glass tube 5x20)			
Switching Capacity	AC-15 (230V AC, 1A, 800,000 operations); DC-13 (24V DC, 1A, 950,000 operations)			
Switching Frequency	Max. 6600 cycles/hour			

www.automationdirect.com

ASO Safety Solutions ELMON Safety Relay Mat and Edge

Dimensions

mm [in]



ASO Safety Solutions ELMON Safety Relay Mat and Edge

Application Examples

Note: Safety-oriented monitoring of a safety contact edge with start release via release pushbutton and separate continuation of the control circuits (category 3 compliant application according to EN ISO 13849-1).

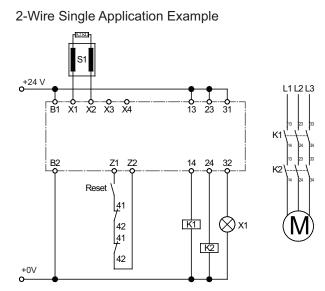
In order to check the functionality of the load breaking K1 and K2 relays the break contacts of these contactors are integrated into the start circuit (Z1 Z2).

The signaling relay output is used to visualize the switching state of the safety contact strip.

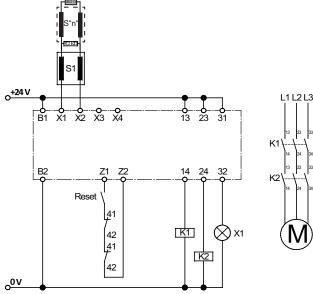
Circuit diagram in voltage-free state. Sensor not operated.

1 Sensor (edge, mat, or bumper)

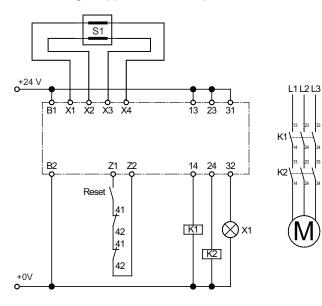
2 Release key



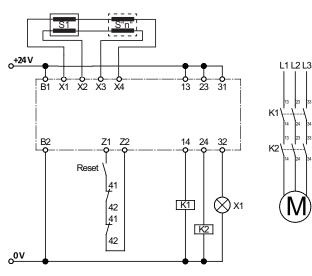
2-Wire Multiple Application Example



4-Wire Single Application Example







www.automationdirect.com

Safety Products



Warning: Safety products sold by AutomationDirect are Safety components only. The purchaser/installer is solely responsible for the application of these components and ensuring all necessary steps have been taken to assure each application and use meets all performance and applicable safety requirements and/or local, national and/or international safety codes as required by the application. AutomationDirect cannot certify that our products, used solely or in conjunction with other AutomationDirect or other vendors' products, will assure safety for any application. Any person using or applying any products sold by AutomationDirect is responsible for learning the safety requirements for their individual application and applying them, and therefore assumes all risks, and accepts full and complete responsibility, for the selection and suitability of the product for their respective application.

AutomationDirect does not provide design or consulting services, and cannot advise whether any specific application or use of our products would ensure compliance with the safety requirements for any application.